

# Florida A & M University 2020-2021 Fact Book

# Degrees Awarded



# Florida A&M University

#### **Degree Offerings**

Associate of Arts Bachelor of Science/Arts Specialist Master of Science Professional Doctoral Research Doctoral

#### **Schools and Colleges**

School of Allied Health Sciences School of Architecture and Engineering Technology College of Science and Technology College of Social Sciences, Arts and Humanities School of Business and Industry College of Education College of Agriculture and Food Sciences School of the Environment FAMU/FSU College of Engineering School of Journalism and Graphic Communication College of Law School of Nursing College of Pharmacy and Pharmaceutical Sciences



# Degrees Awarded (2009-10 through 2019-20)

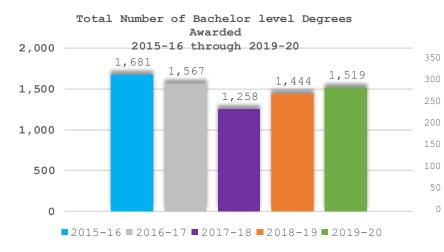
Degree	2009-10	2010-11	2011-12	2012-13	2013-14	2014-15	2015-16	2016-17	2017-18	2018-19	2019-20
Bachelor	1,249	1,304	1,470	1,489	1,582	1,511	1,681	1,567	1,258	1,444	1,519
Master	341	294	270	274	277	231	272	252	303	311	285
Research Doctoral	16	22	23	23	23	21	20	22	25	20	26
Doc of Physical Therapy	14	13	21	23	28	30	36	27	19	25	24
First Professional	285	299	287	355	284	302	270	278	296	274	281
Specialist	7	4	6	3	3	1	N/A	N/A	N⁄A	N/A	N/A
Total	1,912	1,936	2,077	2,167	2,197	2,096	2,279	2,146	1,901	2,074	2,135



#### 2,400 2,300 -2,279 2,200 -2,146 2,135 2015-16 2,100 -2,074 ■2016-17 2017-18 2018-19 2,000 -■ 2019-20 1,901 1,900 -1,800 1,700

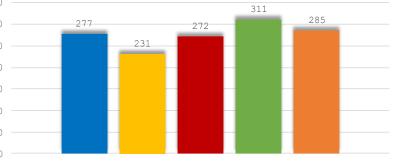
### Degrees Awarded (2015-16 through 2019-20)



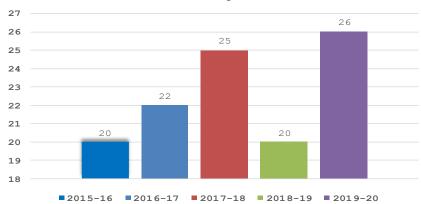


#### **Degrees Awarded by Degree Type (2015-16 through 2019-20)**

Total Number of Master level Degrees Awarded 2015-16 through 2019-20

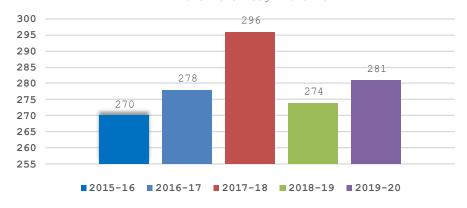


■2013-14 ■2014-15 ■2015-16 ■2018-19 ■2019-20



#### Total Number of Doctoral level Degrees Awarded 2015-16 through 2019-20

Total Number of Professional level Degrees Awarded 2015-16 through 2019-20





#### **Degrees Awarded by Schools and Colleges (2019-20)**

School	Ba	chelo	r	м	aster		Researe	ch Doo	toral		f Phys nerapy		First P	ofessi	onal		Total	
	Female	Male	Total	Female	Male	Total	Female	Male	Total	Female	Male	Total	Female	Male	Total	Female	Male	Total
College of Agriculture and Food Sciences	27	17	44	3	4	7	0	0	0	0	0	0	0	0	0	30	21	51
College of Education	22	12	34	26	21	47	5	4	9	0	0	0	0	0	0	53	37	90
College of Engineering	9	17	26	4	6			4	7	0	Ŭ	Ũ	÷	0	Ŭ			43
College of Law	0	0	0	0	0	0	0	0	0	0	0	0	106	65	171	106	65	171
College of Pharmacy and Pharmaceutical Sciences	0	0	0	15	2	17	6	2	8	0	0	0	71	39	110	92	43	135
College of Science and Technology	89	55	144	7	6	13	0	0	0	0	0	0	0	0	0	96	61	157
College of Social Sciences, Arts and Humanities	400	194	594	56	22	78	0	0	0	0	0	0	0	0	0	456	216	672
School of Allied Health Sciences	225	48	273	19	8	27	0	0	0	15	9	24	0	0	0	259	65	324
School of Architecture and Engineering	20	31	51	5	6	11	0	0	0	0	0	0	0	0	0	25	37	62
School of Business and Industry	94	72	166	40	25	65	0	0	0	0	0	0	0	0	0	134	97	231
School of Journalism and Graphic Communication	58	35	93	0	0	0	0	0	0	0	0	0	0	0	0		35	93
School of Nursing	74	8	82	9	1	10	0	0	0	0	0	0	0	0	0	83	9	92
School of the Environment	5	7	12	0	v	0	•	2	2	0	Ŭ	Ŭ		Ŭ	Ŭ	÷	-	
Total	1,023	496	1,519	184	101	285	14	12	26	15	9	24	177	104	281	1,413	722	2,135



#### **Degrees Awarded by Schools and Colleges (2018-19)**

School	Ba	achelo	r	Μ	aster		Researe	ch Doo	ctoral	Doc o Th	f Phys ierapy		First P	rofessi	onal		Total	
	Female	Male	Total	Female	Male	Total	Female	Male	Total	Female	Male	Total	Female	Male	Total	Female	Male	Total
College of Agriculture and Food Sciences	35	11	46	3	3	6	0	0	0	0	0	0	0	0	0	38	14	52
College of Education	17	10	27	13	18	31	3	2	5	0	0	0	0	0	0	33	30	63
College of Engineering	9	18	27	3	11	14	2	3	5	0	0	0	0	0	0	14	32	46
College of Law	0	0	0	0	0	0	0	0	0	0	0	0	83	47	130	83	47	130
College of Pharmacy and Pharmaceutical Sciences	0	0	0	26	7	33	4	3	7	0	0	0	102	42	144	132	52	184
College of Science and Technology	80	66	146	10	9	19	1	1	2	0	0	0	0	0	0	91	76	167
College of Social Sciences, Arts and Humanities	412	181	593	54	15	69	0	0	0	0	0	0	0	0	0	466	196	662
School of Allied Health Sciences	160	54	214	27	10	37	0	0	0	14	11	25	0	0	0	201	75	276
School of Architecture and Engineering	16	41	57	7	15	22	0	0	0	0	0	0	0	0	0	23	56	79
School of Business and Industry	59	50	109	46	28	74	0	0	0	0	0	0	0	0	0	105	78	183
School of Journalism and Graphic Communication	91	27	118	0	0	0	0	0	0	0	0	0	0	0	0	91	27	118
School of Nursing	88	8	96	5	0	5	0	0	0	0	0	0	0	0	0	93	8	101
School of the Environment	5	6	11	0	1	1	1	0	1	0	0	0	0	0	0	6	7	13
Total	972	472	1,444	194	117	311	11	9	20	14	11	25	185	89	274	1,376	691	2,074



#### **Degrees Awarded by Schools and Colleges (2016-17)**

School	В	achelor		N	laster		Resear	ch Doo	toral		of Phys herapy		First F	Profess	sional		Total	
	Female	Male	Total	Female	Male	Total	Female	Male	Total	Female	Male	Total	Female	Male	Total	Female	Male	Total
College of Agriculture and Food Sciences	14	16	30	2	3	5	0	0	0	0	0	0	0	0	0	16	19	35
College of Education	16	15	31	11	8	19	2	0	2	0	0	0	0	0	0	29	23	52
College of Engineering	7	26	33	2	7	9	3	1	4	0	0	0	0	0	0	12	34	46
College of Law	0	0	0	0	0	0	0	0	0	0	0	0	63	43	106	63	43	106
College of Pharmacy and Pharmaceutical Sciences	0	0	0	37	9	46	8	6	14	0	0	0	120	52	172	165	67	232
College of Science and Technology	88	46	134	5	1	6	0	0	0	0	0	0	0	0	0	93	47	140
College of Social Sciences, Arts and Humanities	479	275	754	51	21	72	0	0	0	0	0	0	0	0	0	530	296	826
School of Allied Health Sciences	208	46	254	28	1	29	0	0	0	14	13	27	0	0	0	250	60	310
School of Architecture and Engineering	9	26	35	4	6	10	0	0	0	0	0	0	0	0	0	13	32	45
School of Business and Industry	89	72	161	31	18	49	0	0	0	0	0	0	0	0	0	120	90	210
School of Journalism and Graphic Communication	43	8	51	0	0	0	0	0	0	0	0	0	0	0	0	43	8	51
School of Nursing	66	6	72	4	0	4	0	0	0	0	0	0	0	0	0	70	6	76
School of the Environment	4	3	7	2	1	3	1	1	2	0	0	0	0	0	0	7	5	12
Total	1,023	539	1,562	177	75	252	14	8	22	14	13	27	183	95	278	1,411	730	2,141



#### **Degrees Awarded by Schools and Colleges (2015-16)**

School		Bachelor			Master		Resea	rch Do	ctoral		of Physi Therapy		First	Profess	sional		Total	
	Female	Male	Total	Female	Male	Total	Female	Male	Total	Female	Male	Total	Female	Male	Total	Female	Male	Total
College of Agriculture and Food Sciences	24	18	42	5	3	8	0	0	0	0	0	0	0	0	0	29	21	50
College of Education	36	15	51	15	4	19	5	0	5	0	0	0	0	0	0	56	19	75
College of Engineering	19	26	45	0	4	4	0	2	2	0	0	0	0	0	0	19	32	51
College of Law	0	0	0	0	0	0	0	0	0	0	0	0	68	47	115	68	47	115
College of Pharmacy and Pharmaceutical Sciences	0	0	0	20	9	29	7	2	9	0	0	0	111	44	155	138	55	193
College of Science and Technology	81	51	132	8	6	14	0	1	1	0	0	0	0	0	0	89	58	147
College of Social Sciences, Arts and Humanities	447	253	700	54	22	76	0	0	0	0	0	0	0	0	0	501	275	776
School of Allied Health Sciences	235	92	327	31	6	37	0	0	0	24	12	36	0	0	0	290	110	400
School of Architecture and Engineering	22	43	65	13	21	34	0	0	0	0	0	0	0	0	0	35	64	99
School of Business and Industry	85	90	175	26	20	46	0	0	0	0	0	0	0	0	0	111	110	221
School of Journalism and Graphic Communication	42	17	59	0	0	0	0	0	0	0	0	0	0	0	0	42	17	59
School of Nursing	73	6	79	3	0	3	0	0	0	0	0	0	0	0	0	76	6	82
School of the Environment	4	2	6	2	0	2	2	1	3	0	0	0	0	0	0	8	3	11
Total	1,068	613	1,681	177	95	272	14	6	20	24	12	36	179	91	270	1,462	817	2,279



#### **Degrees Awarded by Schools and Colleges (2014-15)**

School	Ba	chelor	•	М	aster		Resear	ch Doo	ctoral		f Phys ierapy		First Pr	ofess	ional	Specia	alist	-	Fotal	
	Female	Male	Total	Female	Male	Total	Female	Male	Total	Female	Male	Total	Female	Male	Total	Female	Total	Female	Male	Total
College of Agriculture and Food Sciences	33	20	53	2	2	4	0	0	0	0	0	0	0	0	0	0	0	35	22	57
College of Education	34	10	44	16	4	20	4	1	5	0	0	0	0	0	0	0	0	54	15	69
College of Engineering	6	18	24	0	2	2	0	1	1	0	0	0	0	0	0	0	0	6	21	27
College of Law	0	0	0	0	0	0	0	0	0	0	0	0	86	66	152	0	0	86	66	152
College of Pharmacy and Pharmaceutical Sciences	0	0	0	18	4	22	10	1	11	0	0	0	102	48	150	0	0	130	53	183
College of Science and Technology	66	61	127	7	4	11	2	1	3	0	0	0	0	0	0	0	0	75	66	141
College of Social Sciences, Arts and Humanities	322	212	534	44	20	64	0	0	0	0	0	0	0	0	0	1	1	367	232	599
School of Allied Health Sciences	218	80	298	29	6	35	0	0	0	20	10	30	0	0	0	0	0	267	96	363
School of Architecture and Engineering	15	23	38	7	8	15	0	0	0	0	0	0	0	0	0	0	0	22	31	53
School of Business and Industry	112	101	213	21	26	47	0	0	0	0	0	0	0	0	0	0	0	133	127	260
School of Journalism and Graphic Communication	65	36	101	0	0	0	0	0	0	0	0	0	0	0	0	0	0	65	36	101
School of Nursing	69	6	75	11	0	11	0	0	0	0	0	0	0	0	0	0	0	80	6	86
School of the Environment	1	3	4	0	0	0	1	0	1	0	0	0	0	0	0	0	0	2	3	5
Total	941	570	1,511	155	76	231	17	4	21	20	10	30	188	114	302	1	1	1,322	774	2,096



#### **Degrees Awarded by Schools and Colleges (2013-14)**

School	Ba	chelo	r	м	aster		Resear	ch Doc	toral	Doc o Th	f Phys Ierapy		First Pr	ofess	ional	Sp	ecialis	t		Total	
	Female	Male	Total	Female	Male	Total	Female	Male	Total	Female	Male	Total	Female	Male	Total	Female	Male	Total	Female	Male	Total
College of Agriculture and Food Sciences	21	12	33	12	1	13	0	0	0	0	0	0	0	0	0	0	0	0	33	13	46
College of Education	52	20	72	22	10	32	3	1	4	0	0	0	0	0	0	0	0	0	77	31	108
College of Engineering	10	24	34	3	0	3	0	0	0	0	0	0	0	0	0	0	0	0	13	24	37
College of Law	0	0	0	0	0	0	0	0	0	0	0	0	93	83	176	0	0	0	93	83	176
College of Pharmacy and Pharmaceutical Sciences	0	0	0	13	8	21	7	7	14	0	0	0	74	34	108	0	0	0	94	49	143
College of Science and Technology	94	56	150	8	7	15	0	4	4	0	0	0	0	0	0	0	0	0	102	67	169
College of Social Sciences, Arts and Humanities	353	214	567	47	22	69	0	0	0	0	0	0	0	0	0	1	2	3	401	238	639
School of Allied Health Sciences	179	62	241	22	5	27	0	0	0	15	13	28	0	0	0	0	0	0	216	80	296
School of Architecture and Engineering Technology	26	67	93	4	8	12	0	0	0	0	0	0	0	0	0	0	0	0	30	75	105
School of Business and Industry	92	101	193	44	30	74	0	0	0	0	0	0	0	0	0	0	0	0	136	131	267
School of Journalism and Graphic Communication	80	45	125	1	1	2	0	0	0	0	0	0	0	0	0	0	0	0	81	46	127
School of Nursing	65	8	73	9	0	9	0	0	0	0	0	0	0	0	0	0	0	0	74	8	82
School of the Environment	0	1	1	0	0	0	1	0	1	0	0	0	0	0	0	0	0	0	1	1	2
Total	972	610	1,582	185	92	277	11	12	23	15	13	28	167	117	284	1	2	3	1,351	846	2,197



#### **Degrees Awarded by Schools and Colleges (2012-13)**

Schools / Colleges	В	achelo	or	M	laster		Resear	ch Doo	ctoral	Doc o Tł	f Phys ierapy	ical	First P	ofess	ional	Specia	alist		Total	
	Female	Male	Total	Female	Male	Total	Female	Male	Total	Female	Male	Total	Female	Male	Total	Female	Total	Female	Male	Total
College of Agriculture and Food Sciences	18	10	28	4	1	5	0	0	0	0	0	0	0	0	0	0	0	22	11	33
College of Education	38	11	49	17	8	25	2	5	7	0	0	0	0	0	0	0	0	57	24	81
College of Engineering	4	29	33	3	2	5	1	1	2	0	0	0	0	0	0	0	0	8	32	40
College of Law	0	0	0	0	0	0	0	0	0	0	0	0	119	105	224	0	0	119	105	224
College of Pharmacy and Pharmaceutical Sciences	0	0	0	18	5	23	4	1	5	0	0	0	99	32	131	0	0	121	38	159
College of Science and Technology	79	49	128	10	7	17	0	0	0	0	0	0	0	0	0	0	0	89	56	145
College of Social Sciences, Arts and Humanities	344	197	541	60	26	86	0	0	0	0	0	0	0	0	0	3	3	407	223	630
School of Allied Health Sciences	168	47	215	22	5	27	0	0	0	16	7	23	0	0	0	0	0	206	59	265
School of Architecture and Engineering Technology	23	75	98	7	14	21	0	0	0	0	0	0	0	0	0	0	0	30	89	119
School of Business and Industry	88	107	195	30	16	46	0	0	0	0	0	0	0	0	0	0	0	118	123	241
School of Journalism and Graphic Communication	75	40	115	4	2	6	0	0	0	0	0	0	0	0	0	0	0	79	42	121
School of Nursing	76	9	85	9	1	10	0	0	0	0	0	0	0	0	0	0	0	85	10	95
School of the Environment	0	2	2	2	1	3	7	2	9	0	0	0	0	0	0	0	0	9	5	14
Total	913	576	1,489	186	88	274	14	9	23	16	7	23	218	137	355	3	3	1,350	817	2,167



#### **Degrees Awarded by Schools and Colleges (2011-12)**

	В	acheloi		Ν	laster		Professi	onal Do	octoral	Resear	rch Doc	toral	Sp	ecialis	t		Total	
School/College	Female	Male	Total	Female	Male	Total	Female	Male	Total	Female	Male	Total	Female	Male	Total	Female	Male	Total
School/College	Feilidie	Wale	TOLAI	Feilidie	Wale	TOLAI	Feillale	Wale	TOLAI	Feiliale	Wale	TOLAI	Feiliale	Wale	TOLAI	Feillale	wate	TOLAI
Allied Health	154	42	196	9	2	11	18	3	21	0	0	0	0	0	0	181	47	228
Architecture	12	33	45	7	15	22	0	0	0	0	0	0	0	0	0	19	48	67
Arts & Sciences	408	239	648	88	31	119	0	0	0	0	2	2	5	1	6	501	273	775
Business & Industry	112	92	204	22	16	38	0	0	0	0	0	0	0	0	0	134	108	242
Agri. & Food	25	51	76	4	1	5	0	0	0	0	0	0	0	0	0	29	52	81
Education	37	13	50	19	15	34	0	0	0	6	0	6	0	0	0	62	28	90
Environmental Sciences	0	0	0	1	1	2	0	0	0	3	0	3	0	0	0	4	1	5
FAMU/FSU Engineering	8	23	31	6	7	13	0	0	0	0	1	1	0	0	0	14	31	45
Journalism	87	44	131	2	0	2	0	0	0	0	0	0	0	0	0	89	44	133
Law	0	0	0	0	0	0	82	70	152	0	0	0	0	0	0	82	70	152
Nursing	86	3	89	6	0	6	0	0	0	0	0	0	0	0	0	92	3	95
Pharmacy	0	0	0	14	4	18	87	48	135	6	5	11	0	0	0	107	57	164
Total	929	540	1,470	178	92	270	187	121	308	15	8	23	5	1	6	1,314	762	2,077



### **Degrees Awarded by Schools and Colleges (2010-11)**

	B	achelor		N	<b>Aaster</b>		Professi	onal Do	octoral	Resear	ch Doc	toral	Sp	pecialis	t		Total	
School/College	Female	Male	Total	Female	Male	Total	Female	Male	Total	Female	Male	Total	Female	Male	Total	Female	Male	Total
Allied Health	138	47	185	18	8	26	5	8	13	0	0	0	0	0	0	161	63	224
Architecture	13	34	47	2	11	13	0	0	0	0	0	0	0	0	0	15	45	60
Arts & Sciences	336	216	552	89	43	132	0	0	0	1	0	1	3	1	4	429	260	689
Business & Industry	103	86	189	33	17	50	0	0	0	0	0	0	0	0	0	136	103	239
Agri. & Food	15	42	57	1	4	5	0	0	0	1	1	2	0	0	0	17	47	64
Education	41	17	58	28	14	42	0	0	0	2	1	3	0	0	0	71	32	103
Environmental Sciences	2	0	2	2	1	3	0	0	0	1	1	2	0	0	0	5	2	7
FAMU/FSU Engineering	5	27	32	2	3	5	0	0	0	0	4	4	0	0	0	7	34	41
Journalism	68	43	111	1	0	1	0	0	0	0	0	0	0	0	0	69	43	112
Law	0	0	0	0	0	0	99	61	160	0	0	0	0	0	0	99	61	160
Nursing	67	4	71	3	1	4	0	0	0	0	0	0	0	0	0	70	5	75
Pharmacy	0	0	0	8	5	13	86	53	139	4	6	10	0	0	0	98	64	162
Total	788	516	1,304	187	107	294	190	122	312	9	13	22	3	1	4	1,177	759	1,936



Florida A&M University Fact Book 2020-2021 Page 14

5					88	<u> </u>		
School	Degree	CIP	Program	2015-16	2016-17	2017-18	2018-19	2019-20
College of Social	Bachelor	050201	African-American/Black Studies	3	4	0	3	5
Sciences,		160905	Spanish Language and Literature	0	0	0	0	0
Arts and Humanities		230101	English Language and Literature, General	17	12	8	13	10
			Interdisciplinary Studies	201	318	231	204	164
		389999	Philosophy and Religious Studies, Other	5	10	0	3	5
		420101	Psychology, General	85	94	65	108	105
		430104	Criminal Justice/Safety Studies	128	103	94	116	115
		440701	Social Work	77	67	58	54	67
		451001	Political Science and Government, General	61	51	53	39	45
			Sociology	28	17	27	20	31
		500501	Drama and Dramatics/Theatre Arts, General	12	5	11	16	
			Fine/Studio Arts, General	0		2		3
			Music, General	16	18	12	10	22
		500910	Jazz/Jazz Studies	0	0	0	0	0
		540101	History, General	15	10	5	5	4
	Master	422802	Community Psychology	19	11	18	11	23
		440701	Social Work	9		19		
		450101	Social Sciences, General	48	45	49	39	31
	Specialist	422805	School Psychology	0		0		•
	Total		Total	724	788	652	662	669
College of Science	Bachelor							I
and		110101	Computer and Information Sciences, General	15	21	9	21	28
Technology		110103	Information Technology	22	19	20	25	26
		260101	Biology/Biological Sciences, General	82	85	56	80	79
		270101	Mathematics, General	4	6	2	8	
		400501	Chemistry, General	6	3	7	11	9
		400801	Physics, General	3	0	1	1	2
	Master	110101	Computer and Information Sciences, General	3	1	5	5	
		260101	Biology/Biological Sciences, General	7	2	4	9	
		400501	Chemistry, General	4	2	1	3	
		400801	Physics, General	0	1	1	2	0
	Research Doctoral	400801	Physics, General	1	0	0		
	Total		Total	147	140	106	167	157
School of Journalism	Bachelor	090401	Journalism	64	46	42	54	39
and			Public Relations/Image Management	39		38		
Graphic			Graphic Design	20		21	12	21
Communication	Master		Journalism	0		0		
								. 0



Industry   131205   Secondary Education and Teaching   0   0   0     131205   Early Childhood Education and Teaching   7   3   2     131205   Early Childhood Education and Teaching   7   3   2     131205   Early Childhood Education   0   0   0     131305   English/Language Arts Teacher Education   1   0   4     131311   Mathematics Teacher Education   0   1   3     131312   Jusice Teacher Education   0   0   0   1     131312   Jusice Teacher Education   0   0   1   0   1     131312   Jusice Education Feacher Education   0   0   1   0   1   1   1   1   1   0   1   1   1   1   1   1   1   0   1   1   1   1   1   1   1   1   1   1   1   1   1   1   1   1   1   1	9 2019-20
School of Business and Industry   Aster   131210   Early Childhood Education and Teaching   7   3   2     131303   Business Teacher Education   0   131302   English/Language Arts Teacher Education   0   0   0   0   131312   Music Teacher Education   0   0   1   0   1   131312   Physical Education Teaching and Coaching   0   0   0   1   1   0   1   1   0   1   0   1   1   0   0   1   1   0   1   1   0   0   0   1   1   0   1   1   0   0   0   0   1   1   0   0   0 <t< td=""><td>0 12</td></t<>	0 12
Image: stand	2 3
Industry   131305   English/Language Arts Teacher Education   1   0   4     131311   Mathematics Teacher Education   0   1   3     131312   Music Teacher Education   0   1   3     131312   Music Teacher Education   0   0   0     131312   Music Teacher Education   0   0   0   0     131312   Music Teacher Education   0   0   0   0   0     131312   Musica Teacher Education   0 <td< td=""><td>0 0</td></td<>	0 0
Industry   131311   Mathematics Teacher Education   0   1   3     Industry   131312   Music Teacher Education   4   2   0     Industry   131312   Music Teacher Education   4   2   0     Industrial   Physical Education Teaching and Coaching   0   0   1     Industrial   Physical Education Teaching and Coaching   0   0   1     Industrial   Physical Education/Etness   9   11   15   1     Master   130301   Curriculum and Instruction   4   3   6     131319   Student Counseling and Personnel Services, Other   7   7   6     Industry   130401   Educational Leadership and Administration, General   2   0   0     Industry   130401   Educational Leadership and Administration, General   5   2   6     Total   Total   Total   Total   6   4   7   5     School of Business and Industry   Bachelor   4   520201   <	0 0
Industry   Image: Second Sciences   Image: Sci	0 0
Image: second	0 0
Image: space of pharmacy and pharmacy pharmaceutical sciences   131317   Social Science Teacher Education   0   0   1     131320   Trade and Industrial Teacher Education   0   1   0   0     310501   Health, Physical Education/Fitness   9   11   15   0     Master   130301   Curriculum and Instruction   4   3   6     130401   Educational Leadership and Administration, General   2   0   0     131199   Student Counseling and Personnel Services, Other   7   7   6     310504   Sport Business Management   66   9   11   2     and   Total   Total   Total   63   47   58   6     School of Business and   Bachelor   450601   Economics, General   19   10   3   3   6   2   6   2   6   2   6   2   6   2   6   2   6   2   6   2   6   2   6   2   2	2 3
Image: space	0 0
Master   310501   Health, Physical Education/Fitness   9   11   15     Master   130301   Curriculum and Instruction   4   3   6     130401   Educational Leadership and Administration, General   2   0   0     131199   Student Counseling and Personnel Services, Other   7   7   6     Research Doctoral   130401   Educational Leadership and Administration, General   5   2   6     Total   Total   Total   63   47   58   6     School of Business and   Bachelor   450601   Economics, General   19   10   3     1ndustry   Master   520203   Logistics, Material, and Supply Chain Management   0   0   0     520203   Logistics, Material, and Supply Chain Management   0	0 0
Master130301Curriculum and Instruction436130401Educational Leadership and Administration, General200131199Student Counseling and Personnel Services, Other776310504Sport Business Management69112Research Doctoral130401Educational Leadership and Administration, General526TotalTotal6347586School of Business and IndustryBachelor450601Economics, General19103School of Business and IndustryMaster450601Economics, General19103School of Business and IndustryMaster520203Logistics, Material, and Supply Chain Management, General127111758Master520201Business Administration and Management, General0000School of Pharmacy and PharmaceuticalMaster51209Pharmacy, Pharmaceutical Sciences, and Administrat000SciencesSciences51209Pharmacy, Pharmaceutical Sciences, and Administrat3107	0 0
Image: second	3 16
Image: 131199Student Counseling and Personnel Services, Other776310504Sport Business Management69112Research Doctoral130401Educational Leadership and Administration, General526TotalTotalTotal6347586School of Business and IndustryBachelor450601Economics, General19103520203Logistics, Material, and Supply Chain Management, General12711758520203Logistics, Material, and Supply Chain Management, General000520203Logistics, Material, and Supply Chain Management000520203Logistics, Material, and Supply Chain Management000TotalTotalTotal22121115918College of Pharmacy and Pharmaceutical SciencesMaster51209Pharmacy, Pharmaceutical Sciences, and Administrat000Sciences51209Pharmacy, Pharmaceutical Sciences, and Administrat31077Sciences51209Pharmacy, Pharmaceutical Sciences, and Administrat3107Sciences51201Public Health, General6455	0 14
All 10504 Sport Business Management69112Research Doctoral130401 Educational Leadership and Administration, General526TotalTotal6347586School of Business and IndustryBachelor450601 Economics, General19103520201 Business Administration and Management, General127111758520203 Logistics, Material, and Supply Chain Management000520201 Business Administration and Management, General294123Master520201 Business Administration and Management, General464958TotalTotalTotal00College of Pharmacy and Pharmaceutical SciencesMaster512099 Pharmacy, Pharmaceutical Sciences, and Administrat 51209 Pharmacy, Pharmaceutical Sciences, and Administrat00Research Doctoral51209 Pharmacy, Pharmaceutical Sciences, and Administrat 51209 Pharmacy, Pharmaceutical Sciences, and Administrat3107Sciences51201 Public Health, General6455	5 2
Research Doctoral130401Educational Leadership and Administration, General526TotalTotalTotal6347586School of Business and IndustryBachelor450601Economics, General19103School of Business and Industry520201Business Administration and Management, General127111758School of Business and Industry520203Logistics, Material, and Supply Chain Management000School of School	5 11
TotalTotalTotal63475868School of Business and IndustryBachelor450601Economics, General19103Industry520201Business Administration and Management, General127111758School of Business520203Logistics, Material, and Supply Chain Management000School of BusinessMaster520201Business Administration and Management, General464958Master520203Logistics, Material, and Supply Chain Management0000TotalTotalTotal22121115918College of Pharmacy and Pharmaceutical SciencesMaster512099Pharmacy, Pharmaceutical Sciences, and Administrat000Sciences512099Pharmacy, Pharmaceutical Sciences, and Administrat3107Sciences512099Pharmacy, Pharmaceutical Sciences, and Administrat3107	1 20
School of Business and Industry Bachelor 450601 Economics, General 19 10 3   Industry 520201 Business Administration and Management, General 127 111 75 8   520203 Logistics, Material, and Supply Chain Management 0 0 0 0   Master 520203 Logistics, Material, and Supply Chain Management, General 46 49 58 7   Master 520203 Logistics, Material, and Supply Chain Management, General 0 0 0   Total Total Total 221 211 159 18   College of Pharmacy and Pharmaceutical Sciences Master 51209 Pharmacy, Pharmaceutical Sciences, and Administrat 0 0 0   Sciences 51209 Pharmacy, Pharmaceutical Sciences, and Administrat 3 10 7   Sciences 51209 Pharmacy, Pharmaceutical Sciences, and Administrat 3 10 7	5 9
and Industry450601Economics, General19103Industry520201Business Administration and Management, General127111758520203Logistics, Material, and Supply Chain Management000520301Accounting29412323Master520203Logistics, Material, and Supply Chain Management, General46495833Total520203Logistics, Material, and Supply Chain Management0000TotalTotalTotal22121115918College of Pharmacy and PharmaceuticalMaster51209Pharmacy, Pharmaceutical Sciences, and Administrat000Flarmaceutical SciencesF1209Pharmacy, Pharmaceutical Sciences, and Administrat3107Sciences51209Pharmacy, Pharmaceutical Sciences, and Administrat3107	3 90
Industry520201Business Administration and Management, General127111758520203Logistics, Material, and Supply Chain Management0000520301Accounting2941230Master520201Business Administration and Management, General4649580Total520203Logistics, Material, and Supply Chain Management0000TotalTotalTotal22121115918College of Pharmacy and PharmaceuticalMaster51209Pharmaceutical Sciences, and Administrat000France51209Pharmacy, Pharmaceutical Sciences, and Administrat0000Sciences51209Pharmacy, Pharmaceutical Sciences, and Administrat3107Sciences51209Pharmacy, Pharmaceutical Sciences, and Administrat3107	8 12
Sindestry520203Logistics, Material, and Supply Chain Management000520301Accounting29412323Master520201Business Administration and Management, General46495833520203Logistics, Material, and Supply Chain Management0000TotalTotalTotal22121115918College of Pharmacy and PharmaceuticalMaster512099Pharmaceutical Sciences, and Administrat000Research Doctoral512099Pharmacy, Pharmaceutical Sciences, and Administrat3107Sciences512099Pharmacy, Pharmaceutical Sciences, and Administrat3107	6 135
Second Pharmaceutical SciencesSecond Pharmaceutical SciencesSecond Pharmaceutical S12201Second Pharmaceutical S12201Second Pharmaceutical S12201Second Pharmaceutical S12201Second Pharmaceutical SciencesSecond Pharmaceutical S12201Second Pharmaceutical SciencesSecond Pharmaceutical SciencesSecond Pharmaceutical S12201Second Pharmaceutical SciencesSecond Pharmaceutical	0 1
Master 520201 Business Administration and Management, General 46 49 58 76   Master 520203 Logistics, Material, and Supply Chain Management 0 0 0 0   Total Total Total 221 211 159 18   College of Pharmacy and Pharmaceutical Sciences Master 51209 Pharmacy, Pharmaceutical Sciences, and Administrat 0 0 0   Sciences 51209 Pharmacy, Pharmaceutical Sciences, and Administrat 3 10 7	5 17
Image: constraint of the constra	4 61
TotalTotalTotal22121115918College of Pharmacy and PharmaceuticalMaster51209Pharmacy, Pharmaceutical Sciences, and Administrat0000Pharmaceutical SciencesResearch Doctoral51209Pharmacy, Pharmaceutical Sciences, and Administrat2946453Sciences512201Public Health, General3107	0 4
College of Pharmacy and PharmaceuticalMaster512099 512201Pharmaceutical Sciences, and Administrat000Pharmaceutical Sciences645512099464551209Pharmaceutical Sciences512099 512201Pharmacy, Pharmaceutical Sciences, and Administrat3107Sciences512201 512201Public Health, General645	-
and Pharmaceutical SciencesS12039 Pharmaceutical Sciences, and Administrat0000Pharmaceutical Sciences512001 Public Health, General2946453Sciences512001 Public Health, General3107	3 0
Pharmaceutical Sciences   Research Doctoral   512099   Pharmacy, Pharmaceutical Sciences, and Administrat   3   10   7     Sciences   512201   Public Health, General   6   4   5	0 17
Sciences   512201 Public Health, General   6   4   5	4 1
	3 7
	4 110
Total   Total   Total   193   232   226   18	



School	Degree	CIP	Program	2015-16	2016-17	2017-18	2018-19	2019-20
School of Allied	Bachelor							
Health		510000	Health Services/Allied Health/Health Sciences, Gen	206	162	126	141	219
Sciences		510701	Health/Health Care Administration/Management	64	53	35	41	35
		510706	Health Information/Medical Records Administration/	30	27	14	23	9
		510908	Respiratory Care Therapy/Therapist	27	13	15	9	15
	Master	510701	Health/Health Care Administration/Management	4	3	10	9	9
		512306	Occupational Therapy/Therapist	33	26	25	28	18
	Doc of Physical Therapy	512308	Physical Therapy/Therapist	36	27	19	25	24
	Total		Total	400	311	244	276	329
School of Nursing	Bachelor	513801	Registered Nursing/Registered Nurse	79	72	84	96	82
	Master	513801	Registered Nursing/Registered Nurse	3	4	8	5	10
	Total		Total	82	76	92	101	92
School of the	Bachelor							
Environment		030103	Environmental Studies	2	3	8	8	9
		030104	Environmental Science	4	4	4	3	3
	Master	030104	Environmental Science	2	3	5	1	1
	Research Doctoral	030104	Environmental Science	3	2	5	1	2
	Total		Total	11	12	22	13	15
College of	Bachelor	010000	Agriculture, General	0	0	0	27	16
Agriculture and		010102	Agribusiness/Agricultural Business Operations	10	11	7	3	11
Food Sciences		011001	Food Sciences and Technology	0	0	3	12	9
		140301	Agricultural Engineering	5	3	4	4	8
	Master	010000	Agriculture, General	8	5	9	6	7
	Total		Total	50	35	34	52	51
School of	Bachelor	040201	Architecture	40	19	25	23	37
Architecture and		150201	Civil Engineering Technology/Technician	0	0	0	0	0
Engineering		150303	Electrical, Electronic and Communications Engineer	8	7	9	11	5
Technology		151001	Construction Engineering Technology/Technician	17	9	5	23	9
	Master	040201	Architecture	34	10	14	22	11
	Total		Total	99	45	53	79	62



· · · · · · · · · · · · · · · · · · ·	5		$\partial / \partial \partial$	<u> </u>		<u>`</u>	<u> </u>	
School	Degree	CIP	Program	2015-16	2016-17	2017-18	2018-19	2019-20
College of	Bachelor	140701	Chemical Engineering	6	5	3	6	4
Engineering		140801	Civil Engineering, General	10	4	3	5	4
		140901	Computer Engineering, General	6	8	4	3	6
		141001	Electrical and Electronics Engineering	11	6	2	2	3
		141901	Mechanical Engineering	7	7	2	9	4
		143501	Industrial Engineering	5	3	2	2	4
	Master	140501	BioEngineering and Biomedical Engineering	0	1	0	0	1
		140701	Chemical Engineering	0	1	0	3	0
		140801	Civil Engineering, General	0	0	2	5	1
		141001	Electrical and Electronics Engineering	0	3	2	4	6
		141901	Mechanical Engineering	1	2	1	0	0
		143501	Industrial Engineering	3	2	4	2	1
	Research Doctoral	140501	BioEngineering and Biomedical Engineering	0	0	0	1	0
		140701	Chemical Engineering	0	0	0	1	1
		140801	Civil Engineering, General	0	2	0	2	3
		141001	Electrical and Electronics Engineering	2	0	1	0	1
		141901	Mechanical Engineering	0	1	0	0	1
		143501	Industrial Engineering	0	1	1	1	1
	Total		Total	51	46	27	46	41
College of Law	First Professional	220101	Law	115	106	127	130	171
	Total		Total	115	106	127	130	171
Total	Total		Total	2,279	2,146	1,901	2,074	2,135



Degree Level	Program CIP	Program Name	2010-11	2011-12	2012-13	2013-14	2014-15
College o	of Science 8	a Technology					
Bachelor	110101	Computer and Information Sciences, General	27	17	25	32	26
Bachelor	110103	Information Technology	0	1	3	12	17
Bachelor	260101	Biology/Biological Sciences, General	49	66	82	83	65
Bachelor	270101	Mathematics, General	4	7	7	6	8
Bachelor	400501	Chemistry, General	10	9	7	12	8
Bachelor	400801	Physics, General	5	3	4	5	3
Master	110101	Computer and Information Sciences, General	6	5	8	7	3
Master	260101	Biology/Biological Sciences, General	1	8	2	3	6
Master	400501	Chemistry, General	7	6	7	4	2
Master	400801	Physics, General	1	1	0	1	0
Doctoral	400801	Physics, General	1	2	0	4	3
TOTAL			111	125	145	169	141



Degree Level	Program CIP	Program Name	2010-11	2011-12	2012-13	2013-14	2014-15
College o	of Social S	Sciences, Arts & Humanities					
Bachelor	050201	African-American Studies/Black Studies	2	3	4	3	4
Bachelor	160901	French Language and Literature	0	3	1	0	0
Bachelor	160905	Spanish Language and Literature	5	4	6	3	0
Bachelor	230101	English Language and Literature, General	18	20	16	26	18
Bachelor	300000	Interdisciplinary Studies	0	0	0	0	38
Bachelor	389999	Philosophy & Religious Studies, Other	8	9	11	7	9
Bachelor	420101	Psychology, General	77	104	99	109	82
Bachelor	430104	Criminal Justice/Safety Studies	145	165	179	194	178
Bachelor	440701	Social Work	38	61	74	73	80
Bachelor	451001	Political Science & Government, General	63	69	73	67	47
Bachelor	451101	Sociology	30	22	29	31	44
Bachelor	500501	Drama and Dramatics/Theatre Arts, General	13	15	14	17	10
Bachelor	500702	Fine/Studio Arts	3	4	4	4	6
Bachelor	500901	Music, General	3	12	23	19	15
Bachelor	500903	Music Performance	1	3	0	0	38
Bachelor	500910	Jazz/Jazz Studies	2	3	2	1	0
Bachelor	540101	History, General	17	8	6	14	13
Master	422802	Community Psychology	12	10	11	5	8
Master	422805	School Psychology	1	0	0	0	0
Master	440701	Social Work	16	20	22	15	12
Master	450101	Social Sciences, General	88	69	53	49	44
Specialist	422805	School Psychology	4	6	3	3	1
TOTAL			546	610	630	640	609



Florida A&M University Fact Book 2020-2021 Page 20

Degree Level	Program CIP	Program Name	2010-11	2011-12	2012-13	2013-14	2014-15
School of	Allied He	ealth Sciences					
Bachelor	510000	Health Services/Allied Health/Health Sciences, Gen	103	99	122	143	189
Bachelor	510701	Health Care Administration/Management	46	44	53	58	67
Bachelor	510706	Health Information/Medical Records Administration	27	25	20	26	21
Bachelor	510908	Respiratory Care Therapy/Therapist	9	28	20	14	21
Master	510701	Health Care Administration/Management	10	10	17	5	8
Master	512306	Occupational Therapy/Therapist	14	1	10	22	27
Master	512308	Physical Therapy	2	0	0	28	30
Professional	512308	Doctor of Physical Therapy	13	21	23	296	363
TOTAL			224	228	265	143	189
School of	Architect	ture & Engineering Technology					
Bachelor	040201	Architecture	47	45	55	62	19
Bachelor	150201	Civil Engineering Technology/Technician	7	16	8	2	0
Bachelor	150303	Electrical, Electronic and Communications Engineering	8	10	10	14	6
Bachelor	151001	Construction Engineering Technology/Technician	13	12	25	15	13
Master	040201	Architecture	6	17	15	12	15
Master	040601	Landscape Architecture	7	5	6	0	0
TOTAL			88	105	119	105	53
School of	the Envir	ronment					
Bachelor	030103	Environmental Studies	0	0	0	0	2
Bachelor	030104	Environmental Science	2	0	2	1	2
Master	030104	Environmental Science	3	2	3	0	0
Doctoral	030104	Environmental Science	2	3	9	2	5
TOTAL			7	5	14	2	5



Degree Level	Program CIP	Program Name	2010-11	2011-12	2012-13	2013-14	2014-15
College o	of Agricultu	re and Food Sciences					
Bachelor	010000	Agriculture, General	9	11	16	26	33
Bachelor	010102	Agribusiness/Agriculture Business Operations	15	9	3	7	16
Bachelor	010605	Landscape and Groundskeeping	3	8	5	0	0
Bachelor	010701	International Agriculture	1	6	3	0	0
Bachelor	011001	Food Sciences and Technology	0	0	0	0	0
Bachelor	140301	Agricultural Engineering	1	4	1	0	4
Master	010000	Agriculture, General	5	5	5	13	4
Doctoral	260702	Doctor of Philosophy in Entomology	2	0	0	0	0
TOTAL			36	43	33	46	57
College c	of Education	n					
Bachelor	131202	Elementary Education and Teaching	34	29	25	39	22
Bachelor	131210	Early Childhood Education and Teaching	1	4	3	3	4
Bachelor	131302	Art Education	1	1	0	0	0
Bachelor	131303	Business Teacher Education	7	12	8	13	0
Bachelor	131305	English/Language Arts Teacher Education	1	3	1	0	1
Bachelor	131311	Mathematics Teacher Education	3	1	1	1	0
Bachelor	131312	Music Teacher Education	4	9	6	4	0
Bachelor	131314	Physical Education Teaching and Coaching	16	5	3	11	1
Bachelor	131316	Science Education	1	2	0	0	0
Bachelor	131317	Social Science Teacher Education	7	5	2	0	2
Master	130301	Curriculum and Instruction	0	0	0	0	0



Degree Level	Program CIP	Program Name	2010-11	2011-12	2012-13	2013-14	2014-15
College o	of Educatior	n (cont)					
Master	130401	Educational Leadership and Administration, Gen	11	8	6	12	4
Master	131199	Student Counseling and Personnel Services	10	10	10	11	5
Master	131201	Adult Education	2	0	0	0	0
Master	131202	Elementary Education and Teaching	1	1	0	0	0
Master	131205	Secondary Education and Teaching	0	0	0	0	0
Master	131305	English/Language Arts Teacher Education	1	1	1	0	0
Master	131311	Mathematics Teacher Education	1	1	0	0	0
Master	131314	Physical Education Teaching and Coaching	12	11	3	0	0
Master	131317	Social Science Teacher Education	2	0	0	0	0
Master	131320	Industrial Arts and Technology Education	2	2	0	0	0
Master	310504	Sport Business Management	0	0	5	9	11
Doctoral	130401	Educational Leadership and Administration, Gen	3	6	7	4	5
TOTAL			120	111	81	107	59
School o	f Journalisn	n & Graphic Communication					
Bachelor	090401	Journalism	37	51	46	51	33
Bachelor	090902	Public Relations/Image Management	39	40	40	37	45
Bachelor	500409	Graphic Design	29	31	24	37	23
Bachelor	500499	Design and Applied Arts, Other	6	9	5	0	0
Master	090401	Journalism	1	2	6	2	0
TOTAL			112	133	121	127	101



Degree Level	Program CIP	Program Name	2010-11	2011-12	2012-13	2013-14	2014-15
School of	Nursing						
Bachelor	513801	Registered Nursing/Registered Nurse	71	89	85	73	75
Master	511601	Registered Nursing/Registered Nurse	4	6	10	9	11
TOTAL			75	95	95	82	86
College o	f Engineerin	ng (FAMU/FSU)					
Bachelor	140701	Chemical Engineering	3	5	4	5	1
Bachelor	140801	Civil Engineering, General	13	7	8	10	6
Bachelor	140901	Computer Engineering, General	2	3	2	3	5
Bachelor	141001	Electrical and Electronics Engineering	4	6	6	10	3
Bachelor	141901	Mechanical Engineering	4	4	11	5	2
Bachelor	143501	Industrial Engineering	6	6	2	1	7
Master	140501	Bioengineering and Biomedical Engineering	0	1	0	0	0
Master	140701	Chemical Engineering	0	1	0	1	0
Master	140801	Civil Engineering, General	1	6	2	1	0
Master	141001	Electrical and Electronics Engineering	1	2	1	1	0
Master	141901	Mechanical Engineering	1	1	1	0	1
Master	143501	Industrial Engineering	2	2	1	0	1
Doctoral	140701	Chemical Engineering	1	0	1	0	0
Doctoral	140801	Civil Engineering, General	0	0	1	0	1
Doctoral	141001	Electrical and Electronics Engineering	1	0	0	0	0
Doctoral	141901	Mechanical Engineering	2	1	0	0	0
Doctoral	143501	Industrial Engineering	0	0	0	0	0
TOTAL			41	45	40	37	27



Degree Level	Program CIP	Program Name	2010-11	2011-12	2012-13	2013-14	2014-15
College of	Law						
Professional	220101	Juris Doctor	160	152	224	176	152
TOTAL			160	152	224	176	152
School of	Pharmacy	& Pharmaceutical Sciences					
Master	512099	Pharmacy, Pharm. Sciences and Administration	3	4	1	2	0
Master	512201	Public Health, General	10	14	22	19	22
Doctoral	512099	Pharmacy, Pharm. Sciences and Administration	8	5	3	12	5
Doctoral	512201	Public Health, General	2	6	2	2	6
Professional	512001	Doctor of Pharmacy	139	135	131	108	150
TOTAL			162	164	159	143	183
School of	Business	and Industry					
Bachelor	450601	Economics, General	15	19	15	20	9
Bachelor	520301	Accounting	35	44	47	40	45
Bachelor	520201	Business Administration and Management, Gen	154	160	133	133	159
Master	520201	Business Administration and Management, Gen	50	38	46	74	47
TOTAL			254	261	241	267	260
Grand Tot	al		1,936	2,077	2,167	2,197	2,096



#### **Bachelor**

СІР	Program	Non Resident Alien	Hispanic	Asian	Black	White	2 or more Races	Total
010000	Agriculture, General	0	3	0	11	2	0	16
010102	Agribusiness/Agricultural Business Operations	0	1	0	6	2	2	11
011001	Food Sciences and Technology	0	0	0	9	0	0	9
030103	Environmental Studies	0	0	0	8	1	0	9
030104	Environmental Science	0	0	0	1	1	1	3
040201	Architecture	2	0	1	27	6	1	37
050201	African-American/Black Studies	0	0	0	5	0	0	5
090401	Journalism	1	1	0	37	0	0	39
090902	Public Relations/Image Management	0	0	0	30	1	2	33
110101	Computer and Information Sciences, General	0	1	0	26	0	1	28
110103	Information Technology	1	0	0	23	1	1	26
131202	Elementary Education and Teaching	0	1	0	11	0	0	12
131205	Secondary Education and Teaching	0	0	0	2	1	0	3
131312	Music Teacher Education	0	0	0	3	0	0	3
140301	Agricultural Engineering	0	0	0	7	0	1	8
140701	Chemical Engineering	0	0	0	3	2	0	5
140801	Civil Engineering, General	0	0	0	2	2	0	4
140901	Computer Engineering, General	0	0	0	5	0	1	6
141001	Electrical and Electronics Engineerin	0	0	0	1	2	0	3
141901	Mechanical Engineering	0	0	0	4	0	0	4
143501	Industrial Engineering	0	0	0	3	0	1	4
150303	Electrical, Electronic and Communications Engineer	1	0	0	3	0	1	5
151001	Construction Engineering Technology/Technician	0	0	0	6	3	0	9
230101	English Language and Literature, General	0	0	0	9	1	0	10
260101	Biology/Biological Sciences, General	0	1	1	67	3	7	79
300000	Interdisciplinary Studies	0	1	0	155	3	5	164
310501	Health, Physical Education/Fitness	0	0	0	16	0	0	16
389999	Philosophy and Religious Studies, Other	0	0	0	5	0	0	5



**Bachelor (cont)** 

CIP	Program	Non Resident Alien	Hispanic	Asian	Black	White	2 or more Races	Total
400501	Chemistry, General	1	0	0	6	2	0	9
400801	Physics, General	0	0	0	2	0	0	2
420101	Psychology, General	0	1	2	98	2	4	107
430104	Criminal Justice/Safety Studies	0	3	0	104	4	4	115
440701	Social Work	0	0	0	63	1	4	68
450601	Economics, General	0	1	0	11	0	0	12
451001	Political Science and Government, General	1	1	0	41	1	1	45
451101	Sociology	0	1	0	27	1	2	31
500409	Graphic Design	0	0	0	19	2	0	21
500501	Drama and Dramatics/Theatre Arts, General	0	0	0	14	1	0	15
500702	Fine/Studio Arts, General	0	0	0	3	0	0	3
500901	Music, General	0	0	0	20	0	2	22
510000	Health Services/Allied Health/Health Sciences, Gen	1	2	0	192	6	13	214
510701	Health/Health Care Administration/Management	0	0	0	33	0	2	35
510706	Health Information/Medical Records Administration/	0	1	0	6	0	2	9
510908	Respiratory Care Therapy/Therapist	0	0	0	13	0	2	15
513801	Registered Nursing/Registered Nurse	1	0	3	75	1	2	82
520201	Business Administration and Management, General	0	4	0	125	1	5	135
520203	Logistics, Materials, and Supply Chain Management	0	0	0	1	0	0	1
520301	Accounting	2	2	0	14	0	0	18
540101	History, General	0	0	0	4	0	0	4
Total		11	25	7	1,356	53	67	1,519



#### Master

CIP	Program	Non Resident Alien	Hispanic	American Indian	Asian	Black	White	2 or more Races	Total
010000	Agriculture, General	4	0	0	0	3	0	0	7
040201	Architecture	5	0	0	0	6	0	0	11
110101	Computer and Information Sciences, General	0	0	0	0	6	0	0	6
130301	Curriculum and Instruction	0	0	0	0	13	1	0	14
130401	Educational Leadership and Administration, General	0	0	0	0	1	1	0	2
131199	Student Counseling and Personnel Services, Other	1	0	0	0	10	0	0	11
140501	Bioengineering and Biomedical Engineering	0	0	0	0	1	0	0	1
140801	Civil Engineering, General	0	0	0	0	2	0	0	2
141001	Electrical and Electronics Engineering	0	0	0	0	5	0	0	5
141901	Mechanical Engineering	0	0	0	0	1	0	0	1
143501	Industrial Engineering	0	0	0	0	1	0	0	1
260101	Biology/Biological Sciences, General	2	0	0	0	2	1	0	5
310504	Sport and Fitness Administration/Management	1	0	0	0	16	2	1	20
400501	Chemistry, General	0	0	0	0	1	1	0	2
422802	Community Psychology	1	0	0	0	22	0	0	23
440701	Social Work	0	0	0	0	24	0	0	24
450101	Social Sciences, General	0	1	0	0	28	0	2	31
510701	Health/Health Care Administration/Management	0	0	0	0	9	0	0	9
512201	Public Health, General	1	1	0	0	12	2	1	17
512306	Occupational Therapy/Therapist	0	1	0	0	10	5	2	18
513801	Registered Nursing/Registered Nurse	0	0	0	0	9	1	0	10
520201	Business Administration and Management, General	1	0	0	0	57	1	2	61
520203	Logistics, Materials, and Supply Chain Management	0	0	0	0	3	1	0	4
		16	3	0	0	242	16	8	285



#### **Research Doctoral**

CIP	Program	Non Resident Alien	Hispanic	American Indian	Asian	Black	Ntv. Hawiian	White	2 or more Races	Total
030104	Environmental Science	0	0	0	0	1	0	1	0	2
130401	Educational Leadership and Admin, General	0	0	0	0	9	0	0	0	9
140701	Chemical Engineering	0	0	0	0	1	0	0	0	1
140801	Civil Engineering, General	0	0	0	0	3	0	0	0	3
141001	Electrical and Electronics Engineering	0	0	0	0	1	0	0	0	1
141901	Mechanical Engineering	0	0	0	0	1	0	0	0	1
143501	Industrial Engineering	0	0	0	0	1	0	0	0	1
512099	Pharmacy, Pharm Sciences, & Admin, Other	0	0	0	0	0	1	0	0	1
512201	Public Health, General	0	0	0	0	7	0	0	0	7
Total		0	0	0	0	24	1	1	0	26

#### **Doctor of Physical Therapy**

CIP	Program	Non Resident Alien	Hispanic	American Indian	Asian	Black	Ntv. Hawiian	White	2 or more Races	Total
512308	Physical Therapy/Therapist	0	0	0	1	16	0	6	1	24
Total	Total	0	0	0	1	16	0	6	1	24

#### **First Professional**

CIP	Program	Non Resident Alien	Hispanic	American Indian	Asian	Black	Ntv. Hawiian	White	2 or more Races	Total
220101	Law	1	27	0	5	78	0	56	4	171
512001	Pharmacy	0	2	0	6	71	0	30	1	110
Total	Total	1	29	0	11	149	0	87	5	281



# **Degrees Awarded by Degree Type, by Gender (2019-20)**

#### Bachelor

CIP	Program	Female	Male	Total
010000	Agriculture, General	11	5	16
010102	Agribusiness/Agricultural Business Operations	3	8	11
011001	Food Sciences and Technology	9	0	9
030103	Environmental Studies	4	5	9
030104	Environmental Science	1	2	3
040201	Architecture	18	19	37
050201	African-American/Black Studies	4	1	5
090401	Journalism	27	12	39
090902	Public Relations/Image Management	22	11	33
110101	Computer and Information Sciences, General	9	19	28
110103	Information Technology	8	18	26
131202	Elementary Education and Teaching	11	1	12
131205	Secondary Education and Teaching	3	0	3
131312	Music Teacher Education	3	0	3
140301	Agricultural Engineering	4	4	8
140701	Chemical Engineering	3	2	5
140801	Civil Engineering, General	0	4	4
140901	Computer Engineering, General	2	4	6
141001	Electrical and Electronics Engineerin	0	3	3
141901	Mechanical Engineering	1	3	4
143501	Industrial Engineering	3	1	4
150303	Electrical, Electronic and Communications Engineer	0	5	5
151001	Construction Engineering Technology/Technician	2	7	9
230101	English Language and Literature, General	8	2	10
260101	Biology/Biological Sciences, General	65	14	79
300000	Interdisciplinary Studies	90	74	164
310501	Health, Physical Education/Fitness	5	11	16
389999	Philosophy and Religious Studies, Other	2	3	5
400501	Chemistry, General	7	2	9
400801	Physics, General	0	2	2
420101	Psychology, General	93	14	107
430104	Criminal Justice/Safety Studies	66	49	115
440701	Social Work	63	5	68
450601	Economics, General	5	7	12
451001	Political Science and Government, General	27	18	45
451101	Sociology	23		31
500409	Graphic Design	9	12	21
500501	Drama and Dramatics/Theatre Arts, General	9		15
500702	Fine/Studio Arts, General	3		3
500901	Music, General	8		22



# **Degrees Awarded by Degree Type, by Gender (2019-20)**

#### **Bachelor (cont)**

CIP	Program	Female	Male	Total
510000	Health Services/Allied Health/Health Sciences, Gen	176	38	214
510701	Health/Health Care Administration/Management	30	5	35
510706	Health Information/Medical Records Administration/	6	3	9
510908	Respiratory Care Therapy/Therapist	13	2	15
513801	Registered Nursing/Registered Nurse	74	8	82
520201	Business Administration and Management, General	79	56	135
520203	Logistics, Materials, and Supply Chain Management	0	1	1
520301	Accounting	10	8	18
540101	History, General	4	0	4
Total	Total	1,023	496	1,519

#### Master

CIP	Program	Female	Male	Total
010000	Agriculture, General	3	4	7
040201	Architecture	5	6	11
110101	Computer and Information Sciences, General	2	4	6
130301	Curriculum and Instruction	8	6	14
130401	Educational Leadership and Administration, General	1	1	2
131199	Student Counseling and Personnel Services, Other	10	1	11
140501	Bioengineering and Biomedical Engineering	0	1	1
140801	Civil Engineering, General	1	1	2
141001	Electrical and Electronics Engineerin	2	3	5
141901	Mechanical Engineering	0	1	1
143501	Industrial Engineering	1	0	1
260101	Biology/Biological Sciences, General	4	1	5
310504	Sport Business Management	7	13	20
400501	Chemistry, General	1	1	2
422802	Community Psychology	18	5	23
440701	Social Work	22	2	24
450101	Social Sciences, General	16	15	31
510701	Health/Health Care Administration/Management	5	4	9
512201	Public Health, General	15	2	17
512306	Occupational Therapy/Therapist	14	4	18
513801	Registered Nursing/Registered Nurse	9	1	10
520201	Business Administration and Management, General	37	24	61
520203	Logistics, Materials, and Supply Chain Management	3	1	4
Total	Total	184	101	285



## **Degrees Awarded by Degree Type, by Gender (2019-20)**

#### **Research Doctoral**

CIP	Program	Female	Male	Total
030104	Environmental Science	0	2	2
130401	Educational Leadership and Administration, General	5	4	9
140701	Chemical Engineering	0	1	1
140801	Civil Engineering, General	2	1	3
141001	Electrical and Electronics Engineering	1	0	1
141901	Mechanical Engineering	0	1	1
143501	Industrial Engineering	0	1	1
512099	Pharmacy, Pharmaceutical Sciences, and Administration, Other	0	1	1
512201	Public Health, General	6	1	7
Total		14	12	26

#### **Doc of Physical Therapy**

CIP	Program	Female	Male	Total
512308	Physical Therapy/Therapist	15	9	24
Total		15	9	24

#### First Professional

CIP	Program	Female	Male	Total
220101	Law	106	65	171
512001	Pharmacy	71	39	110
Total		177	104	281

#### **Total**

	CIP	Program	Female	Male	Total
'	Total	Total	1,413	722	2,135

