

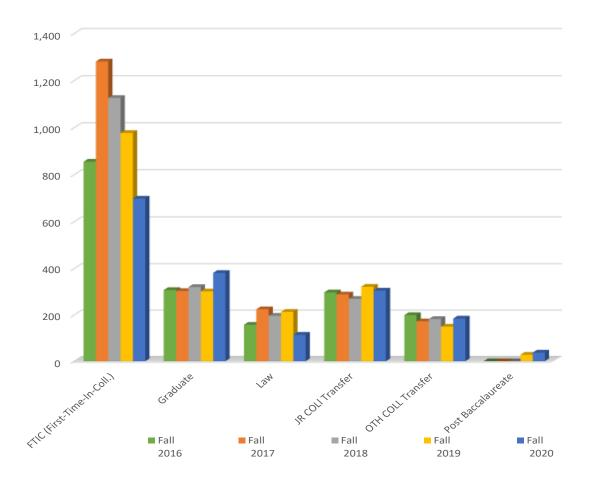
Admissions Data

New Student Admissions Data (Applications, Admissions and Enrollments)

	Fall 2012	Fall 2013	Fall 2014	Fall 2015	Fall 2016	Fall 2017	Fall 2018	Fall 2019	Fall 2020			
Appllied												
	7	4	0	0	2	0		<u> </u>	<u> </u>			
Early Admit FTIC (First-Time-In-Coll.)	4,623	3,991	4,032	0 4,870	5,196	6,131	7,329					
Graduate	563	539	4,032 570	709	888	995	,	·				
0.000000	286	168	189	392	188	261	245					
Law ID COLL Transfer												
JR COLL Transfer	692	595	582	549	683	732	704	!				
OTH COLL Transfer	947	802	731	730	856	833						
Post Baccalaureate	0	0	0	0	0	0	0					
Total	7,118	6,096	6,104	7,250	7,813	8,952	10,000	11,883	11,606			
Admitted												
Early Admit	3	0	0	0	2	0						
FTIC (First-Time-In-Coll.)	2,390	2,088	2,147	2,676	1,753	2,924	2,932	2,888	2,286			
Graduate	351	340	380	370	438	436	472	330	563			
Law	286	165	184	391	188	261	245	602	443			
JR COLI Transfer	412	341	348	305	401	398	406	464	432			
OTH COLL Transfer	395	329	282	269	334	313	302	285	318			
Post Baccalaureate	0	0	0	0	0	0	0	49	53			
Total	3,837	3,263	3,341	4,011	3,116	4,332	4,357	4,618	4,095			
Enrolled												
Early Admit	0	0	0	0	2	0	0	0	0			
FTIC (First-Time-In-Coll.)	1,152	1,002	1,061	1,307	853	1,281	1,126	977	698			
Graduate	280	271	281	256	307	303	320	301	381			
Law	214	138	149	174	157	224	196	213	114			
JR COLI Transfer	275	224	251	215	297	288	269	321	305			
OTH COLL Transfer	222	202	180	161	199	172	182	149	184			
Post Baccalaureate	0	0	0	0	0	0	0	28	37			
Total	2,143	1,837	1,922	2,113	1,815	2,268	2,093	1,989	1,719			



New Student Enrollment Data by Student Type (2016-2020)



Type of Student at Time of Application	Fall 2016	Fall 2017	Fall 2018	Fall 2019	Fall 2020
FTIC (First-Time-In-Coll.)	855	1,281	1,126	977	698
Graduate	307	303	320	301	381
Law	157	224	196	213	114
JR COLI Transfer	297	288	269	321	305
OTH COLL Transfer	199	172	182	149	184
Post Baccalaureate	0	0	0	28	37
Total	1,815	2,268	2,093	1,989	1,719



New Enrolled Students by Student Type and Gender (Fall 2020)

Type of Student at Time of Application	Fen	nale	Ma	ale	Total
Type of Student at Time of Application	#	%	#	%	#
FTIC (First-Time-In-Coll.)	472	67.6%	226	32.4%	698
Graduate	270	70.9%	111	29.1%	381
Law	73	64.0%	41	36.0%	114
JR COLI Transfer	211	69.2%	94	30.8%	305
OTH COLL Transfer	106	57.6%	78	42.4%	184
Post Baccalaureate	21	56.8%	16	43.2%	37
Total	1,153	67.1%	566	32.9%	1,719

New Enrolled Students by Student Type and Ethnic Origin (Fall 2020)

Type of Student at Time of Application	Non Resident Alien	Hispanic	American Indian	Asian	Black	White	Two or more Races	Total
FTIC (First-Time-In-Coll.)	1	47	1	2	609	13	25	698
Graduate	23	15	0	2	311	21	9	381
Law	1	30	0	1	56	21	5	114
JR COLI Transfer	0	13	0	2	249	34	7	305
OTH COLL Transfer	8	9	1	2	146	16	2	184
Post Baccalaureate	1	2	0	0	30	4	0	37
Total	34	116	2	9	1,401	109	48	1,719

New Enrolled Students by Residency (Fall 2020)

Decident Ctatus		Туре	of St	udent at Time	of Application		
Residenct Status	FTIC (First-Time-In-Coll.)	Graduate	Law	JR COL Transfer	OTH COLL Transfer	Post Baccalaureate	Total
Florida Resident	502	292	84	295	102	28	1,303
Florida Resident (USA)	494	283	81	290	100	27	1,275
Resident Alien, Florida Resident (Non-USA)	1	9	1	5	0	0	16
Florida Resident - Special Category (USA or Non-USA	7	0	2	0	2	1	12
					,		
Non-Florida Resident	196	89	30	10	82	9	416
Non-Resident Alien (Non-USA)	1	23	1	0	8	1	34
Resident Alien, Non-Florida Resident (Non-USA)	0	0	1	0	0	0	1
Non-Florida Resident (USA)	195	66	28	10	74	8	381
Total	698	381	114	305	184	37	1,719

New Enrolled Students by Age Ranges (Fall 2020)

Age Range	FTIC (First-Time-In-Coll.)	Graduate	Law	JR COLI Transfer	OTH COLL Transfer	Post Baccalaureate	Total
18 and Under	679	0	0	7	9	0	695
19 - 21	19	29	11	175	125	2	361
22 - 24	0	183	59	84	28	16	370
25 - 30	0	93	34	28	13	7	175
31 - 40	0	45	7	9	6	7	74
41 - 64	0	31	3	2	3	5	44
Total	698	381	114	305	184	37	1,719



New Enrolled Students by Student Type and Program Category (Fall 2020)

CIP Program	F	TIC		duate	ı	Law		OLL nsfer	OTH (sfer	Pos Baccalat		Total
	#	%	#	%	#	%	#	%	#	%	#	%	#
000000-Unidentified	97	62.18%	0	0.00%	0	0.00%	25	16.03%	34	21.79%	0	0.00%	156
010000-Agriculture, General	19	51.35%	5	13.51%	0	0.00%	6	16.22%	7	18.92%	0	0.00%	37
010102-Agribusiness/Agricultural BusinessOperations	6	66.67%	0	0.00%	0	0.00%	2	22.22%	1	11.11%	0	0.00%	9
011001-Food Sciences and Technology	2	40.00%	0	0.00%	0	0.00%	3	60.00%	0	0.00%	0	0.00%	5
030103-Environmental Studies	0	0.00%	0	0.00%	0	0.00%	1	100.0%	0	0.00%	0	0.00%	1
030104-Environmental Science	3	30.00%	4	40.00%	0	0.00%	1	10.00%	2	20.00%	0	0.00%	10
040201-Architectural Studies	1	33.33%	0	0.00%	0	0.00%	1	33.33%	1	33.33%	0	0.00%	3
040201-Architecture	14	28.57%	11	22.45%	0	0.00%	10	20.41%	6	12.24%	8	16.33%	49
050201-African-American/Black Studies	2	50.00%	0	0.00%	0	0.00%	2	50.00%	0	0.00%	0	0.00%	4
Related Programs, Other	22	50.00%	0	0.00%	0	0.00%	15	34.09%	7	15.91%	0	0.00%	44
110101-Computer Information Systems	5	33.33%	4	26.67%	0	0.00%	5	33.33%	1	6.67%	0	0.00%	15
110101-Computer Science	11	47.83%	0	0.00%	0	0.00%	4	17.39%	8	34.78%	0	0.00%	23
110103-Information Technology	3	33.33%	0	0.00%	0	0.00%	5	55.56%	1	11.11%	0	0.00%	9
130301-Curriculum and Instruction	0	0.00%	9	100.0%	0	0.00%	0	0.00%	0	0.00%	0	0.00%	9
130401-Educational Leadership andAdministration, General	0	0.00%	19	100.0%	0	0.00%	0	0.00%	0	0.00%	0	0.00%	19
131199-Student Counseling and PersonnelServices, Other	0	0.00%	15	100.0%	0	0.00%	0	0.00%	0	0.00%	0	0.00%	15
131202-Elementary Education and Teaching	8	29.63%	0	0.00%	0	0.00%	12	44.44%	7	25.93%	0	0.00%	27
131205-Secondary Education and Teaching	2	33.33%	0	0.00%	0	0.00%	3	50.00%	1	16.67%	0	0.00%	6
131312-Music Teacher Education	4	66.67%	0	0.00%	0	0.00%	1	16.67%	1	16.67%	0	0.00%	6
139999-Education, Other	1	33.33%	0	0.00%	0	0.00%	2	66.67%	0	0.00%	0	0.00%	3
140301-Agricultural Engineering	4	100.0%	0	0.00%	0	0.00%	0	0.00%	0	0.00%	0	0.00%	4
140501-Bioengineering and BiomedicalEngineering	0	0.00%	1	100.0%	0	0.00%	0	0.00%	0	0.00%	0	0.00%	1
140701-Chemical Engineering	0	0.00%	3	100.0%	0	0.00%	0	0.00%	0	0.00%	0	0.00%	3
140801-Civil Engineering, General	0	0.00%	4	100.0%	0	0.00%	0	0.00%	0	0.00%	0	0.00%	4



New Enrolled Students by Student Type and Program Category (Fall 2020, cont)

CIP Program	F	TIC	Gra	duate	L	.aw		COLL nsfer	OTH (Tran		Pos Baccala		Total
	#	%	#	%	#	%	#	%	#	%	#	%	#
141001-Electrical and Electronics Engineerin	0	0.00%	2	100.0%	0	0.00%	0	0.00%	0	0.00%	0	0.00%	2
141901-Mechanical Engineering	0	0.00%	6	100.0%	0	0.00%	0	0.00%	0	0.00%	0	0.00%	6
142701-Systems Engineering	0	0.00%	1	100.0%	0	0.00%	0	0.00%	0	0.00%	0	0.00%	1
143501-Industrial Engineering	0	0.00%	4	100.0%	0	0.00%	0	0.00%	0	0.00%	0	0.00%	4
149999-Engineering, Other	65	85.53%	0	0.00%	0	0.00%	2	2.63%	9	11.84%	0	0.00%	76
150303-Electrical, Electronic andCommunications Engineer	1	20.00%	0	0.00%	0	0.00%	2	40.00%	2	40.00%	0	0.00%	5
151001-Construction EngineeringTechnology/Technician	0	0.00%	0	0.00%	0	0.00%	3	42.86%	1	14.29%	3	42.86%	7
220101-Law	0	0.00%	0	0.00%	114	100.0%	0	0.00%	0	0.00%	0	0.00%	114
230101-English Language and Literature, General	0	0.00%	0	0.00%	0	0.00%	1	100.0%	0	0.00%	0	0.00%	1
240102-General Studies	19	86.36%	0	0.00%	0	0.00%	1	4.55%	2	9.09%	0	0.00%	22
260101-Biology/Biological Sciences, General	79	64.75%	2	1.64%	0	0.00%	28	22.95%	13	10.66%	0	0.00%	122
270101-Mathematics, General	5	83.33%	0	0.00%	0	0.00%	0	0.00%	1	16.67%	0	0.00%	6
300000-Interdisciplinary Studies	0	0.00%	0	0.00%	0	0.00%	2	33.33%	1	16.67%	3	50.00%	6
310501-Health, Physical Education/Fitness	1	11.11%	0	0.00%	0	0.00%	5	55.56%	3	33.33%	0	0.00%	9
310504-Sport Business Management	0	0.00%	22	100.0%	0	0.00%	0	0.00%	0	0.00%	0	0.00%	22
389999-Philosophy and Religious Studies,Other	1	50.00%	0	0.00%	0	0.00%	0	0.00%	1	50.00%	0	0.00%	2
400501-Chemistry, General	22	61.11%	4	11.11%	0	0.00%	7	19.44%	2	5.56%	1	2.78%	36
400801-Physics, General	1	25.00%	3	75.00%	0	0.00%	0	0.00%	0	0.00%	0	0.00%	4
420101-Psychology, General	56	56.00%	0	0.00%	0	0.00%	25	25.00%	18	18.00%	1	1.00%	100
422802-Community Psychology	0	0.00%	18	100.0%	0	0.00%	0	0.00%	0	0.00%	0	0.00%	18
430104-Criminal Justice/Safety Studies	28	57.14%	0	0.00%	0	0.00%	14	28.57%	6	12.24%	1	2.04%	49
440701-Social Work	0	0.00%	38	82.61%	0	0.00%	8	17.39%	0	0.00%	0	0.00%	46
Service Professions, Other	2	14.29%	0	0.00%	0	0.00%	9	64.29%	3	21.43%	0	0.00%	14

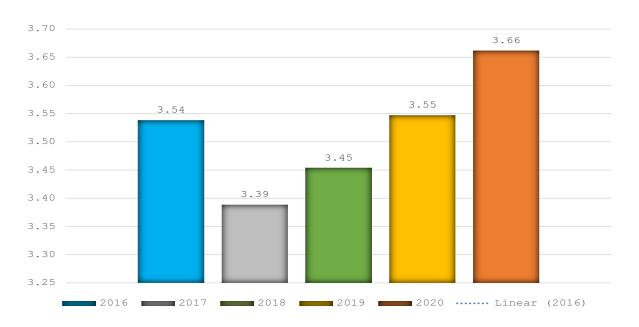


New Enrolled Students by Student Type and Program Category (Fall 2020, cont)

CIP Program	F	TIC	Gra	duate	ı	₋aw		COLL nsfer	OTH (Tran		Pos Baccalat	-	Total
	#	%	#	%	#	%	#	%	#	%	#	%	#
450101-Social Sciences, General	0	0.00%	24	100.0%	0	0.00%	0	0.00%	0	0.00%	0	0.00%	24
450601-Economics, General	3	33.33%	0	0.00%	0	0.00%	3	33.33%	2	22.22%	1	11.11%	9
451001-Political Science and Government, General	14	45.16%	0	0.00%	0	0.00%	12	38.71%	4	12.90%	1	3.23%	31
451101-Sociology	3	25.00%	0	0.00%	0	0.00%	5	41.67%	4	33.33%	0	0.00%	12
500409-Graphic Design	7	31.82%	0	0.00%	0	0.00%	12	54.55%	3	13.64%	0	0.00%	22
500501-Drama and Dramatics/Theatre Arts,General	3	75.00%	0	0.00%	0	0.00%	1	25.00%	0	0.00%	0	0.00%	4
500702-Fine/Studio Arts, General	1	50.00%	0	0.00%	0	0.00%	0	0.00%	1	50.00%	0	0.00%	2
500901-Music, General	13	76.47%	0	0.00%	0	0.00%	4	23.53%	0	0.00%	0	0.00%	17
510000-Health Services/Allied Health/HealthSciences, Gen	39	48.15%	0	0.00%	0	0.00%	32	39.51%	9	11.11%	1	1.23%	81
510701-Health/Health CareAdministration/Management	1	4.76%	11	52.38%	0	0.00%	6	28.57%	3	14.29%	0	0.00%	21
510706-Health Information/Medical RecordsAdministration/	0	0.00%	0	0.00%	0	0.00%	1	100.0%	0	0.00%	0	0.00%	1
510908-Respiratory Care Therapy/Therapist	0	0.00%	0	0.00%	0	0.00%	0	0.00%	1	100.0%	0	0.00%	1
512001-Pharmacy	41	58.57%	0	0.00%	0	0.00%	3	4.29%	10	14.29%	16	22.86%	70
and Administrat	1	11.11%	6	66.67%	0	0.00%	1	11.11%	1	11.11%	0	0.00%	9
512201-Public Health, General	0	0.00%	49	100.0%	0	0.00%	0	0.00%	0	0.00%	0	0.00%	49
512306-Occupational Therapy/Therapist	0	0.00%	15	100.0%	0	0.00%	0	0.00%	0	0.00%	0	0.00%	15
512308-Physical Therapy/Therapist	0	0.00%	25	100.0%	0	0.00%	0	0.00%	0	0.00%	0	0.00%	25
513801-Registered Nursing/Registered Nurse	0	0.00%	9	100.0%	0	0.00%	0	0.00%	0	0.00%	0	0.00%	9
519999-Health Policy Research	2	40.00%	0	0.00%	0	0.00%	2	40.00%	1	20.00%	0	0.00%	5
519999-Pre-Nursing	72	87.80%	0	0.00%	0	0.00%	9	10.98%	1	1.22%	0	0.00%	82
520201-Business Administration andManagement, General	2	2.86%	66	94.29%	0	0.00%	0	0.00%	1	1.43%	1	1.43%	70
520203-Logistics, Materials, and SupplyChain Management	1	25.00%	1	25.00%	0	0.00%	2	50.00%	0	0.00%	0	0.00%	4
and Related Support Services, Other	9	47.37%	0	0.00%	0	0.00%	6	31.58%	4	21.05%	0	0.00%	19
540101-History, General	2	66.67%	0	0.00%	0	0.00%	1	33.33%	0	0.00%	0	0.00%	3
Total	698	40.61%	381	22.16%	114	6.63%	305	17.74%	184	10.70%	37	2.15%	1,719



Enrolled First-Time-In-College (FTIC) Students Average GPA (High School Grade Point) Fall Semesters 2016–2020



New FTIC Students Average High School GPA by Gender

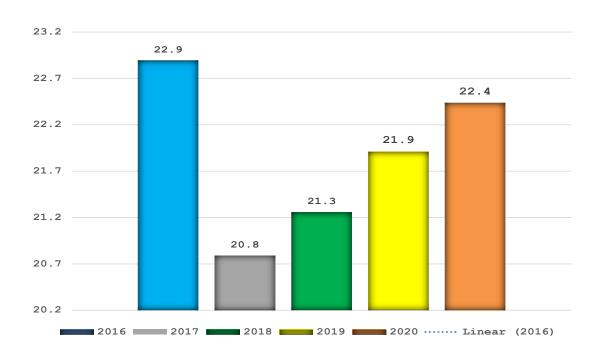
Gender	Fall 2016	Fall 2017	Fall 2018	Fall 2019	Fall 2020
Female	3.60	3.44	3.52	3.59	3.74
Male	3.43	3.28	3.31	3.44	3.50

New FTIC Students High School GPA Ranges

GPA Range	Fall 2016	Fall 2017	Fall 2018	Fall 2019	Fall 2020
1.00 - 1.99	0	1	0	0	0
2.00 - 2.49	3	8	3	0	6
2.50 - 2.99	111	213	187	88	20
3.00 - 3.49	287	542	415	387	226
3.50 - 4.00	317	406	392	344	293
4.01 - 5.00	137	110	129	158	153
Not Reported	0	1	0	0	0
Total	855	1,281	1,126	977	698



Enrolled First-Time-In-College (FTIC) ACT Test Scores Fall Semesters 2016 – 2020



New FTIC Students ACT Test Score Averages by Gender

Gender	Fall 2016	Fall 2017	Fall 2018	Fall 2019	Fall 2020
Female	22.63	20.65	21.10	21.77	22.41
Male	23.44	21.14	21.63	22.23	22.48

New FTIC Students ACT Test Score Ranges

ACT Range	Fall 2016	Fall 2017	Fall 2018	Fall 2019	Fall 2020
9 - 12	0	0	0	0	0
13 - 16	4	38	32	14	7
17 - 20	142	395	217	151	92
21 - 24	184	277	236	228	164
25 - 28	90	75	79	76	67
29 - 32	44	24	9	18	14
33 - 36	3	0	3	0	1
Total	467	809	576	487	345



Enrolled First-Time-In-College (FTIC) SAT Scores Fall Semesters 2012 – 2016

SAT Category	Fall 2012	Fall 2013	Fall 2014	Fall 2015	Fall 2016
SAT2 AVG (SATMath+SATVerbal)	968	956	958	964	1018
SAT AVG (SATMath+SATVerbal+SATWriting)	1438	1420	1423	1437	1512

New FTIC Students SAT Test Score Averages by Gender

SAT Category	Fall	2012	Fall 2	2013	Fall 2014		Fall 2015		Fall 2016	
SAT Category	Female	Male	Female	Male	Female	Male	Female	Male	Female	Male
SAT AVG (SATMath+SATVerbal)	944.49	1003.99	930.42	995.48	937.34	985.69	941.63	1015.13	1004.49	1042.06
SAT AVG (SATMath+SATVerbal+SATWriting)	1414.83	1472.03	1394.00	1461.25	1407.63	1443.23	1408.53	1498.76	1499.80	1533.55

New FTIC Students New SAT Test Score Ranges Fall Semesters since 2017

New SAT Range	Fall 2017	Fall 2018	Fall 2019	Fall 2020
800 - 899	4	3	3	4
900 - 999	84	43	28	17
1000 - 1099	206	444	371	253
1100 - 1199	117	297	312	247
1200 - 1299	44	142	118	78
1300 - 1399	7	31	30	16
1400 - 1499	4	2	5	5
1500 - 1599	0	1	1	0
Total	466	963	868	620

Enrolled First-Time-In-College (FTIC) New SAT Scores

SAT Category	Fall 2017	Fall 2018	2019	2020
New SAT AVG (Since Fall 2017)	1078	1111	1116	1116

New FTIC Students New SAT Test Score Averages by Gender

	SAT Category	Fall	2017	Fall	2018	Fall 2019		Fall	Fall 2020	
	SAT Category	Female	Male	Female	Male	Female	Male	Female	Male	
N	lew SAT AVG (Since Fall 2017)	1072	1088	1102	1130	1111	1128	1114	1121	



New FTIC Students by Florida Counties (Fall 2020)

	Applied		Admitted		Enrolled
County	#	#	% Admittedof Applied	#	% Enrolled of Admitted
Alachua	51	9	17.65%	1	11.11%
Baker	3	0	0.00%	0	0.00%
Bay	21	5	23.81%	4	80.00%
Bradford	1	0	0.00%	0	0.00%
Brevard	58	10	17.24%	3	30.00%
Broward	683	200	29.28%	73	36.50%
Calhoun	2	2	100.0%	1	50.00%
Charlotte	8	1	12.50%	1	100.0%
Citrus	3	0	0.00%	0	0.00%
Clay	40	13	32.50%	6	46.15%
Collier	29	7	24.14%	2	28.57%
Columbia	12	7	58.33%	3	42.86%
Dixie	1	0	0.00%	0	0.00%
Duval	348	121	34.77%	60	49.59%
Escambia	52	16	30.77%	8	50.00%
Flagler	12	1	8.33%	1	100.0%
Franklin	2	0	0.00%	0	0.00%
Gadsden	58	17	29.31%	8	47.06%
Gilchrist	1	0	0.00%	0	0.00%
Gulf	1	0	0.00%	0	0.00%
Hamilton	2	1	50.00%	1	100.0%
Hardee	2	1	50.00%	1	100.0%
Hendry	4	1	25.00%	1	100.0%
Hernando	10	1	10.00%	0	0.00%
Highlands	9	4	44.44%	2	50.00%
Hillsborough	317	108	34.07%	48	44.44%
Indian River	15	2	13.33%	0	0.00%
Jackson	3	0	0.00%	0	0.00%
Jefferson	8	3	37.50%	3	100.0%
Lake	37	9	24.32%	4	44.44%
Lee	51	10	19.61%	4	40.00%
Leon	174	48	27.59%	22	45.83%



New FTIC Students by Florida Counties (Fall 2020, cont)

Country	Applied		Admitted		Enrolled
County	#	#	% Admittedof Applied	#	% Enrolled of Admitted
Levy	2	0	0.00%	0	0.00%
Liberty	1	0	0.00%	0	0.00%
Madison	5	3	60.00%	2	66.67%
Manatee	20	2	10.00%	2	100.0%
Marion	24	7	29.17%	3	42.86%
Martin	1	0	0.00%	0	0.00%
Miami Dade	482	115	23.86%	44	38.26%
Monroe	2	1	50.00%	1	100.0%
Nassau	6	2	33.33%	0	0.00%
Okaloosa	25	9	36.00%	6	66.67%
Okeechobee	3	1	33.33%	1	100.0%
Orange	385	127	32.99%	59	46.46%
Osceola	51	15	29.41%	5	33.33%
Palm Beach	262	85	32.44%	39	45.88%
Pasco	36	9	25.00%	4	44.44%
Pinellas	85	20	23.53%	9	45.00%
Polk	141	42	29.79%	17	40.48%
Putnam	9	3	33.33%	0	0.00%
Santa Rosa	20	6	30.00%	1	16.67%
Sarasota	16	2	12.50%	1	50.00%
Seminole	60	21	35.00%	7	33.33%
St. Johns	17	10	58.82%	3	30.00%
St. Lucie	54	12	22.22%	5	41.67%
Sumter	2	1	50.00%	0	0.00%
Taylor	5	2	40.00%	2	100.0%
Volusia	44	19	43.18%	11	57.89%
Wakulla	8	3	37.50%	3	100.0%
Walton	3	1	33.33%	1	100.0%
Washington	3	1	33.33%	0	0.00%
Non-Florida	3,769	1,165	30.91%	214	18.37%
Non-USA	32	5	15.63%	1	20.00%
Total	7,591	2,286	30.11%	698	30.53%



High School Code	High School Name	City	Admitted	Enrolled	% of Enrolled
000000	Non-Florida High School		1,133	209	0.18%
100035	Apopka High School	Apopka	12	2	0.17%
100040	De Soto County High School	Arcadia	1	0	0.00%
100055	Auburndale Senior High School	Auburndale	2	2	1.00%
100060	Avon Park High School	Avon Park	1	0	0.00%
100080	Baldwin Middle-Senior High Sch	Baldwin	1	0	0.00%
100085	Bartow Senior High School	Bartow	2	1	0.50%
100094	Impact Christian Academy	Jacksonville	1	0	0.00%
100100	Glades Central High School	Belle Glade	7	4	0.57%
100104	Polk Pre-Collegiate Academy	Auburndale	1	1	1.00%
100115	Blountstown High School	Blountstown	2	1	0.50%
100119	Boynton Beach Community Hs	Boynton Beach	4	2	0.50%
100122	Olympic Heights Community Hs	Boca Raton	4	1	0.25%
100131	Boca Raton Community High Sch	Boca Raton	1	0	0.00%
100136	Spanish River Community Hs	Boca Raton	2	2	1.00%
100150	Brandon High School	Brandon	6	2	0.33%
100161	Northview High School	Bratt	1	0	0.00%
100162	Lakewood Ranch High School	Bradenton	1	1	1.00%
100167	Southtech Academy	Boynton Beach	1	1	1.00%
100179	Img Academy	Bradenton	1	1	1.00%
100180	Windermere High School	Windermere	1	1	1.00%
100194	West Boca Raton Community Hs	Boca Raton	2	0	0.00%
100195	South Sumter High School	Bushnell	1	0	0.00%
100217	Mariner High School	Cape Coral	1	0	0.00%
100218	Cape Coral High School	Cape Coral	2	1	0.50%
100247	East Ridge High School	Clermont	2	1	0.50%
100255	Chipley High School	Chipley	1	0	0.00%
100263	Avant Garde Academy Of Broward	Hollywood	1	1	1.00%
100282	Cocoa High School	Cocoa	2	0	0.00%
100286	Cooper City High School	Cooper City	2	0	0.00%
100289	Coral Gables Senior Hs	Coral Gables	1	1	1.00%
100299	Coral Springs High School	Coral Springs	1	0	0.00%



High School Code	High School Name	City	Admitted	Enrolled	% of Enrolled
100301	J P Taravella High School	Coral Springs	5	1	0.20%
100310	Wakulla High School	Crawfordville	2	2	1.00%
100324	Atlantic Tech Center Magnet Hs	Coconut Creek	2	1	0.50%
100325	Crestview Senior High School	Crestview	1	1	1.00%
100328	Monarch High School	Coconut Creek	2	0	0.00%
100331	Space Coast Junior/Senior Hs	Cocoa	1	1	1.00%
100332	Coral Glades High School	Coral Springs	4	3	0.75%
100343	College Academy At Bcc	Davie	3	1	0.33%
100355	Mainland High School	Daytona Beach	9	8	0.89%
100380	Deerfield Beach High School	Deerfield Beach	8	6	0.75%
100393	Deland High School	Deland	3	2	0.67%
100420	Atlantic Community High School	Delray Beach	6	2	0.33%
100422	Pine Ridge High School	Deltona	1	0	0.00%
100424	Trinity Christian Academy	Deltona	1	0	0.00%
100436	Lake Region High School	Eagle Lake	3	2	0.67%
100444	Estero High School	Estero	1	1	1.00%
100445	Eustis High School	Eustis	1	0	0.00%
100460	Fernandina Beach High School	Fernandina Beach	2	0	0.00%
100469	Cardinal Gibbons High School	Fort Lauderdale	3	0	0.00%
100475	Saint Thomas Aquinas Hs	Fort Lauderdale	1	0	0.00%
100480	Dillard High School	Fort Lauderdale	14	6	0.43%
100490	Fort Lauderdale High School	Ft Lauderdale	10	6	0.60%
100494	Northeast High School	Oakland Park	4	2	0.50%
100496	Nova High School	Davie	11	4	0.36%
100497	Plantation High School	Plantation	10	5	0.50%
100498	Stranahan High School	Ft Lauderdale	10	5	0.50%
100513	North Fort Myers High School	North Ft Myers	1	0	0.00%
100520	Fort Pierce Central Hs	Ft Pierce	1	1	1.00%
100521	Fort Pierce Westwood Acad Prep	Fort Pierce	2	1	0.50%
100525	Lincoln Park Academy	Fort Pierce	1	0	0.00%
100532	Fort Walton Beach High School	Fort Walton Beach	1	1	1.00%
100543	Buchholz High School	Gainesville	2	0	0.00%



High School Code	High School Name	City	Admitted	Enrolled	% of Enrolled
100544	Eastside High School	Gainesville	1	0	0.00%
100545	Gainesville High School	Gainesville	2	0	0.00%
100555	P K Yonge School	Gainesville	3	1	0.33%
100560	J M Tate High School	Cantonment	1	1	1.00%
100573	Rock School	Gainesville	1	1	1.00%
100592	Fort White High School	Fort White	1	0	0.00%
100594	Dunbar High School	Fort Myers	2	1	0.50%
100620	Haines City High School	Haines City	3	0	0.00%
100636	Hallandale High School	Hallandale	5	2	0.40%
100646	Treasure Coast High School	Port St. Lucie	2	2	1.00%
100649	East Gadsden High School	Havana	6	3	0.50%
100664	Hialeah Miami Lakes Hs	Hialeah	2	1	0.50%
100666	American Senior High School	Hialeah	5	4	0.80%
100690	South Broward High School	Hollywood	5	0	0.00%
100691	Sheridan Hills Christian Sch	Hollywood	1	0	0.00%
100700	South Dade High School	Homestead	1	1	1.00%
100701	Homestead Senior High School	Homestead	2	1	0.50%
100729	Allen D Nease High School	Saint Augustine	2	0	0.00%
100730	Andrew Jackson Sr High School	Jacksonville	1	0	0.00%
100734	A Philip Randolph Acad Of Tech	Jacksonville	1	0	0.00%
100740	Bishop Kenny High School	Jacksonville	2	2	1.00%
100741	First Coast High School	Jacksonville	12	7	0.58%
100745	Bolles School	Jacksonville	3	2	0.67%
100752	Edward H White High School	Jacksonville	7	0	0.00%
100754	Englewood High School	Jacksonville	2	0	0.00%
100758	Terry Parker High School	Jacksonville	4	2	0.50%
100769	Mandarin High School	Jacksonville	2	2	1.00%
100775	Stanton College Prep School	Jacksonville	6	2	0.33%
100780	Paxon Sch For Advanced Studies	Jacksonville	23	13	0.57%
100783	Jean Ribault Sr High School	Jacksonville	9	5	0.56%
100785	Robert E Lee Senior Hs	Jacksonville	10	5	0.50%
100787	Sandalwood Senior High School	Jacksonville	5	4	0.80%



High School Code	High School Name	City	Admitted	Enrolled	% of Enrolled
100788	Trinity Christian Academy	Jacksonville	1	0	0.00%
100791	Douglas Anderson School Arts	Jacksonville	6	4	0.67%
100796	William M Raines Sr Hs 165	Jacksonville	6	3	0.50%
100798	Nathan B Forrest Senior Hs	Jacksonville	2	2	1.00%
100799	Samuel W Wolfson Senior Hs	Jacksonville	2	0	0.00%
100802	Frank H Peterson Acad Tech	Jacksonville	1	0	0.00%
100805	Hamilton County High School	Jasper	1	1	1.00%
100809	Bartram Trail High School	Jacksonville	1	0	0.00%
100825	Jupiter Community Senior Hs	Jupiter	1	1	1.00%
100838	Mater Acad Charter Mid/High Sc	Hialeah Gardens	1	1	1.00%
100842	Osceola County Sch For Arts	Kissimmee	2	0	0.00%
100845	Key West High School	Key West	1	1	1.00%
100847	Harmony High School	Harmony	1	1	1.00%
100856	Gateway High School	Kissimmee	2	0	0.00%
100860	Osceola High School	Kissimmee	3	1	0.33%
100861	Poinciana High School	Kissimmee	1	0	0.00%
100875	Columbia High School	Lake City	6	3	0.50%
100883	Lake Mary High School	Lake Mary	2	1	0.50%
100889	Lake Gibson Sr High School	Lakeland	1	1	1.00%
100894	George Jenkins High School	Lakeland	4	1	0.25%
100896	Mckeel Academy	Lakeland	1	1	1.00%
100897	Santa Fe Catholic High School	Lakeland	1	0	0.00%
100905	Lake Wales High School	Lake Wales	3	2	0.67%
100915	Lake Worth Community Hs	Lake Worth	3	0	0.00%
100916	Lake Worth Christian School	Boynton Beach	1	0	0.00%
100918	Santaluces Community High Sch	Lantana	3	2	0.67%
100925	Largo High School	Largo	1	1	1.00%
100927	Pinellas Park High School	Largo	1	0	0.00%
100928	Seminole Senior High School	Seminole	1	0	0.00%
100935	Tohopekaliga High School	Kissimmee	2	1	0.50%
100940	Leesburg High	Leesburg	1	0	0.00%
100942	Lehigh Senior High School	Lehigh Acres	1	0	0.00%



High School Code	High School Name	City	Admitted	Enrolled	% of Enrolled
100957	Newsome High School	Lithia	1	1	1.00%
100960	Lyman High School	Longwood	1	0	0.00%
100980	Madison County High School	Madison	3	2	0.67%
100991	Miami Lakes Educ Center	Miami Lakes	9	2	0.22%
101003	Holy Trinity Episcopal Academy	Melbourne	1	1	1.00%
101018	Melbourne Central Catholic Hs	Melbourne	1	1	1.00%
101032	Miami Country Day School	Miami	1	1	1.00%
101033	Merritt Island High School	Merritt Island	1	0	0.00%
101062	Miami Central Sr High School	Miami	2	1	0.50%
101064	Miami Edison Senior Hs	Miami	1	0	0.00%
101067	Miami Coral Park Senior Hs	Miami	1	0	0.00%
101068	Miami Jackson Senior Hs	Miami	3	0	0.00%
101069	Miami Killian Sr High School	Miami	2	0	0.00%
101073	Miami Norland Sr High School	Miami	10	4	0.40%
101085	Miami Northwestern Sr High Sch	Miami	2	0	0.00%
101087	Miami Southridge Senior High	Miami	4	3	0.75%
101089	Miami Sunset Sr High School	Miami	1	1	1.00%
101140	Miami Beach Senior High School	Miami Beach	1	1	1.00%
101147	Miami Springs Senior Hs	Miami Springs	3	1	0.33%
101152	Middleburg High School	Middleburg	2	1	0.50%
101154	Design & Architecture Sr High	Miami	1	0	0.00%
101165	Milton High School	Milton	3	0	0.00%
101172	Miramar High School	Miramar	22	7	0.32%
101179	School Advanced Studies/South	Miami	1	0	0.00%
101180	Jefferson County High School	Monticello	2	2	1.00%
101182	Robert Morgan Educational Cntr	Miami	7	2	0.29%
101184	William H Turner Tech Arts Hs	Miami	9	2	0.22%
101191	Barbara Goleman High School	Miami	1	1	1.00%
101199	Coral Reef Senior High School	Miami	8	4	0.50%
101205	Mulberry Senior High School	Mulberry	3	0	0.00%
101207	Barron Collier High School	Naples	1	0	0.00%
101215	Newberry High School	Newberry	1	0	0.00%



High School Code	High School Name City		Admitted	Enrolled	% of Enrolled
101219					
	River Ridge High School	New Port Richey	1	0	0.00%
101220	Gulf High School	New Port Richey	1	0	0.00%
101230	New Smyrna Beach High School	New Smyrna Beach	2	1	0.50%
101232	Niceville High School	Niceville	3	2	0.67%
101235	North Miami Senior High School	North Miami	4	2	0.50%
101236	North Miami Beach Senior Hs	North Miami Bch	4	3	0.75%
101248	Cypress Creek High School	Orlando	4	1	0.25%
101258	Forest High School	Ocala	1	1	1.00%
101259	Vanguard High School	Ocala	1	0	0.00%
101269	Miami Carol City Senior Hs	Miami	1	0	0.00%
101270	Okeechobee High School	Okeechobee	1	1	1.00%
101271	Monsignor Edward Pace Hs	Miami	2	1	0.50%
101274	Orange Park High School	Orange Park	1	1	1.00%
101279	Dr Phillips High School	Orlando	13	10	0.77%
101285	Bishop Moore High School	Orlando	1	0	0.00%
101287	Colonial High School	Orlando	3	0	0.00%
101290	Edgewater High School	Orlando	7	3	0.43%
101295	Jones High School	Orlando	23	12	0.52%
101297	Evans High School	Orlando	6	4	0.67%
101298	Oak Ridge High School	Orlando	3	0	0.00%
101303	Central Florida Christian Acad	Orlando	1	0	0.00%
101309	University High School	Orlando	3	3	1.00%
101310	William R Boone High School	Orlando	5	2	0.40%
101315	Oviedo High School	Oviedo	3	1	0.33%
101316	First Academy	Orlando	1	0	0.00%
101319	Pace High School	Pace	1	1	1.00%
101320	Pahokee Middle-Senior Hs	Pahokee	3	0	0.00%
101330	Palatka High School	Palatka	1	0	0.00%
101338	William T Dwyer High School	Palm Bch Gardens	3	1	0.33%
101341	Palm Beach Gardens High School	Palm Bch Gdns	11	6	0.55%
101348	Marjory Stoneman Douglas Hs	Parkland	2	1	0.50%
101357	A Crawford Mosley High School	Lynn Haven	3	2	0.67%



High School Code	High School Name	City	Admitted	Enrolled	% of Enrolled
101361	Rutherford High School	Panama City	2	2	1.00%
101365	Pensacola Catholic High School	Pensacola	1	1	1.00%
101371	Escambia High School	Pensacola	2	0	0.00%
101375	Pensacola High School	Pensacola	3	1	0.33%
101390	Booker T Washington Hs	Pensacola	5	2	0.40%
101405	Taylor County High School	Perry	2	2	1.00%
101413	South Plantation High School	Plantation	6	3	0.50%
101422	American Heritage Sch Plantatn	Plantation	3	0	0.00%
101423	Durant Senior High School	Plant City	6	2	0.33%
101424	Charles W Flanagan Hs	Pembroke Pines	4	0	0.00%
101430	Blanche Ely High School	Pompano Beach	15	5	0.33%
101433	Coconut Creek High School	Coconut Creek	2	1	0.50%
101434	Highlands Christian Academy	Pompano Beach	1	1	1.00%
101437	Spruce Creek High School	Port Orange	1	0	0.00%
101441	Port St Lucie High School	Port St Lucie	2	0	0.00%
101443	Atlantic High School	Port Orange	1	0	0.00%
101450	Charlotte High School	Punta Gorda	1	1	1.00%
101465	North Marion High School	Citra	1	0	0.00%
101466	Suncoast Community High School	Riviera Beach	10	5	0.50%
101468	Rockledge High School	Rockledge	1	0	0.00%
101470	Saint Augustine High School	Saint Augustine	1	1	1.00%
101485	Saint Cloud High School	Saint Cloud	1	0	0.00%
101493	Royal Palm Beach Community Hs	Royal Palm Beach	5	2	0.40%
101504	Canterbury School Of Florida	St Petersburg	1	0	0.00%
101505	Boca Ciega Senior High School	Gulfport	4	2	0.50%
101510	Gibbs Senior High School	St. Petersburg	4	1	0.25%
101514	Ridgeview High School	Orange Park	2	0	0.00%
101515	Lakewood High Sch Ctr For Adva	Saint Petersburg	1	0	0.00%
101516	Lakewood Senior High School	St Petersburg	2	1	0.50%
101525	Pembroke Pines Charter Hs	Pembroke Pines	3	1	0.33%
101528	Riverview Senior High School	Riverview	6	3	0.50%



High School Code	High School Name	City	Admitted	Enrolled	% of Enrolled
101530	Saint Petersburg Senior Hs	Saint Petersburg	2	2	1.00%
101536	Booker T Washington Senior Hs	Miami	2	0	0.00%
101542	St Lucie West Centennial Hs	Port St Lucie	4	1	0.25%
101545	Dr Michael M Krop Senior Hs	Miami	9	4	0.44%
101550	Pompano Beach High School	Pompano Beach	4	1	0.25%
101557	Crooms Academy Of Info Tech	Sanford	1	1	1.00%
101565	Seminole High School	Sanford	10	3	0.30%
101592	Bayside High School	Palm Bay	1	0	0.00%
101595	Sebring High School	Sebring	2	1	0.50%
101596	Armwood High School	Seffner	5	2	0.40%
101601	Pedro Menendez High School	Saint Augustine	4	1	0.25%
101608	Collegiate High School Nwfsc	Niceville	4	1	0.25%
101613	North Port High School	North Port	1	0	0.00%
101623	Miami Palmetto Senior Hs	Miami	1	0	0.00%
101641	Timber Creek High School	Orlando	3	0	0.00%
101646	Piper High School	Sunrise	13	5	0.38%
101650	Florida A And M University Hs	Tallahassee	1	0	0.00%
101652	Amos P Godby High School	Tallahassee	6	4	0.67%
101654	Lawton Chiles High School	Tallahassee	7	1	0.14%
101655	West Port High School	Ocala	4	2	0.50%
101656	Olympia High School	Orlando	6	3	0.50%
101663	James S Rickards High School	Tallahassee	12	5	0.42%
101665	Leon High School	Tallahassee	8	2	0.25%
101671	Lincoln High School	Tallahassee	14	8	0.57%
101676	Florida State University Sch	Tallahassee	5	3	0.60%
101692	Chamberlain High School	Tampa	2	1	0.50%
101705	Hillsborough High School	Tampa	5	3	0.60%
101710	Thomas Jefferson High School	Tampa	7	3	0.43%
101714	Braulio Alonso High School	Tampa	2	2	1.00%
101715	Jesuit High School	Tampa	2	2	1.00%
101718	Leto Comprehensive High School	Tampa	2	0	0.00%
101728	T R Robinson High School	Tampa	1	1	1.00%



High School Code	High School Name	City	Admitted	Enrolled	% of Enrolled
101731	Tampa Catholic High School	Tampa	1	1	1.00%
101732	Tampa Bay Technical Hs	Татра	14	4	0.29%
101738	Vivian Gaither High School	Tampa	2	2	1.00%
101739	East Lake High School	Tarpon Springs	2	1	0.50%
101750	Howard W Blake High School	Tampa	3	1	0.33%
101751	Paul R Wharton High School	Татра	6	3	0.50%
101752	Walter L Sickles High School	Татра	2	1	0.50%
101765	Middleton High School	Tampa	4	3	0.75%
101766	Manatee School For The Arts	Palmetto	2	2	1.00%
101771	Freedom High School	Tampa	2	0	0.00%
101772	Sarasota Military Academy	Sarasota	1	1	1.00%
101778	Bloomingdale Senior Hs	Valrico	4	2	0.50%
101795	Vero Beach Senior High School	Vero Beach	2	0	0.00%
101797	West Florida High School/Tech	Pensacola	4	2	0.50%
101798	Fleming Island High School	Orange Park	3	2	0.67%
101801	Freedom High School	Orlando	3	2	0.67%
101805	Hardee Senior High School	Wauchula	1	1	1.00%
101807	Everglades High School	Miramar	10	5	0.50%
101812	Wesley Chapel High School	Wesley Chapel	2	1	0.50%
101817	Mcarthur High School	Hollywood	2	1	0.50%
101820	Palm Beach Lakes Community Hs	West Palm Beach	5	4	0.80%
101822	Alexander W Dreyfoos Jr School	West Palm Beach	3	1	0.33%
101835	Cardinal Newman High School	West Palm Beach	1	0	0.00%
101842	Cypress Bay High School	Weston	1	0	0.00%
101844	Palm Beach Central High School	Wellington	4	2	0.50%
101872	Palmetto Ridge High School	Naples	2	2	1.00%
101873	Golden Gate High School	Naples	2	0	0.00%
101880	East Bay High School	Gibsonton	7	4	0.57%
101885	West Orange High School	Winter Garden	5	3	0.60%
101890	Winter Haven High School	Winter Haven	3	0	0.00%
101902	Winter Park High School	Winter Park	4	3	0.75%



High School Code	High School Name	City	Admitted	Enrolled	% of Enrolled
101906	Polk Comm Coll Collegiate Hs	Winter Haven	8	3	0.38%
101922	St Petersburg Collegiate Hs	St Petersburg	1	1	1.00%
101923	Park Vista Community Hs	Lake Worth	2	1	0.50%
101979	Ocoee High School	Ocoee	18	10	0.56%
101981	Paul J Hagerty High School	Oviedo	3	1	0.33%
101994	Seminole Ridge High School	City Of Westlake	3	2	0.67%
101997	Ridge Community High Sch	Davenport	3	2	0.67%
102007	Matanzas High School	Palm Coast	1	1	1.00%
102026	Shorecrest Preparatory School	St Petersburg	1	0	0.00%
102029	East Lee County High Sch	Lehigh Acres	1	0	0.00%
102059	Richard Spoto High School	Riverview	5	2	0.40%
102061	Dr Earl J Lennard Hs	Ruskin	5	3	0.60%
102070	Viera High School	Viera	1	0	0.00%
102075	Chain Of Lakes Collegiate Hs	Winter Haven	1	1	1.00%
102104	Liberty High School	Kissimmee	1	0	0.00%
102127	Wekiva High School	Apopka	4	0	0.00%
102152	Mater Performing Arts Academy	Hialeah Gardens	1	0	0.00%
102179	Darnell-Cookman Middle/High	Jacksonville	6	3	0.50%
102181	West Broward High School	Pembroke Pines	4	1	0.25%
102182	Tenoroc High School	Lakeland	1	0	0.00%
102192	George M Steinbrenner High Sch	Lutz	1	0	0.00%
102193	Strawberry Crest High School	Dover	3	1	0.33%
102196	East River High School	Orlando	3	1	0.33%
102199	Lake Nona High School	Orlando	4	3	0.75%
102221	Alonzo & Tracy Mourning Sr Hs	Miami	2	2	1.00%
102229	Law Enforcement Officers	Miami	6	2	0.33%
102248	Heritage High School	Palm Bay	1	0	0.00%
102285	Oakleaf High School	Orange Park	4	2	0.50%
102296	University High School	Orange City	1	0	0.00%
102308	Creekside High School	St Johns	1	0	0.00%
102320	Atlantic Coast High School	Jacksonville	5	3	0.60%



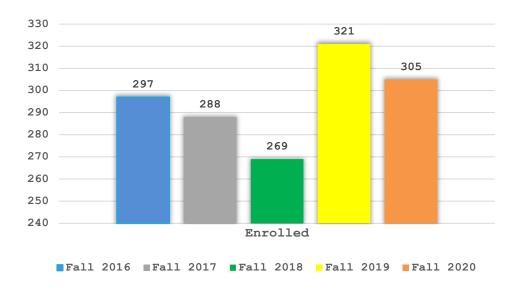
High School Code	High School Name	City	Admitted	Enrolled	% of Enrolled
102335	Medical Acd Sci/Tech-Homestead	Homestead	5	0	0.00%
102341	Edison Collegiate Hs Lee Cmps	Fort Myers	1	1	1.00%
102387	Somerset Acdmy-Central Miramar	Miramar	2	0	0.00%
102432	Arthur Polly Mays Conservatory	Miami	1	0	0.00%
102479	Centennial School	Cutler Bay	1	0	0.00%
102581	Lake Minneola High School	Minneola	2	0	0.00%
102597	Q I Roberts Jr-Sr High School	Florahome	2	0	0.00%
102601	Sheridan Technical High School	Fort Lauderdale	1	0	0.00%
102607	Mast At Fiu Biscayne Bay Cmps	North Miami	1	1	1.00%
102609	Biotech At Richmond Heights	Miami	2	0	0.00%
102620	Crossroad Academy Charter Busi	Quincy	5	4	0.80%
999999	Unknown	-	55	10	0.18%
Total			2,286	698	0.31%

New Junior College Transfer Students Fall Semesters 2016 – 2020

Category	Fall 2016	Fall 2017	Fall 2018	Fall 2019	Fall 2020
Applied	683	732	704	808	742
Admitted	401	398	406	464	432
Admitted W AA/AS	242	223	239	264	264
Enrolled	297	288	269	321	305
Enrolled W AA/AS	208	178	188	202	207



New Junior College Transfer Students Enrollments Data Fall Semesters 2016 - 2020



New Enrolled Transfer Students by Last Institution (Fall 2020 Top 10)

Institution Name	Number
Tallahassee Community College	141
Valencia College	22
Broward College	20
Chipola College	14
Hillsborough Community College	14
Miami Dade College	13
Florida State College At Jacksonville	10
Santa Fe College	9
Palm Beach State College	8
Indian River State College	7
Florida Gateway College	7
Polk State College	6

