

Florida A & M University 2018-2019 Fact Book

Degrees Awarded



Florida A&M University

Degree Offerings

Associate of Arts Bachelor of Science/Arts Specialist Master of Science Professional Doctoral Research Doctoral

Schools and Colleges

School of Allied Health Sciences School of Architecture and Engineering Technology College of Science and Technology College of Social Sciences, Arts and Humanities School of Business and Industry College of Education College of Agriculture and Food Sciences School of the Environment FAMU/FSU College of Engineering School of Journalism and Graphic Communication College of Law School of Nursing College of Pharmacy and Pharmaceutical Sciences

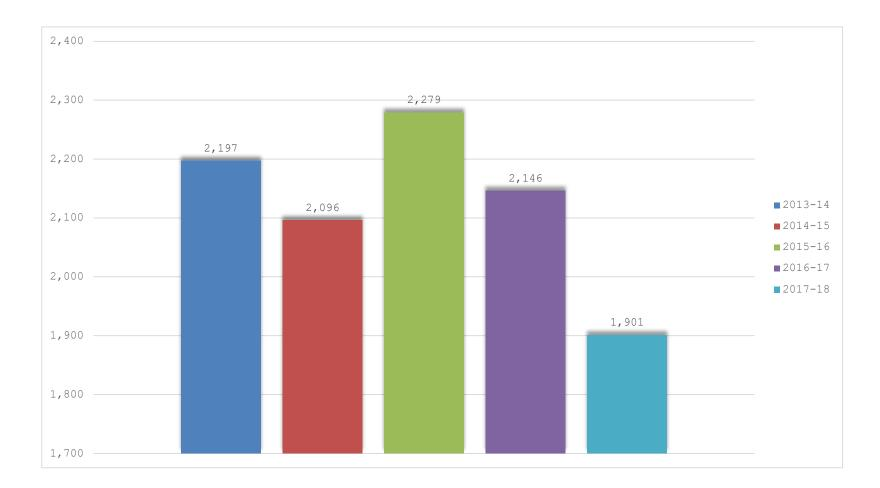


Degrees Awarded (2007-08 through 2017-18)

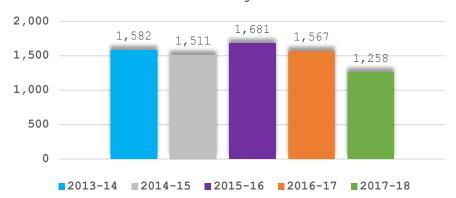
Degree	2007-08	2008-09	2009-10	2010-11	2011-12	2012-13	2013-14	2014-15	2015-16	2016-17	2017-18
Bachelor	1,496	1,443	1,249	1,304	1,470	1,489	1,582	1,511	1,681	1,567	1,258
Master	245	271	341	294	270	274	277	231	272	252	303
Research Doctoral	11	19	16	22	23	23	23	21	20	22	25
Doc of Physical Therapy	N/A	11	14	13	21	23	28	30	36	27	19
First Professional	272	276	285	299	287	355	284	302	270	278	296
Specialist	9	5	7	4	6	3	3	1	N/A	N/A	N/A
Total	2,033	2,025	1,912	1,936	2,077	2,167	2,197	2,096	2,279	2,146	1,901



Degrees Awarded (2013-14 through 2017-18)

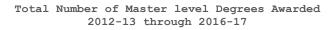


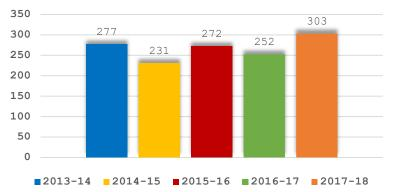




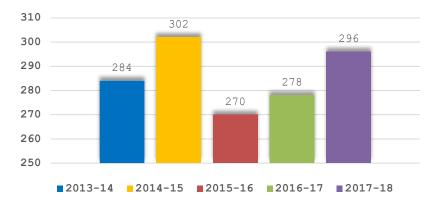
Degrees Awarded by Degree Type (2013-14 through 2017-18)

Total Number of Bachelor level Degrees Awarded 2013-14 through 2017-18

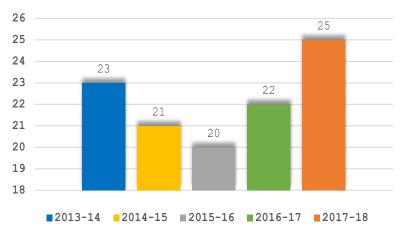




Total Number of Professional level Degrees Awarded 2012-13 through 2016-17



Total Number of Doctoral level Degrees Awarded 2012-13 through 2016-17





School	Ва	achelo	r		aster		Researe			Doc o Th	f Phys ierapy		First P				Total	
	Female	Male	Total	Female	Male	Total	Female	Male	Total	Female	Male	Total	Female	Male	Total	Female	Male	Total
College of Agriculture and Food Sciences	18	7	25	4	5	9	0	0	0	0	0	0	0	0	0	22	12	34
College of Education	13	16	29	15	8	23	3	3	6	0	0	0	0	0	0	31	27	58
College of Engineering	4	12	16	1	8	9	0	2	2	0	0	0	0	0	0	5	22	27
College of Law	0	0	0	0	0	0	0	0	0	0	0	0	75	52	127	75	52	127
College of Pharmacy and Pharmaceutical Sciences	0	0	0	37	8	45	9	3	12	0	0	0	116	53	169	162	64	226
College of Science and Technology	64	31	95	4	7	11	0	0	0	0	0	0	0	0	0	68	38	106
College of Social Sciences, Arts and Humanities	387	179	566	65	21	86	0	0	0	0	0	0	0	0	0	452	200	652
School of Allied Health Sciences	163	27	190	28	7	35	0	0	0	13	6	19	0	0	0	204	40	244
School of Architecture and Engineering	14	25	39	7	7	14	0	0	0	0	0	0	0	0	0	21	32	53
School of Business and Industry	60	41	101	31	27	58	0	0	0	0	0	0	0	0	0	91	68	159
School of Journalism and Graphic Communication	74	27	101	0	0	0	0	0	0	0	0	0	0	0	0	74	27	101
School of Nursing	74	10	84	7	1	8	0	0	0	0	0	0	0	0	0	81	11	92
School of the Environment	5	7	12	2	3	5	3	2	5	0	0	0	0	0	0	10	12	22
Total	876	382	1,258	201	102	303	15	10	25	13	6	19	191	105	296	1,296	605	1,901

Degrees Awarded by Schools and Colleges (2017-18)



Degrees Awarded by Schools and Colleges (2016-17)

School	В	achelor		Ν	laster		Resear	ch Doo	ctoral	Doc o Th	f Phys nerapy	ical	First P	rofess	ional		Total	
	Female	Male	Total	Female	Male	Total	Female	Male	Total	Female	Male	Total	Female	Male	Total	Female	Male	Total
College of Agriculture and Food Sciences	14	16	30	2	3	5	0	0	0	0	0	0	0	0	0	16	19	35
College of Education	16	15	31	11	8	19	2	0	2	0	0	0	0	0	0	29	23	52
College of Engineering	7	26	33	2	7	9	3	1	4	0	0	0	0	0	0	12	34	46
College of Law	0	0	0	0	0	0	0	0	0	0	0	0	63	43	106	63	43	106
College of Pharmacy and Pharmaceutical Sciences	0	0	0	37	9	46	8	6	14	0	0	0	120	52	172	165	67	232
College of Science and Technology	88	46	134	5	1	6	0	0	0	0	0	0	0	0	0	93	47	140
College of Social Sciences, Arts and Humanities	479	275	754	51	21	72	0	0	0	0	0	0	0	0	0	530	296	826
School of Allied Health Sciences	208	46	254	28	1	29	0	0	0	14	13	27	0	0	0	250	60	310
School of Architecture and Engineering	9	26	35	4	6	10	0	0	0	0	0	0	0	0	0	13	32	45
School of Business and Industry	89	72	161	31	18	49	0	0	0	0	0	0	0	0	0	120	90	210
School of Journalism and Graphic Communication	43	8	51	0	0	0	0	0	0	0	0	0	0	0	0	43	8	51
School of Nursing	66	6	72	4	0	4	0	0	0	0	0	0	0	0	0	70	6	76
School of the Environment	4	3	7	2	1	3	1	1	2	0	0	0	0	0	0	7	5	12
Total	1,023	539	1,562	177	75	252	14	8	22	14	13	27	183	95	278	1,411	730	2,141



School		Bachelor			Master		Resea	rch Doo	ctoral		of Physi Therapy	ical	First	Profess	ional		Total	
	Female	Male	Total	Female	Male	Total	Female	Male	Total	Female	Male	Total	Female	Male	Total	Female	Male	Total
College of Agriculture and Food Sciences	24	18	42	5	3	8	0	0	0	0	0	0	0	0	0	29	21	50
College of Education	36	15	51	15	4	19	5	0	5	0	0	0	0	0	0	56	19	75
College of Engineering	19	26	45	0	4	4	0	2	2	0	0	0	0	0	0	19	32	51
College of Law	0	0	0	0	0	0	0	0	0	0	0	0	68	47	115	68	47	115
College of Pharmacy and Pharmaceutical Sciences	0	0	0	20	9	29	7	2	9	0	0	0	111	44	155	138	55	193
College of Science and Technology	81	51	132	8	6	14	0	1	1	0	0	0	0	0	0	89	58	147
College of Social Sciences, Arts and Humanities	447	253	700	54	22	76	0	0	0	0	0	0	0	0	0	501	275	776
School of Allied Health Sciences	235	92	327	31	6	37	0	0	0	24	12	36	0	0	0	290	110	400
School of Architecture and Engineering	22	43	65	13	21	34	0	0	0	0	0	0	0	0	0	35	64	99
School of Business and Industry	85	90	175	26	20	46	0	0	0	0	0	0	0	0	0	111	110	221
School of Journalism and Graphic Communication	42	17	59	0	0	0	0	0	0	0	0	0	0	0	0	42	17	59
School of Nursing	73	6	79	3	0	3	0	0	0	0	0	0	0	0	0	76	6	82
School of the Environment	4	2	6	2	0	2	2	1	3	0	0	0	0	0	0	8	3	11
Total	1,068	613	1,681	177	95	272	14	6	20	24	12	36	179	91	270	1,462	817	2,279

Degrees Awarded by Schools and Colleges (2015-16)



Degrees Awarded by Schools and Colleges (2014-15)

School	Ba	chelor	r	N	laster		Resear	ch Doo	toral		f Phys nerapy		First P	rofessi	ional	Speci	alist		Total	
	Female	Male	Total	Female	Male	Total	Female	Male	Total	Female	Male	Total	Female	Male	Total	Female	Total	Female	Male	Total
College of Agriculture and Food Sciences	33	20	53	2	2	4	0	0	0	0	0	0	0	0	0	0	0	35	22	57
College of Education	34	10	44	16	4	20	4	1	5	0	0	0	0	0	0	0	0	54	15	69
College of Engineering	6	18	24	0	2	2	0	1	1	0	0	0	0	0	0	0	0	6	21	27
College of Law	0	0	0	0	0	0	0	0	0	0	0	0	86	66	152	0	0	86	66	152
College of Pharmacy and Pharmaceutical Sciences	0	0	0	18	4	22	10	1	11	0	0	0	102	48	150	0	0	130	53	183
College of Science and Technology	66	61	127	7	4	11	2	1	3	0	0	0	0	0	0	0	0	75	66	141
College of Social Sciences, Arts and Humanities	322	212	534	44	20	64	0	0	0	0	0	0	0	0	0	1	1	367	232	599
School of Allied Health Sciences	218	80	298	29	6	35	0	0	0	20	10	30	0	0	0	0	0	267	96	363
School of Architecture and Engineering	15	23	38	7	8	15	0	0	0	0	0	0	0	0	0	0	0	22	31	53
School of Business and Industry	112	101	213	21	26	47	0	0	0	0	0	0	0	0	0	0	0	133	127	260
School of Journalism and Graphic Communication	65	36	101	0	0	0	0	0	0	0	0	0	0	0	0	0	0	65	36	101
School of Nursing	69	6	75	11	0	11	0	0	0	0	0	0	0	0	0	0	0	80	6	86
School of the Environment	1	3	4	0	0	0	1	0	1	0	0	0	0	0	0	0	0	2	3	5
Total	941	570	1,511	155	76	231	17	4	21	20	10	30	188	114	302	1	1	1,322	774	2,096



Degrees Awarded by Schools and Colleges (2013-14)

School	Ba	acheloi	r	N	laster		Resear	ch Doc	toral		of Physi nerapy	cal	First P	rofessi	onal	Sp	ecialis	t		Total	
	Female	Male	Total	Female	Male	Total	Female	Male	Total	Female	Male	Total	Female	Male	Total	Female	Male	Total	Female	Male	Total
College of Agriculture and Food Sciences	21	12	33	12	1	13	0	0	0	0	0	0	0	0	0	0	0	0	33	13	46
College of Education	52	20	72	22	10	32	3	1	4	0	0	0	0	0	0	0	0	0	77	31	108
College of Engineering	10	24	34	3	0	3	0	0	0	0	0	0	0	0	0	0	0	0	13	24	37
College of Law	0	0	0	0	0	0	0	0	0	0	0	0	93	83	176	0	0	0	93	83	176
College of Pharmacy and Pharmaceutical Sciences	0	0	0	13	8	21	7	7	14	0	0	0	74	34	108	0	0	0	94	49	143
College of Science and Technology	94	56	150	8	7	15	0	4	4	0	0	0	0	0	0	0	0	0	102	67	169
College of Social Sciences, Arts and Humanities	353	214	567	47	22	69	0	0	0	0	0	0	0	0	0	1	2	3	401	238	639
School of Allied Health Sciences	179	62	241	22	5	27	0	0	0	15	13	28	0	0	0	0	0	0	216	80	296
School of Architecture and Engineering Technology	26	67	93	4	8	12	0	0	0	0	0	0	0	0	0	0	0	0	30	75	105
School of Business and Industry	92	101	193	44	30	74	0	0	0	0	0	0	0	0	0	0	0	0	136	131	267
School of Journalism and Graphic Communication	80	45	125	1	1	2	0	0	0	0	0	0	0	0	0	0	0	0	81	46	127
School of Nursing	65	8	73	9	0	9	0	0	0	0	0	0	0	0	0	0	0	0	74	8	82
School of the Environment	0	1	1	0	0	0	1	0	1	0	0	0	0	0	0	0	0	0	1	1	2
Total	972	610	1,582	185	92	277	11	12	23	15	13	28	167	117	284	1	2	3	1,351	846	2,197



Degrees Awarded by Schools and Colleges (2012-13)

Schools / Colleges	В	achelo	r	м	aster		Resear	ch Doo	ctoral		f Phys herapy		First P	rofess	ional	Specia	alist		Total	
Concess / Concess	Female	Male	Total	Female	Male	Total	Female	Male	Total				Female	Male	Total	Female	Total	Female	Male	Total
College of Agriculture and Food Sciences	18	10	28	4	1	5	0	0	0	0	0	0	0	0	0	0	0	22	11	33
College of Education	38	11	49	17	8	25	2	5	7	0	0	0	0	0	0	0	0	57	24	81
College of Engineering	4	29	33	3	2	5	1	1	2	0	0	0	0	0	0	0	0	8	32	40
College of Law	0	0	0	0	0	0	0	0	0	0	0	0	119	105	224	0	0	119	105	224
College of Pharmacy and Pharmaceutical Sciences	0	0	0	18	5	23	4	1	5	0	0	0	99	32	131	0	0	121	38	159
College of Science and Technology	79	49	128	10	7	17	0	0	0	0	0	0	0	0	0	0	0	89	56	145
College of Social Sciences, Arts and Humanities	344	197	541	60	26	86	0	0	0	0	0	0	0	0	0	3	3	407	223	630
School of Allied Health Sciences	168	47	215	22	5	27	0	0	0	16	7	23	0	0	0	0	0	206	59	265
School of Architecture and Engineering Technology	23	75	98	7	14	21	0	0	0	0	0	0	0	0	0	0	0	30	89	119
School of Business and Industry	88	107	195	30	16	46	0	0	0	0	0	0	0	0	0	0	0	118	123	241
School of Journalism and Graphic Communication	75	40	115	4	2	6	0	0	0	0	0	0	0	0	0	0	0	79	42	121
School of Nursing	76	9	85	9	1	10	0	0	0	0	0	0	0	0	0	0	0	85	10	95
School of the Environment	0	2	2	2	1	3	7	2	9	0	0	0	0	0	0	0	0	9	5	14
Total	913	576	1,489	186	88	274	14	9	23	16	7	23	218	137	355	3	3	1,350	817	2,167



Degrees Awarded by Schools and Colleges (2011-12)

	В	achelor		Γ	/laster		Professi	onal Do	octoral	Resear	rch Doc	toral	Sp	ecialist	t		Total	
School/College	Female	Mole	Total	Female	Male	Total	Female	Male	Total	Female	Mole	Total	Fomolo	Male	Total	Female	Mole	Total
School/College	remale	Male	Total	remale	wale	Total	remale	wale	Total	remale	Male	Total	Female	wale	Total	remale	Male	Total
Allied Health	154	42	196	9	2	11	18	3	21	0	0	0	0	0	0	181	47	228
Architecture	12	33	45	7	15	22	0	0	0	0	0	0	0	0	0	19	48	67
Arts & Sciences	408	239	648	88	31	119	0	0	0	0	2	2	5	1	6	501	273	775
Business & Industry	112	92	204	22	16	38	0	0	0	0	0	0	0	0	0	134	108	242
Agri. & Food	25	51	76	4	1	5	0	0	0	0	0	0	0	0	0	29	52	81
Education	37	13	50	19	15	34	0	0	0	6	0	6	0	0	0	62	28	90
Environmental Sciences	0	0	0	1	1	2	0	0	0	3	0	3	0	0	0	4	1	5
FAMU/FSU Engineering	8	23	31	6	7	13	0	0	0	0	1	1	0	0	0	14	31	45
Journalism	87	44	131	2	0	2	0	0	0	0	0	0	0	0	0	89	44	133
Law	0	0	0	0	0	0	82	70	152	0	0	0	0	0	0	82	70	152
Nursing	86	3	89	6	0	6	0	0	0	0	0	0	0	0	0	92	3	95
Pharmacy	0	0	0	14	4	18	87	48	135	6	5	11	0	0	0	107	57	164
Total	929	540	1,470	178	92	270	187	121	308	15	8	23	5	1	6	1,314	762	2,077



Degrees Awarded by Schools and Colleges (2010-11)

	Ba	achelor		N	laster		Professi	ional Do	octoral	Resear	ch Doc	toral	Sp	ecialist	t		Total	
School/College	Female	Male	Total	Female	Male	Total	Female	Male	Total	Female	Male	Total	Female	Male	Total	Female	Male	Total
Allied Health	138	47	185	18	8	26	5	8	13	0	0	0	0	0	0	161	63	224
Architecture	13	34	47	2	11	13	0	0	0	0	0	0	0	0	0	15	45	60
Arts & Sciences	336	216	552	89	43	132	0	0	0	1	0	1	3	1	4	429	260	689
Business & Industry	103	86	189	33	17	50	0	0	0	0	0	0	0	0	0	136	103	239
Agri. & Food	15	42	57	1	4	5	0	0	0	1	1	2	0	0	0	17	47	64
Education	41	17	58	28	14	42	0	0	0	2	1	3	0	0	0	71	32	103
Environmental Sciences	2	0	2	2	1	3	0	0	0	1	1	2	0	0	0	5	2	7
FAMU/FSU Engineering	5	27	32	2	3	5	0	0	0	0	4	4	0	0	0	7	34	41
Journalism	68	43	111	1	0	1	0	0	0	0	0	0	0	0	0	69	43	112
Law	0	0	0	0	0	0	99	61	160	0	0	0	0	0	0	99	61	160
Nursing	67	4	71	3	1	4	0	0	0	0	0	0	0	0	0	70	5	75
Pharmacy	0	0	0	8	5	13	86	53	139	4	6	10	0	0	0	98	64	162
Total	788	516	1,304	187	107	294	190	122	312	9	13	22	3	1	4	1,177	759	1,936



School	Degree	CIP	Program	2013-14	2014-15	2015-16	2016-17	2017-18
College of Social	Bachelor	050201	African-American/Black Studies	3	4	3	4	0
Sciences,			Spanish Language and Literature	3	0	0	0	0
Arts and Humanities		230101	English Language and Literature, General	26	18	17	12	8
		300000	Interdisciplinary Studies	0	38	201	318	231
		389999	Philosophy and Religious Studies, Other	7	9	5	10	0
		420101	Psychology, General	109	82	85	94	65
		430104	Criminal Justice/Safety Studies	194	178		103	
			Social Work	73	80	77	67	58
		451001	Political Science and Government, General	67	47	61	51	53
		451101	Sociology	31	44	28	17	27
		500501	Drama and Dramatics/Theatre Arts, General	17	10	12	5	11
		500702	Fine/Studio Arts, General	4	6	0	7	2
		500901	Music, General	19	15	16	18	12
		500910	Jazz/Jazz Studies	1	0	0	0	0
		540101	History, General	14	13	15	10	5
	Master	422802	Community Psychology	5	8	19	11	18
		440701	Social Work	15	12	9	16	19
		450101	Social Sciences, General	49	44	48	45	49
	Specialist	422805	School Psychology	3	1	0	0	0
	Total		Total	640	609	724	788	652
College of Science and	Bachelor	110101	Computer and Information Sciences, General	32	26	15	21	9
Technology			Information Technology	12	17	22		
			Biology/Biological Sciences, General	83	65		85	
			Mathematics, General	6			6	2
			Chemistry, General	12	8		-	
			Physics, General	5	3	3	0	1
	Master		Computer and Information Sciences, General	7	3			5
			Biology/Biological Sciences, General	3	6			4
			Chemistry, General	4	2			
			Physics, General	1	0			1
	Research Doctoral		Physics, General	4	3		0	0
	Total		Total	169	141	147	140	106
School of Journalism	Bachelor	090401	Journalism	51	33	64	46	42
and			Public Relations/Image Management	37	45	39	38	38
Graphic			Graphic Design	37	23	20	13	21
Communication	Master		Journalism	2	0	0	0	0
	Total		Total	127	101	123	97	101



School	Degree	CIP	Program	2013-14	2014-15	2015-16	2016-17	2017-18
College of Education	Bachelor	131202	Elementary Education and Teaching	39	22	18	8	4
		131210	Early Childhood Education and Teaching	3	4	7	3	2
		131303	Business Teacher Education	13	0	0	0	0
		131305	English/Language Arts Teacher Education	0	1	1	0	4
		131311	Mathematics Teacher Education	1	0	0	1	3
		131312	Music Teacher Education	4	0	4	2	0
		131314	Physical Education Teaching and Coaching	11	1	0	0	0
		131317	Social Science Teacher Education	0	2	0	0	1
		131320	Trade and Industrial Teacher Education	0	0	0	1	0
		310501	Health, Physical Education/Fitness	0	4	9	11	15
	Master	130301	Curriculum and Instruction	0	0	4	3	6
		130401	Educational Leadership and Administration, General	12	4	2	0	0
		131199	Student Counseling and Personnel Services, Other	11	5	7	7	6
		310504	Sport Business Management	9	11	6	9	11
	Research Doctoral	130401	Educational Leadership and Administration, General	4	5	5	2	6
	Total		Total	107	59	63	47	58
School of Business and	Bachelor							
Industry		450601	Economics, General	20	9	19	10	3
		520201	Business Administration and Management, General	133	159	127	111	75
		520301	Accounting	40	45	29	41	23
	Master	520201	Business Administration and Management, General	74	47	46	49	58
	Total		Total	267	260	221	211	159
College of Pharmacy and Pharmaceutical	Master							
Sciences		512099	Pharmacy, Pharmaceutical Sciences, and Administrat	2	0	0	0	0
			Public Health, General	19	22	29	46	45
	Research Doctoral		Pharmacy, Pharmaceutical Sciences, and Administrat	12				7
			Public Health, General	2	6	6	4	5
	First Professional		Pharmacy	108	150	155	172	169
	Total		Total	143	183	193	232	226



School	Degree	CIP	Program	2013-14	2014-15	2015-16	2016-17	2017-18
School of Allied	Bachelor	510000	Health Services/Allied Health/Health Sciences, Gen	143	189	206	162	126
Health		510701	Health/Health Care Administration/Management	58	67	64	53	35
Sciences		510706	Health Information/Medical Records Administration/	26	21	30	27	14
		510908	Respiratory Care Therapy/Therapist	14	21	27	13	15
	Master	510701	Health/Health Care Administration/Management	5	8	4	3	10
		512306	Occupational Therapy/Therapist	22	27	33	26	25
	Doc of Physical Therapy	512308	Physical Therapy/Therapist	28	30	36	27	19
	Total	Total	Total	296	363	400	311	244
School of Nursing	Bachelor	513801	Registered Nursing/Registered Nurse	73	75	79	72	84
	Master	513801	Registered Nursing/Registered Nurse	9	11	3	4	8
	Total		Total	82	86	82	76	92
School of the	Bachelor	30103	Environmental Studies	0	2	2	3	8
Environment		30104	Environmental Science	1	2	4	4	4
	Master	30104	Environmental Science	0	0	2	3	5
	Research Doctoral	30104	Environmental Science	1	1	3	2	5
	Total		Total	2	5	11	12	22
College of Agriculture	Bachelor	10000	Agriculture, General	26	33	27	16	11
and		10102	Agribusiness/Agricultural Business Operations	7	16	10	11	7
Food Sciences		11001	Food Sciences and Technology	0	0	0	0	3
		140301	Agricultural Engineering	0	4	5	3	4
	Master	10000	Agriculture, General	13	4	8	5	9
	Total		Total	46	57	50	35	34



School	Degree	CIP	Program	2013-14	2014-15	2015-16	2016-17	2017-18
School of Architecture and	Bachelor	040201	Architecture	62	19	40	19	25
Engineering		150201	Civil Engineering Technology/Technician	2	0	0	0	0
Technology		150303	Electrical, Electronic and Communications Engineer	14	6	8	7	9
		151001	Construction Engineering Technology/Technician	15	13	17	9	5
	Master	040201	Architecture	12	15	34	10	14
	Total		Total	105	53	99	45	53
College of	Bachelor	140701	Chemical Engineering	5	1	6	5	3
Engineering		140801	Civil Engineering, General	10	6	10	4	3
		140901	Computer Engineering, General	3	5	6	8	4
		141001	Electrical and Electronics Engineering	10	3	11	6	2
		141901	Mechanical Engineering	5	2	7	7	2
		143501	Industrial Engineering		7	5	3	2
	Master 140501 BioEngineering and Biomedical Engineering		0	0	0	1	0	
		140701	Chemical Engineering	1	0	0	1	0
		140801	Civil Engineering, General	1	0	0	0	2
		141001	Electrical and Electronics Engineering	1	0	0	3	2
		141901	Mechanical Engineering	0	1	1	2	1
		143501	Industrial Engineering	0	1	3	2	4
	Research Doctoral	140801	Civil Engineering, General	0	1	0	2	0
		141001	Electrical and Electronics Engineering	0	0	2	0	1
		141901	Mechanical Engineering	0	0	0	1	0
		143501	Industrial Engineering	0	0	0	1	1
	Total		Total	37	27	51	46	27
College of Law	First Professional	220101	Law	176	152	115	106	127
	Total		Total	176	152	115	106	127
Total	Total		Total	2,197	2,096	2,279	2,146	1,901



Degree Level	Program CIP	Program Name	2008-09	2009-10	2010-11	2011-12	2012-13
College o	of Science &	& Technology					
Bachelor	110101	Computer and Information Sciences, General	26	16	27	17	25
Bachelor	110103	Information Technology	0	0	0	1	3
Bachelor	260101	Biology/Biological Sciences, General	51	50	49	66	82
Bachelor	270101	Mathematics, General	5	3	4	7	7
Bachelor	400501	Chemistry, General	17	8	10	9	7
Bachelor	400801	Physics, General	4	2	5	3	4
Master	110101	Computer and Information Sciences, General	4	2	6	5	8
Master	260101	Biology/Biological Sciences, General	3	3	1	8	2
Master	400501	Chemistry, General	7	7	7	6	7
Master	400801	Physics, General	2	2	1	1	0
Doctoral	400801	Physics, General	0	1	1	2	0

TOTAL	119	94	111	125	145



Degree Level	Program CIP	Program Name	2008-09	2009-10	2010-11	2011-12	2012-13
College of	of Social S	Sciences, Arts & Humanities					
Bachelor	050201	African-American Studies/Black Studies	2	4	2	3	4
Bachelor	160901	French Language and Literature	1	0	0	3	1
Bachelor	160905	Spanish Language and Literature	7	1	5	4	6
Bachelor	230101	English Language and Literature, General	19	24	18	20	16
Bachelor	389999	Philosophy & Religious Studies, Other	5	7	8	9	11
Bachelor	420101	Psychology, General	79	88	77	104	99
Bachelor	430104	Criminal Justice/Safety Studies	139	120	145	165	179
Bachelor	440701	Social Work	30	42	38	61	74
Bachelor	451001	Political Science & Government, General	62	71	63	69	73
Bachelor	451101	Sociology	21	17	30	22	29
Bachelor	500501	Drama and Dramatics/Theatre Arts, General	10	10	13	15	14
Bachelor	500702	Fine/Studio Arts	1	3	3	4	4
Bachelor	500901	Music, General	0	4	3	12	23
Bachelor	500903	Music Performance	2	1	1	3	0
Bachelor	500910	Jazz/Jazz Studies	4	0	2	3	2
Bachelor	540101	History, General	8	10	17	8	6
Master	422802	Community Psychology	1	11	12	10	11
Master	422805	School Psychology	8	8	1	0	0
Master	440701	Social Work	14	17	16	20	22
Master	450101	Social Sciences, General	42	102	88	69	53
Specialist	422805	School Psychology	5	7	4	6	3
TOTAL			460	547	546	610	630



Florida A&M University Fact Book 2018-2019 Page 19

Degree Level	Program CIP	Program Name	2008-09	2009-10	2010-11	2011-12	2012-13
School of	Allied He	alth Sciences					
Bachelor	510000	Health Services/Allied Health/Health Sciences, Gen	73	53	103	99	122
Bachelor	510701	Health Care Administration/Management	46	50	46	44	53
Bachelor	510706	Health Information/Medical Records Administration	28	29	27	25	20
Bachelor	510908	Respiratory Care Therapy/Therapist	22	7	9	28	20
Master	510701	Health Care Administration/Management	8	9	10	10	17
Master	512306	Occupational Therapy/Therapist	9	14	14	1	10
Master	512308	Physical Therapy	8	0	2	0	0
Professional	512308	Doctor of Physical Therapy	11	14	13	21	23
TOTAL			205	176	224	228	265
School of	Architect	ture & Engineering Technology					
Bachelor	040201	Architecture	68	47	47	45	55
Bachelor	150201	Civil Engineering Technology/Technician	6	10	7	16	8
Bachelor	150303	Electrical, Electronic and Communications Engineering	13	7	8	10	10
Bachelor	151001	Construction Engineering Technology/Technician	15	16	13	12	25
Master	040201	Architecture	11	15	6	17	15
Master	040601	Landscape Architecture	0	7	7	5	6
TOTAL			113	102	88	105	119
School of	the Envir	onment					
Bachelor	030104	Environmental Science	6	5	2	0	2
Master	030104	Environmental Science	1	3	3	2	3
Doctoral	030104	Environmental Science	1	3	2	3	9
TOTAL			8	11	7	5	14



Degree Level	Program CIP	Program Name	2008-09	2009-10	2010-11	2011-12	2012-13
	f Agricultu	re and Food Sciences					
Bachelor	010000	Agriculture, General	12	17	9	11	16
Bachelor	010102	Agribusiness/Agriculture Business Operations	10	7	15	9	3
Bachelor	010605	Landscape and Groundskeeping	5	9	3	8	5
Bachelor	010701	International Agriculture	3	0	1	6	3
Bachelor	140301	Agricultural Engineering	3	2	1	4	1
Master	010000	Agriculture, General	0	4	5	5	5
Doctoral	260702	Doctor of Philosophy in Entomology	0	0	2	0	0
TOTAL			33	39	36	43	33
College o	f Educatio	n					
Bachelor	131202	Elementary Education and Teaching	47	38	34	29	25
Bachelor	131210	Early Childhood Education and Teaching	4	3	1	4	3
Bachelor	131302	Art Education	1	0	1	1	0
Bachelor	131305	English/Language Arts Teacher Education	8	2	1	3	1
Bachelor	131311	Mathematics Teacher Education	3	0	3	1	1
Bachelor	131312	Music Teacher Education	7	10	4	9	6
Bachelor	131316	Science Education	0	0	1	2	0
Bachelor	131317	Social Science Teacher Education	5	3	7	5	2
Bachelor	131303	Business Teacher Education	7	13	7	12	8
Bachelor	131314	Physical Education Teaching and Coaching	10	11	16	5	3



Degree Level	Program CIP	Program Name	2008-09	2009-10	2010-11	2011-12	2012-13
College of	of Education	n (cont)					
Master	130401	Educational Leadership and Administration, Gen	24	23	11	8	6
Master	131199	Student Counseling and Personnel Services	7	7	10	10	10
Master	131201	Adult Education	0	1	2	0	0
Master	131202	Elementary Education and Teaching	1	7	1	1	0
Master	131205	Secondary Education and Teaching	1	0	0	0	0
Master	131305	English/Language Arts Teacher Education	1	2	1	1	1
Master	131311	Mathematics Teacher Education	0	1	1	1	0
Master	131314	Physical Education Teaching and Coaching	2	2	12	11	3
Master	131317	Social Science Teacher Education	1	0	2	0	0
Master	131320	Industrial Arts and Technology Education	0	1	2	2	0
Master	310504	Sport Business Management	0	0	0	0	5
Doctoral	130401	Educational Leadership and Administration, Gen	5	8	3	6	7
TOTAL			134	132	120	111	81
School o	f Journalisn	n & Graphic Communication					
Bachelor	090401	Journalism	46	36	37	51	46
Bachelor	090902	Public Relations/Image Management	29	36	39	40	40
Bachelor	500409	Graphic Design	24	21	29	31	24
Bachelor	500499	Design and Applied Arts, Other	7	6	6	9	5
Master	090401	Journalism	3	1	1	2	6
TOTAL			109	100	112	133	121



Degree Level	Program CIP	Program Name	2008-09	2009-10	2010-11	2011-12	2012-13
School of	Nursing						
Bachelor	513801	Registered Nursing/Registered Nurse	75	71	71	89	85
Master	511601	Registered Nursing/Registered Nurse	2	5	4	6	10
TOTAL			77	76	75	95	95
College o	f Engineerin	ig (FAMU/FSU)					
Bachelor	140701	Chemical Engineering	2	3	3	5	4
Bachelor	140801	Civil Engineering, General	5	11	13	7	8
Bachelor	140901	Computer Engineering, General	10	0	2	3	2
Bachelor	141001	Electrical and Electronics Engineering	14	8	4	6	6
Bachelor	141901	Mechanical Engineering	9	5	4	4	11
Bachelor	143501	Industrial Engineering	6	9	6	6	2
Master	140501	Bioengineering and Biomedical Engineering	1	0	0	1	0
Master	140701	Chemical Engineering	0	1	0	1	0
Master	140801	Civil Engineering, General	0	3	1	6	2
Master	141001	Electrical and Electronics Engineering	0	2	1	2	1
Master	141901	Mechanical Engineering	0	0	1	1	1
Master	143501	Industrial Engineering	3	3	2	2	1
Doctoral	140701	Chemical Engineering	0	0	1	0	1
Doctoral	140801	Civil Engineering, General	2	0	0	0	1
Doctoral	141001	Electrical and Electronics Engineering	2	2	1	0	0
Doctoral	141901	Mechanical Engineering	2	0	2	1	0
Doctoral	143501	Industrial Engineering	0	0	0	0	0
TOTAL			56	47	41	45	40



Degree Level	Program CIP	Program Name	2008-09	2009-10	2010-11	2011-12	2012-13
College of	Law						
Professional	220101	Juris Doctor	160	145	160	152	224
TOTAL			160	145	160	152	224
School of	Pharmacy	& Pharmaceutical Sciences					
Master	512099	Pharmacy, Pharm. Sciences and Administration	1	3	3	4	1
Master	512201	Public Health, General	16	20	10	14	22
Doctoral	512099	Pharmacy, Pharm. Sciences and Administration	5	1	8	5	3
Doctoral	512201	Public Health, General	2	1	2	6	2
Professional	512001	Doctor of Pharmacy	116	140	139	135	131
TOTAL			140	165	162	164	159
School of	Business	and Industry					
Bachelor	450601	Economics, General	25	22	15	19	15
Bachelor	520301	Accounting	34	40	35	44	47
Bachelor	520201	Business Administration and Management, Gen	262	160	154	160	133
Master	520201	Business Administration and Management, Gen	90	55	50	38	46
TOTAL			411	277	254	261	241
Grand Tot	al		2,025	1,912	1,936	2,077	2,167



	_	- 1		- 1		
-	а	C	n		n	r –
_	ч	U		U	v	

Bachelo									
CIP	Program	Non-Resident Alien	Hispanic	American Indian	Asian	Black	White	2 or More Races	Total
010000	Agriculture, General	0	0	0	0	10	1	0	11
010102	Agribusiness/Agricultural Business Operations	0	0	0	1	5	1	0	7
011001	Food Sciences and Technology	0	0	0	0	3	0	0	3
030103	Environmental Studies	0	0	0	0	8	0	0	8
030104	Environmental Science	0	0	0	0	4	0	0	4
040201	Architecture	6	1	0	0	14	1	3	
090401	Journalism	0	0	0	0	41	1	0	42
090902	Public Relations/Image Management	0	2	0	0	34	2	0	38
110101	Computer and Information Sciences, General	0	0	0	0	9	0	0	9
110103	Information Technology	2	0	0	0	17	1	0	20
131202	Elementary Education and Teaching	0	0	0	0	4	0	0	4
131210	Early Childhood Education and Teaching	0	0	0	0	2	0	0	2
131305	English/Language Arts Teacher Education	0	1	0	0	3	0	0	4
131311	Mathematics Teacher Education	0	0	0	0	3	0	0	3
131317	Social Science Teacher Education	0	0	0	0	1	0	0	1
140301	Agricultural Engineering	0	0	0	0	4	0	0	4
140701	Chemical Engineering	0	0	0	0	3	0	0	3
140801	Civil Engineering, General	0	0	1	0	1	1	0	3
140901	Computer Engineering, General	0	0	0	0	4	0	0	4
141001	Electrical and Electronics Engineerin	0	1	0	0	1	0	0	2
141901	Mechanical Engineering	0	0	0	0	2	0	0	2
143501	Industrial Engineering	0	0	0	0	2	0	0	2
150303	Electrical, Electronic and Communications Engineer	0	0	0	0	9	0	0	9
151001	Construction Engineering Technology/Technician	0	1	0	0	4	0	0	5
230101	English Language and Literature, General	0	0	0	0	8	0	0	8
260101	Biology/Biological Sciences, General	1	1	1	2	49	1	1	56
270101	Mathematics, General	0	0	0	0	1	1	0	2



Bachelor (cont)

CIP	Program	Non Resident Alien	Hispanic	American Indian	Asian	Black	White	2 or more Races	Total
300000	Interdisciplinary Studies	1	2	0	0	220	6	2	231
310501	Health, Physical Education/Fitness	0	0	0	0	12	3	0	15
400501	Chemistry, General	0	0	0	0	6	1	0	7
400801	Physics, General	0	0	0	0	1	0	0	1
420101	Psychology, General	2	0	0	0	63	0	0	65
430104	Criminal Justice/Safety Studies	0	0	0	0	92	2	0	94
440701	Social Work	0	0	0	0	57	1	0	58
450601	Economics, General	0	0	0	0	3	0	0	3
451001	Political Science and Government, General	0	0	0	0	52	0	1	53
451101	Sociology	0	1	0	0	26	0	0	27
500409	Graphic Design	0	1	0	0	19	1	0	21
500501	Drama and Dramatics/Theatre Arts, General	0	0	0	0	10	1	0	11
500702	Fine/Studio Arts, General	0	0	0	0	2	0	0	2
500901	Music, General	0	0	0	0	11	1	0	12
510000	Health Services/Allied Health/Health Sciences, Gen	0	0	0	0	120	6	0	126
510701	Health/Health Care Administration/Management	0	1	0	0	34	0	0	35
510706	Health Information/Medical Records Administration/	0	0	0	0	14	0	0	14
510908	Respiratory Care Therapy/Therapist	0	0	0	0	15	0	0	15
513801	Registered Nursing/Registered Nurse	0	2	0	1	73	6	2	84
520201	Business Administration and Management, General	0	1	1	0	72	1	0	75
520301	Accounting	1	0	0	0	19	2	1	23
540101	History, General	0	0	0	0	5	0	0	5
Total	Total	13	15	3	4	1,172	41	10	1,258



Master

CIP	Program	Non Resident Alien	Hispanic	American Indian	Asian	Black	White	2 or more Races	Total
010000	Agriculture, General	1	0	0	0	8	0	0	9
030104	Environmental Science	0	1	0	0	4	0	0	5
040201	Architecture	0	0	0	0	13	1	0	14
110101	Computer and Information Sciences, General	0	0	0	0	5	0	0	5
130301	Curriculum and Instruction	0	0	0	0	6	0	0	6
131199	Student Counseling and Personnel Services, Other	0	0	0	0	5	1	0	6
140801	Civil Engineering, General	0	0	0	0	2	0	0	2
141001	Electrical and Electronics Engineerin	0	0	0	0	2	0	0	2
141901	Mechanical Engineering	0	0	0	0	1	0	0	1
143501	Industrial Engineering	0	0	0	0	4	0	0	4
260101	Biology/Biological Sciences, General	0	0	0	1	2	0	1	4
310504	Sport Business Management	0	0	0	0	8	1	2	11
400501	Chemistry, General	0	0	0	0	1	0	0	1
400801	Physics, General	0	0	0	0	1	0	0	1
422802	Community Psychology	0	0	0	0	18	0	0	18
440701	Social Work	0	1	0	0	17	1	0	19
450101	Social Sciences, General	0	1	0	0	48	0	0	49
510701	Health/Health Care Administration/Management	0	1	0	0	7	1	1	10
512201	Public Health, General	2	3	0	1	39	0	0	45
512306	Occupational Therapy/Therapist	0	0	0	1	18	6	0	25
513801	Registered Nursing/Registered Nurse	0	0	0	0	8	0	0	8
520201	Business Administration and Management, General	1	2	0	0	55	0	0	58
Total	Total	4	9	0	3	272	11	4	303



Research Doctoral

CIP	Program	Non Resident Alien	Hispanic	American Indian	Asian	Black	White	2 or more Races	Total
030104	Environmental Science	0	0	0	0	4	0	1	5
130401	Educational Leadership & Administration, Gen.	0	0	0	0	6	0	0	6
141001	Electrical and Electronics Engineering	0	0	0	0	1	0	0	1
143501	Industrial Engineering	0	0	0	0	1	0	0	1
512099	Pharmacy, Pharm. Sciences, and Administration	1	0	0	0	6	0	0	7
512201	Public Health, General	0	0	0	0	5	0	0	5
Total	Total	1	0	0	0	23	0	1	25

Doctor of Physical Therapy

CIP	Program	Non Resident Alien	Hispanic	American Indian	Asian	Black	White	2 or more Races	Total
512308	Physical Therapy/Therapist	0	1	0	0	13	5	0	19
Total	Total	0	1	0	0	13	5	0	19

First Professional

CIP	Program	Non Resident Alien	Hispanic	American Indian	Asian	Black	White	2 or more Races	Not Reported	Total
220101	Law	0	24	0	2	67	31	1	2	127
	Pharmacy	0	5	0	9	128	26	1	0	169
Total	Total	0	29	0	11	195	57	2	2	296



Degrees Awarded by Degree Type, by Gender (2017-18)

_			_	
D	-	<u>ah</u>		or
			е	U
_	-			

CIP	Program	Female	Male	Total
010000	Agriculture, General	10	1	11
010102	Agribusiness/Agricultural Business Operations	2	5	7
011001	Food Sciences and Technology	3	0	3
030103	Environmental Studies	3	5	8
030104	Environmental Science	2	2	4
040201	Architecture	10	15	25
090401	Journalism	34	8	42
090902	Public Relations/Image Management	32	6	38
110101	Computer and Information Sciences, General	4	5	9
110103	Information Technology	7	13	20
131202	Elementary Education and Teaching	3	1	4
131210	Early Childhood Education and Teaching	2	0	2
131305	English/Language Arts Teacher Education	2	2	4
131311	Mathematics Teacher Education	3	0	3
131317	Social Science Teacher Education	0	1	1
140301	Agricultural Engineering	3	1	4
140701	Chemical Engineering	2	1	3
140801	Civil Engineering, General	1	2	3
140901	Computer Engineering, General	1	3	4
141001	Electrical and Electronics Engineerin	0	2	2
141901	Mechanical Engineering	0	2	2
143501	Industrial Engineering	0	2	2
150303	Electrical, Electronic and Communications Engineer	3	6	9
151001	Construction Engineering Technology/Technician	1	4	5
230101	English Language and Literature, General	7	1	8
260101	Biology/Biological Sciences, General	47	9	56
270101	Mathematics, General	1	1	2
300000	Interdisciplinary Studies	153	78	231
310501	Health, Physical Education/Fitness	3	12	15
400501	Chemistry, General	4	3	7
400801	Physics, General	1	0	1
420101	Psychology, General	52	13	65
430104	Criminal Justice/Safety Studies	54	40	94
440701	Social Work	55	3	58
450601	Economics, General	1	2	3
451001	Political Science and Government, General	33	20	53
451101	Sociology	16	11	27
500409	Graphic Design	8	13	21
500501	Drama and Dramatics/Theatre Arts, General	9	2	11
500702	Fine/Studio Arts, General	1	1	2



Degrees Awarded by Degree Type, by Gender (2017-18)

Bachelor (cont)

CIP	Program	Female	Male	Total
500901	Music, General	3	9	12
510000	Health Services/Allied Health/Health Sciences, Gen	105	21	126
510701	Health/Health Care Administration/Management	33	2	35
510706	Health Information/Medical Records Administration/	13	1	14
510908	Respiratory Care Therapy/Therapist	12	3	15
513801	Registered Nursing/Registered Nurse	74	10	84
520201	Business Administration and Management, General	44	31	75
520301	Accounting	15	8	23
540101	History, General	4	1	5
Total		876	382	1,258

Master				
CIP	Program	Female	Male	Total
010000	Agriculture, General	4	5	9
030104	Environmental Science	2	3	5
040201	Architecture	7	7	14
110101	Computer and Information Sciences, General	1	4	5
130301	Curriculum and Instruction	5	1	6
131199	Student Counseling and Personnel Services, Other	6	0	6
140801	Civil Engineering, General	0	2	2
141001	Electrical and Electronics Engineerin	0	2	2
141901	Mechanical Engineering	0	1	1
143501	Industrial Engineering	1	3	4
260101	Biology/Biological Sciences, General	3	1	4
310504	Sport Business Management	4	7	11
400501	Chemistry, General	0	1	1
400801	Physics, General	0	1	1
422802	Community Psychology	14	4	18
440701	Social Work	18		19
450101	Social Sciences, General	33	16	49
510701	Health/Health Care Administration/Management	9	1	10
512201	Public Health, General	37	8	45
512306	Occupational Therapy/Therapist	19	6	25
513801	Registered Nursing/Registered Nurse	7	1	8
520201	Business Administration and Management, General	31	27	58
Total		201	102	303



Degrees Awarded by Degree Type, by Gender (2017-18)

Research Doctoral

CIP	Program	Female	Male	Total
030104	Environmental Science	3	2	5
130401	Educational Leadership and Administration, General	3	3	6
141001	Electrical and Electronics Engineerin	0	1	1
143501	Industrial Engineering	0	1	1
512099	Pharmacy, Pharmaceutical Sciences, and Administrat	7	0	7
512201	Public Health, General	2	3	5
Total		15	10	25

Doc of Physical Therapy

CIP	Program	Female	Male	Total
512308	Physical Therapy/Therapist	13	6	19
Total		13	6	19

First Professional

CIP	Program	Female	Male	Total
220101	Law	75	52	127
512001	Pharmacy	116	53	169
Total		191	105	296

Total

CIP	Program	Female	Male	Total
Total	Total	1,296	605	1,901

