

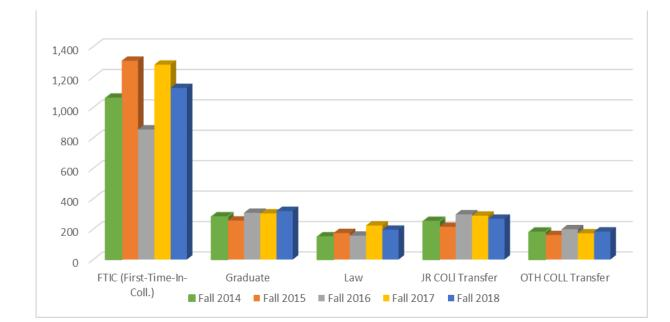
Florida A & M University 2018-2019 Fact Book

Admissions Data

	Fall 2009	Fall 2010	Fall 2011	Fall 2012	Fall 2013	Fall 2014	Fall 2015	Fall 2016	Fall 2017	Fall 2018
Appllied										
Early Admit	1	0	1	7	1	0	0	2	0	0
FTIC (First-Time-In-Coll.)	6,842	6,949	6,078	4,623	3,991	4,032	4,870	5,196	6,131	7,329
Graduate	706	796	824	563	539	570	709	888	995	936
Law	294	347	325	286	168	189	392	188	261	704
JR COLI Transfer	750	758	818	692	595	582	549	683	732	245
OTH COLL Transfer	1338	1339	1109	947	802	731	730	856	833	786
Total	9,931	10,189	9,155	7,118	6,096	6,104	7,250	7,813	8,952	10,000
Admitted										
Early Admit	1	0	0	3	0	0	0	2	0	0
FTIC (First-Time-In-Coll.)	4,079	4,096	3,080	2,390	2,088	2,147	2,676	1,753	2,924	2,932
Graduate	397	347	456	351	340	380	370	438	436	472
Law	291	337	324	286	165	184	391	188	261	245
JR COLI Transfer	395	391	471	412	341	348	305	401	398	406
OTH COLL Transfer	425	415	381	395	329	282	269	334	313	302
Total	5,588	5,586	4,712	3,837	3,263	3,341	4,011	3,116	4,332	4,357
Enrolled										
Early Admit	1	0	0	0	0	0	0	2	0	0
FTIC (First-Time-In-Coll.)	2,044	2,201	1,548	1,152	1,002	1,061	1,307	853	1,281	1,126
Graduate	315	280	344	280	271	281	256	307	303	320
Law	229	290	264	214	138	149	174	157	224	196
JR COLI Transfer	255	269	309	275	224	251	215	297	288	269
OTH COLL Transfer	258	237	213	222	202	180	161	199	172	182
Total	3,102	3,277	2,678	2,143	1,837	1,922	2,113	1,815	2,268	2,093

New Student Admissions Data (Applications, Admissions and Enrollments)





New Student Enrollment Data by Student Type (2014-2018)

Type of Student at Time of Application	Fall 2014	Fall 2015	Fall 2016	Fall 2017	Fall 2018
FTIC (First-Time-In-Coll.)	1,061	1,307	855	1,281	1,126
Graduate	281	256	307	303	320
Law	149	174	157	224	196
JR COLI Transfer	251	215	297	288	269
OTH COLL Transfer	180	161	199	172	182
Total	1,922	2,113	1,815	2,268	2,093



Type of Student at Time of	Fen	nale	Ма	Total	
Application	# %		#	%	#
FTIC (First-Time-In-Coll.)	759	67.4%	367	32.6%	1126
Graduate	206	64.4%	114	35.6%	320
Law	111	56.6%	85	43.4%	196
FCC Transfer	168	62.5%	101	37.5%	269
OTH COLL Transfer	110	60.4%	72	39.6%	182
Total	1,354	64.7%	739	35.3%	2,093

New Enrolled Students by Student Type and Gender (Fall 2018)

New Enrolled Students by Student Type and Ethnic Origin (Fall 2018)

Type of Student at Time of Application	Non Resident Alien	Hispanic	Asian	Black	White	Two or more Races	Total
FTIC (First-Time-In- Coll.)	2	73	14	968	34	35	1126
Graduate	46	10	2	229	29	4	320
Law	0	43	5	92	51	5	196
FSC Transfer	3	12	4	204	39	7	269
OTH COLL Transfer	10	6	0	150	12	4	182
Total	61	144	25	1,643	165	55	2,093



New Enrolled Students by Residency (Fall 2018)

Desidenet Otetus	г	ype of St	uden	t at Time of Applic	ation	
Residenct Status	FTIC (First-Time-In-Coll.)	Graduate	Law	JR COL Transfer	OTH COLL Transfer	Total
Florida Resident	879	218	147	264	118	1,626
Florida Resident (USA)	864	209	145	254	115	1,587
Resident Alien, Florida Resident (Non-USA)	3	9	2	3	3	20
Florida Resident - Special Category (USA or Non-USA)	12	0	0	7	0	19
Non-Florida Resident	247	102	49	5	64	467
Non-Resident Alien (Non-USA)	244	56	49	2	54	405
Resident Alien, Non-Florida Resident (Non-USA)	1	0	0	0	0	1
Non-Florida Resident (USA)	2	46	0	3	10	61
Total	1,126	320	196	269	182	2,093

New Enrolled Students by Age Ranges (Fall 2018)

Age Range	FTIC (First-Time-In-Coll.)	Graduate		JR COLI Transfer	OTH COLL Transfer	Total
18 and Under	1,070	0	0	4	5	1,079
19 - 21	55	45	23	159	97	379
22 - 24	1	122	79	61	43	306
25 - 30	0	98	49	28	23	198
31 - 40	0	32	31	8	9	80
41 - 64	0	23	14	9	5	51
65 and Older	0	0	0	0	0	0
Total	1,126	320	196	269	182	2,093



	,		<u>- , r</u>			8		<u> </u>	-		
Cin Drogrom	F	TIC	C	GRAD		Law		College rans.		r College rans.	Total
Cip Program	#	Pct	#	Pct	#	Pct	#	Pct	#	Pct	#
000000General	49	85.96%	0	0.00%	0	0.00%	5	8.77%	3	5.26%	57
010000Agriculture, Agriculture Opera	25	52.08%	12	25.00%	0	0.00%	8	16.67%	3	6.25%	48
010102Agribusiness/Agricultural Busi	3	60.00%	0	0.00%	0	0.00%	1	20.00%	1	20.00%	5
011001Food Science	4	100.00%	0	0.00%	0	0.00%	0	0.00%	0	0.00%	4
030103Environmental Studies	0	0.00%	0	0.00%	0	0.00%	0	0.00%	0	0.00%	0
030104Environmental Science	5	41.67%	5	41.67%	0	0.00%	2	16.67%	0	0.00%	12
040201Architecture (BArch, BA/BS, MA	11	23.40%	15	31.91%	0	0.00%	10	21.28%	11	23.40%	47
050201African-American/Black Studies	2	33.33%	0	0.00%	0	0.00%	2	33.33%	2	33.33%	6
090401Journalism	30	81.08%	0	0.00%	0	0.00%	5	13.51%	2	5.41%	37
090902Public Relations/Image Managem	1	100.00%	0	0.00%	0	0.00%	0	0.00%	0	0.00%	1
110101Computer and Information Scien	22	53.66%	5	12.20%	0	0.00%	7	17.07%	7	17.07%	41
110103Information Technology	5	45.45%	0	0.00%	0	0.00%	5	45.45%	1	9.09%	11
130301Curriculum and Instruction	0	0.00%	9	100.00%	0	0.00%	0	0.00%	0	0.00%	9
130401Educational Leadership and Adm	0	0.00%	9	100.00%	0	0.00%	0	0.00%	0	0.00%	9
131199Student Counseling and Personn	0	0.00%	12	100.00%	0	0.00%	0	0.00%	0	0.00%	12
131202Pre-Elementary Education	5	33.33%	0	0.00%	0	0.00%	7	46.67%	3	20.00%	15
131205Secondary Education and Teachi	4	44.44%	0	0.00%	0	0.00%	4	44.44%	1	11.11%	9
131312Music Teacher Education	5	83.33%	0	0.00%	0	0.00%	1	16.67%	0	0.00%	6
140301Agricultural/Biological Engine	7	87.50%	0	0.00%	0	0.00%	1	12.50%	0	0.00%	8
140501Biomedical/Medical Engineering	0	0.00%	0	0.00%	0	0.00%	0	0.00%	0	0.00%	0
140701Chemical Engineering	19	86.36%	0	0.00%	0	0.00%	2	9.09%	1	4.55%	22

New Enrolled Students by Student Type and Program Category (Fall 2018)



The main office Students Sy Student	<u>- jpc und i rogrum</u>						<u> </u>				
Cip Program							Jr. College		Other College		
	F	TIC	(GRAD		Law	T	rans.	T	rans.	Total
	#	Pct	#	Pct	#	Pct	#	Pct	#	Pct	#
140801Civil Engineering, General	11	47.83%	10	43.48%	0	0.00%	2	8.70%	0	0.00%	23
140901Computer Engineering, General	22	91.67%	0	0.00%	0	0.00%	1	4.17%	1	4.17%	24
141001Electrical, Electronics and Co	13	81.25%	3	18.75%	0	0.00%	0	0.00%	0	0.00%	16
141901Mechanical Engineering	36	85.71%	5	11.90%	0	0.00%	0	0.00%	1	2.38%	42
143501Industrial Engineering	6	100.00%	0	0.00%	0	0.00%	0	0.00%	0	0.00%	6
150303Electrical, Electronic and Com	1	33.33%	0	0.00%	0	0.00%	1	33.33%	1	33.33%	3
151001Construction Engineering Techn	4	57.14%	0	0.00%	0	0.00%	2	28.57%	1	14.29%	7
220101Law (LL.B., J.D.)	0	0.00%	0	0.00%	196	100.00%	0	0.00%	0	0.00%	196
230101English Language and Literatur	5	83.33%	0	0.00%	0	0.00%	1	16.67%	0	0.00%	6
260101Biology/Biological Sciences, G	116	79.45%	4	2.74%	0	0.00%	16	10.96%	10	6.85%	146
260702Entomology	0	0.00%	2	100.00%	0	0.00%	0	0.00%	0	0.00%	2
270101Mathematics, General	3	100.00%	0	0.00%	0	0.00%	0	0.00%	0	0.00%	3
300000Multi/interdisciplinary Studie	0	0.00%	0	0.00%	0	0.00%	4	44.44%	5	55.56%	9
310501Health and Physical Education,	7	63.64%	0	0.00%	0	0.00%	3	27.27%	1	9.09%	11
310504Sport and Fitness Administrati	0	0.00%	10	100.00%	0	0.00%	0	0.00%	0	0.00%	10
389999Philosophy and Religious Studi	1	33.33%	0	0.00%	0	0.00%	1	33.33%	1	33.33%	3
400501Chemistry, General	35	66.04%	5	9.43%	0	0.00%	6	11.32%	7	13.21%	53
400801Physics, General	3	42.86%	4	57.14%	0	0.00%	0	0.00%	0	0.00%	7
420101Psychology, General	44	58.67%	0	0.00%	0	0.00%	19	25.33%	12	16.00%	75
422802Community Psychology	0	0.00%	21	100.00%	0	0.00%	0	0.00%	0	0.00%	21
430104Criminal Justice/Safety Studie	66	71.74%	0	0.00%	0	0.00%	16	17.39%	10	10.87%	92
440701Social Work	11	19.64%	23	41.07%	0	0.00%	19	33.93%	3	5.36%	56

New Enrolled Students by Student Type and Program Category (Fall 2018, cont)

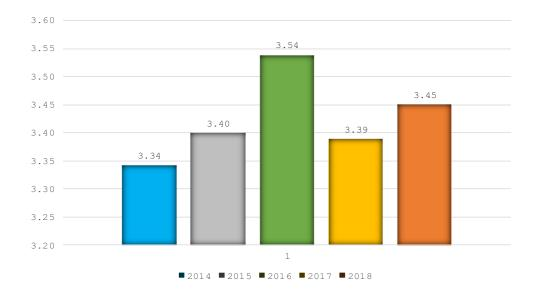


		- J I		8							
	F	TIC	C	GRAD	Law			College rans.		r College rans.	Total
CIP Program							I				Total
	#	Pct	#	Pct	#	Pct	#	Pct	#	Pct	#
450101Social Sciences, General	0	0.00%	18	100.00%	0	0.00%	0	0.00%	0	0.00%	18
450601Economics, General	5	62.50%	0	0.00%	0	0.00%	2	25.00%	1	12.50%	8
451001Political Science and Governme	26	63.41%	0	0.00%	0	0.00%	10	24.39%	5	12.20%	41
451101Sociology	2	25.00%	0	0.00%	0	0.00%	5	62.50%	1	12.50%	8
500409Graphic Design	10	47.62%	0	0.00%	0	0.00%	8	38.10%	3	14.29%	21
500501Drama and Dramatics/Theatre Ar	7	70.00%	0	0.00%	0	0.00%	2	20.00%	1	10.00%	10
500702Fine/Studio Arts, General	1	33.33%	0	0.00%	0	0.00%	1	33.33%	1	33.33%	3
500901Music, General	16	72.73%	0	0.00%	0	0.00%	4	18.18%	2	9.09%	22
510000Health Professions And Related	61	57.01%	0	0.00%	0	0.00%	29	27.10%	17	15.89%	107
510701Health/Health Care Administrat	2	11.11%	10	55.56%	0	0.00%	4	22.22%	2	11.11%	18
510706Health Information/Medical Rec	3	42.86%	0	0.00%	0	0.00%	4	57.14%	0	0.00%	7
510908Respiratory Care Therapy/Thera	3	60.00%	0	0.00%	0	0.00%	2	40.00%	0	0.00%	5
512001Pharmacy (PharmD [USA] PharmD,	109	68.55%	0	0.00%	0	0.00%	12	7.55%	38	23.90%	159
512099Pharmacy, Pharmaceutical Scien	1	8.33%	10	83.33%	0	0.00%	1	8.33%	0	0.00%	12
512201Public Health, General (MPH, D	0	0.00%	26	100.00%	0	0.00%	0	0.00%	0	0.00%	26
512306Occupational Therapy/Therapist	0	0.00%	18	100.00%	0	0.00%	0	0.00%	0	0.00%	18
512308Physical Therapy/Therapist	0	0.00%	22	100.00%	0	0.00%	0	0.00%	0	0.00%	22
513801Nursing	134	84.28%	13	8.18%	0	0.00%	9	5.66%	3	1.89%	159
520201Business Administration and Ma	136	59.91%	49	21.59%	0	0.00%	24	10.57%	18	7.93%	227
520301Accounting	28	75.68%	0	0.00%	0	0.00%	5	13.51%	4	10.81%	37
540101History, General	2	66.67%	0	0.00%	0	0.00%	1	33.33%	0	0.00%	3
TOTAL	1,126		320		196		269		182		2,093

New Enrolled Students by Student Type and Program Category (Fall 2018, cont)



Enrolled First-Time-In-College (FTIC) Students Average GPA (High School Grade Point) Fall Semesters 2014–2018



New FTIC Students Average High School GPA by Gender

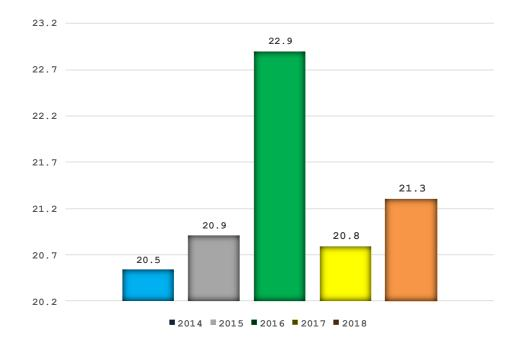
Gender	Fall 2014	Fall 2015	Fall 2016	Fall 2017	Fall 2018
Female	3.39	3.44	3.60	3.44	3.52
Male	3.26	3.31	3.43	3.28	3.31

New FTIC Students High School GPA Ranges

GPA Range	Fall 2014	Fall 2015	Fall 2016	Fall 2017	Fall 2018
1.00 - 1.99	0	0	0	1	0
2.00 - 2.49	10	6	3	8	3
2.50 - 2.99	168	183	111	213	187
3.00 - 3.49	534	620	287	542	415
3.50 - 4.00	278	382	317	406	392
4.01 - 5.00	71	116	137	110	129
Not Reported	0	0	0	1	0
Total	1,061	1,307	855	1,281	1,126



Enrolled First-Time-In-College (FTIC) ACT Test Scores Fall Semesters 2013 – 2017



New FTIC Students ACT Test Score Averages by Gender

Gender	Fall 2014	Fall 2015	Fall 2016	Fall 2017	Fall 2018
Female	20.24	20.70	22.63	20.65	21.14
Male	21.16	21.34	23.44	21.14	21.63

New FTIC Students ACT Test Score Ranges

ACT Range	Fall 2014	Fall 2015	Fall 2016	Fall 2017	Fall 2018
9 - 12	0	1	0	0	0
13 - 16	54	85	4	38	32
17 - 20	384	415	142	395	217
21 - 24	219	275	184	277	236
25 - 28	85	126	90	75	79
29 - 32	20	40	44	24	9
33 - 36	0	1	3	0	3
Total	762	943	467	809	576



Enrolled First-Time-In-College (FTIC) SAT Scores Fall Semesters 2014 - 2018

SAT Category	Fall 2012	Fall 2013	Fall 2014	Fall 2015	Fall 2016
SAT AVG (SATMath+SATVerbal)	968	956	958	964	1018
SAT AVG (SATMath+SATVerbal+SATWriting)	1438	1420	1423	1437	1512

New FTIC Students SAT Test Score Averages by Gender

SAT Category	Fall 2	2012	Fall 2	2013	Fall 2	2014	Fall	2015	Fall 2	2016
SAT Category	Female	Male								
SAT AVG (SATMath+SATVerbal)	944.49	1003.99	930.42	995.48	937.34	985.69	941.63	1015.13	1004.49	1042.06
SAT AVG (SATMath+SATVerbal+SATWriting)	1414.83	1472.03	1394.00	1461.25	1407.63	1443.23	1408.53	1498.76	1499.80	1533.55

New FTIC Students SAT Test Score Ranges (Q+V)

					.)
SAT2 Range	Fall 2012	Fall 2013	Fall 2014	Fall 2015	Fall 2016
400 - 699	1	4	6	10	6
700 - 799	27	26	20	33	7
800 - 899	97	64	81	87	49
900 - 999	130	81	96	107	119
1000 - 1099	78	53	48	54	112
1100 - 1199	29	27	24	28	48
1200 - 1299	22	7	17	37	33
1300 - 1399	8	5	6	8	12
1400 - 1499	1	2	1	0	2
1500 - 1599	1	0	0	0	0
Total	394	269	299	364	388

Enrolled First-Time-In-College (FTIC) New SAT Scores Fall Semesters since 2017

SAT Category	Fall 2017	Fall 2018
New SAT AVG (Since Fall 2017)	1078	1111

New FTIC Students New SAT Test Score Averages by Gender

	Fall	2017	Fall 2018	
SAT Category	Female	Male	Female	Male
New SAT AVG (Since Fall 2017)	1072	1088	1102	1130



County	Applied		Admitted		Enrolled
County	#	#	% Admittedof Applied	#	% Enrolled of Admitted
Alachua	56	21	37.50%	17	80.95%
Baker	5	2	40.00%	2	100.00%
Вау	20	9	45.00%	6	66.67%
Bradford	5	2	40.00%	1	50.00%
Brevard	64	30	46.88%	16	53.33%
Broward	717	309	43.10%	139	44.98%
Calhoun	1	0	0.00%	0	0.00%
Charlotte	4	1	25.00%	1	100.00%
Citrus	2	0	0.00%	0	0.00%
Clay	29	9	31.03%	2	22.22%
Collier	22	7	31.82%	3	42.86%
Columbia	9	2	22.22%	2	100.00%
Dade	693	312	45.02%	164	52.56%
Desoto	0	0	0.00%	0	0.00%
Duval	397	135	34.01%	64	47.41%
Escambia	72	21	29.17%	7	33.33%
Flagler	4	1	25.00%	1	100.00%
Franklin	1	1	100.00%	1	100.00%
Gadsden	49	16	32.65%	13	81.25%
Glades	1	0	0.00%	0	0.00%
Gulf	4	0	0.00%	0	0.00%
Hamilton	7	1	14.29%	1	100.00%
Hardy	2	0	0.00%	0	0.00%
Hendry	9	5	55.56%	4	80.00%
Hernando	9	6	66.67%	2	33.33%
Highlands	6	1	16.67%	0	0.00%
Hillsborough	314	148	47.13%	80	54.05%
Holmes	0	0	0.00%	0	0.00%
Indian River	14	5	35.71%	1	20.00%
Jackson	4	1	25.00%	0	0.00%
Jefferson	5	5	100.00%	4	80.00%
Lafayette	1	0	0.00%	0	0.00%
Lake	56	21	37.50%	11	52.38%

New FTIC Students by Florida Counties (Fall 2018)



New FTIC Students by Florida Counties (Fall 2018, cont)

County	Applied		Admitted		Enrolled
County	#	#	% Admittedof Applied	#	% Enrolled of Admitted
Lee	50	15	30.00%	9	60.00%
Leon	209	97	46.41%	69	71.13%
Levy	3	0	0.00%	0	0.00%
Liberty	0	0	0.00%	0	0.00%
Madison	8	3	37.50%	2	66.67%
Manatee	32	4	12.50%	1	25.00%
Marion	47	19	40.43%	7	36.84%
Martin	18	8	44.44%	2	25.00%
Monroe	1	0	0.00%	0	0.00%
Nassau	8	3	37.50%	2	66.67%
Okaloosa	18	9	50.00%	6	66.67%
Okeechobee	2	1	50.00%	0	0.00%
Orange	479	177	36.95%	59	33.33%
Osceola	49	15	30.61%	3	20.00%
Palm Beach	309	111	35.92%	54	48.65%
Pasco	46	25	54.35%	9	36.00%
Pinellas	108	38	35.19%	22	57.89%
Polk	141	34	24.11%	14	41.18%
Putnam	12	7	58.33%	6	85.71%
Santa Rosa	20	9	45.00%	3	33.33%
Sarasota	14	4	28.57%	2	50.00%
Seminole	82	38	46.34%	13	34.21%
St. Johns	17	6	35.29%	4	66.67%
St. Lucie	76	26	34.21%	9	34.62%
Sumter	3	0	0.00%	0	0.00%
Suwannee	6	3	50.00%	1	33.33%
Taylor	9	5	55.56%	4	80.00%
Union	1	1	100.00%	0	0.00%
Volusia	43	17	39.53%	5	29.41%
Wakulla	16	9	56.25%	7	77.78%
Walton	6	2	33.33%	0	0.00%
Washington	3	1	33.33%	1	100.00%
Non-Florida	2,877	1,170	40.67%	268	22.91%
Non-USA	34	4	11.76%	2	50.00%
Total	7,329	2,932	40.01%	1,126	38.40%



High School Code	High School Name	City	Admitted	Enrolled	% of Enrolled
000000	Non-FL High School		1185	278	23.46%
100005	Santa Fe High School	Alachua	2	0	0.00%
100035	Apopka High School	Apopka	17	4	23.53%
100055	Auburndale Senior High School	Auburndale	1	1	100.00%
100060	Avon Park High School	Avon Park	0	0	0.00%
100065	Baker High School	Baker	1	0	0.00%
100080	Baldwin Middle-Senior High Sch	Baldwin	2	1	50.00%
100083	Braden River High School	Bradenton	2	0	0.00%
100085	Bartow Senior High School	Bartow	5	2	40.00%
100100	Glades Central High School	Belle Glade	8	6	75.00%
100111	Belleview High School	Belleview	0	0	0.00%
100115	Blountstown High School	Blountstown	0	0	0.00%
100122	Olympic Heights Community Hs	Boca Raton	1	1	100.00%
100123	Pope John Paul li High School	Boca Raton	0	0	0.00%
100131	Boca Raton Community Hs	Boca Raton	0	0	0.00%
100136	Spanish River Community Hs	Boca Raton	3	2	66.67%
100141	Bayshore High School	Bradenton	0	0	0.00%
100145	Manatee High School	Bradenton	0	0	0.00%
100150	Brandon High School	Brandon	3	1	33.33%
100161	Northview High School	Bratt	1	0	0.00%
100161	Sheridan Vo-tech Ctr	Ft. Lauderdale	1	0	0.00%
100163	Grandview Preparatory School	Boca Raton	0	0	0.00%
100167	Southtech Academy	Boynton Beach	1	1	100.00%
100170	Bronson High School	Bronson	0	0	0.00%
100175	Hernando High School	Brooksville	2	0	0.00%
100185	Flagler Palm Coast High School	Bunnell	1	1	100.00%
100189	Nature Coast Technical Hs	Brooksville	1	0	0.00%
100194	West Boca Raton Community HS	Boca Raton	1	1	100.00%
100195	South Sumter High School	Bushnell	0	0	0.00%



High School Code	High School Name	City	Admitted	Enrolled	% of Enrolled
100202	West Nassau High School	Callahan	0	0	0.00%
100217	Mariner High School	Cape Coral	0	0	0.00%
100228	Celebration High School	Celebration	0	0	0.00%
100247	East Ridge High School	Clermont	4	2	50.00%
100254	Palm Harbor University Hs	Palm Harbor	1	1	100.00%
100255	Chipley High School	Chipley	1	1	100.00%
100264	Countryside High School	Clearwater	1	1	100.00%
100265	Clearwater High School	Clearwater	4	1	25.00%
100270	Clermont H S	CLERMONT	1	1	100.00%
100270	South Lake High School	Groveland	1	1	100.00%
100275	Clewiston H S	CLEWISTON	5	4	80.00%
100282	Cocoa High School	Cocoa	5	3	60.00%
100286	Cooper City High School	Cooper City	4	2	50.00%
100287	Cocoa Bch H S	СОСОА ВСН	0	0	0.00%
100289	Coral Gables Senior Hs	Coral Gables	3	0	0.00%
100299	Coral Springs High School	Coral Springs	7	1	14.29%
100301	Taravella J P High School	Coral Springs	6	1	16.67%
100308	Coral Springs Charte	CORAL SPRINGS	1	0	0.00%
100310	Wakulla High School	Crawfordville	4	2	50.00%
100315	Crescent City Junior-Senior Hs	Crescent City	1	1	100.00%
100324	Atlantic Tech Center Magnet Hs	Margate	10	5	50.00%
100325	Crestview Senior High School	Crestview	1	0	0.00%
100328	Monarch High School	Coconut Creek	1	1	100.00%
100343	College Academy At Bcc	Davie	7	2	28.57%
100344	William McFatter Tech HS	DAVIE	3	2	66.67%
100345	Pasco High School	Dade City	2	2	100.00%
100353	Father Lopez High School	Daytona Beach	0	0	0.00%
100355	Mainland High School	Daytona Beach	6	3	50.00%
100370	Seabreeze High School	Daytona Beach	1	0	0.00%



High School Code	High School Name	City	Admitted	Enrolled	% of Enrolled
100380	Deerfield Beach High School	Deerfield Beach	8	3	37.50%
100390	Walton High School	Defuniak Springs	0	0	0.00%
100393	Deland High School	Deland	3	1	33.33%
100420	Atlantic Community High School	Delray Beach	5	0	0.00%
100422	Pine Ridge High School	Deltona	2	0	0.00%
100428	Dunedin H S	DUNEDIN	2	1	50.00%
100436	Lake Region High School	Eagle Lake	1	0	0.00%
100445	Eustis High School	Eustis	0	0	0.00%
100460	Fernandina Beach High School	Fernandina Beach	1	0	0.00%
100466	Lake Brantley High School	Altamonte Spg	3	2	66.67%
100469	Cardinal Gibbons High School	Fort Lauderdale	2	2	100.00%
100473	Fort Lauderdale Prep School	Fort Lauderdale	0	0	0.00%
100475	Saint Thomas Aquinas Hs	Fort Lauderdale	2	0	0.00%
100476	Western High School	Ft Lauderdale	2	0	0.00%
100478	Hollywood Hills High School	Hollywood	2	1	50.00%
100479	Boyd H Anderson High School	Lauderdale Lakes	3	2	66.67%
100480	Dillard H S	FT LAUDERDALE	11	9	81.82%
100490	Fort Lauderdale High School	Ft Lauderdale	11	4	36.36%
100492	Westminster Academy	Ft Lauderdale	1	1	100.00%
100494	Northeast High School	Oakland Park	10	4	40.00%
100496	Nova High School	Davie	20	7	35.00%
100497	Plantation High School	Plantation	12	6	50.00%
100498	Stranahan High School	Ft Lauderdale	4	3	75.00%
100505	Fort Meade Middle Senior Hs	Fort Meade	0	0	0.00%
100509	Cypress Lake High School	Fort Myers	0	0	0.00%
100510	Riverdale High School	Fort Myers	3	2	66.67%
100515	Fort Myers High School	Ft Myers	3	2	66.67%
100520	Fort Pierce Central Hs	Fort Pierce	10	3	30.00%



High School Code	High School Name	City	Admitted	Enrolled	% of Enrolled
100521	Fort Pierce Westwood Hs	Fort Pierce	3	2	66.67%
100527	John Carroll High School	Fort Pierce	1	0	0.00%
100532	Fort Walton Beach High School	Fort Walton Beac	1	1	100.00%
100538	Freeport High School	Freeport	1	0	0.00%
100542	W.t. Loften Ed Centr	GAINESVILLE	0	0	0.00%
100543	Buchholz High School	Gainesville	3	3	100.00%
100544	Eastside High School	GAINESVILLE	3	3	100.00%
100545	Gainesville High School	Gainesville	11	9	81.82%
100553	Oak Hall School	Gainesville	0	0	0.00%
100555	P K Yonge Lab Sch	GAINESVILLE	2	2	100.00%
100560	J M Tate High School	Cantonment	0	0	0.00%
100570	Graceville High School	Graceville	0	0	0.00%
100577	Archbishop Edward A McCarthy H	Fort Lauderdale	1	0	0.00%
100594	Dunbar High School	Fort Myers	4	1	25.00%
100595	Greensboro H S	GREENSBORO	0	0	0.00%
100595	West Gadsden High School	Quincy	0	0	0.00%
100609	South Fort Myers High School	Fort Myers	1	0	0.00%
100618	Gulf Breeze High School	Gulf Breeze	0	0	0.00%
100620	Haines City Senior High School	Haines City	3	1	33.33%
100636	Hallandale High School	Hallandale	9	5	55.56%
100646	Treasure Coast High School	Port St Lucie	6	2	33.33%
100648	Tallavana Christian School	Havana	0	0	0.00%
100649	East Gadsden High School	Havana	2	2	100.00%
100655	Hawthorne High School	Hawthorne	0	0	0.00%
100662	Hialeah High School	Hialeah	1	1	100.00%
100664	Hialeah-miami Lks Hs	HIALEAH	1	1	100.00%
100666	American Senior H S	HIALEAH	14	10	71.43%
100690	South Broward High School	Hollywood	5	5	100.00%
100700	South Dade Senior High School	Homestead	6	6	100.00%



High School Code	High School Name	City	Admitted	Enrolled	% of Enrolled
100701	Homestead Senior High School	Homestead	7	6	85.71%
100705	Immokalee High School	Immokalee	1	1	100.00%
100729	Allen D Nease High School	Ponte Vedra Bch	1	0	0.00%
100730	Andrew Jackson Sr High School	Jacksonville	1	0	0.00%
100734	Philip Randolph Tech	JACKSONVILLE,	0	0	0.00%
100741	First Coast High School	Jacksonville	7	3	42.86%
100745	The Bolles School	Jacksonville	1	0	0.00%
100752	Edward H White Sr High School	JACKSONVILLE	3	2	66.67%
100754	Englewood High School	Jacksonville	2	1	50.00%
100758	Terry Parker School	JACKSONVILLE	7	3	42.86%
100761	Episcopal Hs Of Jacksonville	Jacksonville	3	1	33.33%
100769	Mandarin High School	Jacksonville	5	2	40.00%
100775	Stanton College Prep School	Jacksonville	8	3	37.50%
100780	Paxon Sch For Advanced Studies	Jacksonville	17	10	58.82%
100783	Jean Ribault Sr High School	Jacksonville	11	8	72.73%
100785	Robert E Lee Senior Hs	Jacksonville	28	12	42.86%
100787	Sandalwood Senior High School	Jacksonville	9	5	55.56%
100788	Trinity Christian Academy	Jacksonville	0	0	0.00%
100791	Douglas Anderson Sch	JACKSONVILLE	2	0	0.00%
100793	University Christian School	Jacksonville	0	0	0.00%
100796	William M Raines Sr Hs 165	Jacksonville	13	8	61.54%
100798	Nathan B Forrest Senior Hs	Jacksonville	2	0	0.00%
100799	Samuel W Wolfson Senior Hs	Jacksonville	2	1	50.00%
100800	D U Fletcher High School	Neptune Beach	1	0	0.00%
100802	Frank H Peterson Acad Tech	Jacksonville 1 0		0.00%	
100805	Hamilton County High School	Jasper	1	1	100.00%
100809	Bartram Trail High School	Jacksonville	0	0	0.00%
100824	Jupiter Christian School	Jupiter	0	0	0.00%
100825	Jupiter Community Senior Hs	Jupiter	2	1	50.00%



High School Code	High School Name	City	Admitted	Enrolled	% of Enrolled
100830	Kathleen Senior High School	Lakeland	0	0	0.00%
100842	Osceola County Sch For Arts	Kissimmee	0	0	0.00%
100845	Key West High School	Key West	0	0	0.00%
100846	Jensen Beach High School	JENSEN BEACH	1	1	100.00%
100847	Harmony High School	Harmony	0	0	0.00%
100856	Gateway High School	Kissimmee	0	0	0.00%
100860	Osceola High School	Kissimmee	7	1	14.29%
100861	Poinciana High School	Kissimmee	3	0	0.00%
100864	Professional And Tech Hs Paths	Kissimmee	1	0	0.00%
100870	Union County High School	Lake Butler	1	0	0.00%
100875	Columbia High School	Lake City	2	2	100.00%
100881	Lake Mary Preparatory School	Lake Mary	1	0	0.00%
100883	Lake Mary High School	Lake Mary	4	2	50.00%
100889	Lake Gibson Sr High School	Lakeland	4	3	75.00%
100890	Lakeland Senior High School	Lakeland	2	0	0.00%
100894	George Jenkins High School	Lakeland	2	1	50.00%
100896	McKeel Academy	Lakeland	0	0	0.00%
100900	Lake Placid High School	Lake Placid	0	0	0.00%
100905	Lake Wales H S	LAKE WALES	1	1	100.00%
100913	John I Leonard High School	Greenacres	6	3	50.00%
100915	Lake Worth Community Hs	Lake Worth	9	3	33.33%
100918	Santaluces Community High Sch	Lantana	4	0	0.00%
100924	Land Lakes Jr-sr Hs	LAND O LAKES	1	0	0.00%
100925	Largo High School	Largo	0 0		0.00%
100927	Pinellas Park High School	Largo			33.33%
100928	Seminole Senior High School	Seminole	1	0	0.00%
100940	Leesburg High	Leesburg	9	5	55.56%
100942	Lehigh Senior High School	Lehigh Acres	4	3	75.00%
100955	Suwannee Senior High School	Live Oak	3	1	33.33%



High School Code	High School Name	City	Admitted	Enrolled	% of Enrolled
100957	Newsome High School	Lithia	4	3	75.00%
100960	Lyman High School	Longwood	5	2	40.00%
100965	Baker County Sr High School	Glen Saint Mary	2	2	100.00%
100980	Madison County High School	Madison	3	2	66.67%
100986	Lake Howell High School	Winter Park	4	0	0.00%
100989	Orangewood Christian School	Maitland	0	0	0.00%
100991	Miami Lakes Educational Center	Miami Lakes	13	7	53.85%
101002	Marianna High School	Marianna	1	0	0.00%
101004	Felix Varela Sr High	МІАМІ	2	2	100.00%
101015	Lafayette High School	Мауо	0	0	0.00%
101018	Melbourne Central Catholic Hs	Melbourne	2	2	100.00%
101024	Miami Union Academy	North Miami	0	0	0.00%
101025	Melbourne High School	Melbourne	1	0	0.00%
101026	Palm Bay High School	Melbourne	1	0	0.00%
101030	Interlachen High School	Interlachen	0	0	0.00%
101033	Merritt Island High School	Merritt Island	0	0	0.00%
101047	Carrollton Sacred Heart School	Miami	1	0	0.00%
101048	Christopher Columbus Hs	Miami	1	0	0.00%
101061	La Salle High School	Coconut Grove	0	0	0.00%
101062	Miami Central Sr High School	Miami	14	7	50.00%
101064	Miami Edison Senior Hs	Miami	7	3	42.86%
101068	Miami Jackson H S	МІАМІ	9	3	33.33%
101069	Miami Killian Sr High School	Miami	20	13	65.00%
101073	Miami Norland Sr High School	Miami	29	19	65.52%
101075	Miami Senior High School			1	50.00%
101085	Miami Northwstrn Sr Hi Cmty Sc	Miami 9		5	55.56%
101087	Miami Southridge Senior High	Miami	17	10	58.82%
101089	Miami Sunset Sr High School	Miami	0	0	0.00%
101095	Ransom Everglades School	Coconut Grove	0	0	0.00%



High School Code	High School Name	City	Admitted	Enrolled	% of Enrolled
101101	South Miami Senior Hs	Miami	0	0	0.00%
101139	New World School Of The Arts	Miami	1	0	0.00%
101140	Miami Beach Senior High School	Miami Beach	0	0	0.00%
101143	Sch Advanced Studie	ΜΙΑΜΙ	3	1	33.33%
101147	Miami Springs Senior Hs	Miami Springs	1	0	0.00%
101152	Middleburg High School	Middleburg	0	0	0.00%
101154	Design And Architecture Sr Hig	Miami	2	1	50.00%
101161	Mast Academy	МІАМІ	0	0	0.00%
101165	Milton High School	Milton	1	1	100.00%
101172	Miramar High School	MIRAMAR	28	14	50.00%
101179	School Advanced Studies/South	Miami	1	1	100.00%
101180	Jefferson County High School	Monticello	2	2	100.00%
101184	William H Turner Tech Arts Hs	Miami	34	10	29.41%
101185	Montverde Academy	Montverde	0	0	0.00%
101190	Moore Haven Junior-Senior Hs	Moore Haven	0	0	0.00%
101191	Barbara Goleman High School	Miami	4	2	50.00%
101199	Coral Reef Senior High School	Miami	15	9	60.00%
101200	Mount Dora High School	Mt Dora	0	0	0.00%
101205	Mulberry Senior High School	Mulberry	4	1	25.00%
101207	Barron Collier H S	NAPLES	0	0	0.00%
101212	Lely High School	Naples	2	0	0.00%
101214	Saint John Neumann High School	Naples	0	0	0.00%
101215	Newberry High School	Newberry	0	0	0.00%
101224	Ridgewood High School	New Port Richey	1	0	0.00%
101232	Niceville High School	Niceville	2	1	50.00%
101235	North Miami Senior High School	North Miami			44.44%
101236	North Miami Beach Senior Hs	North Miami Bch	4	2	50.00%
101239	Benjamin School	Palm Beach Gdns	2	1	50.00%
101248	Cypress Creek High School	Orlando	7	2	28.57%
101258	Forest High School	Ocala	1	0	0.00%



High School Code	High School Name	City	Admitted	Enrolled	% of Enrolled
101259	Vanguard High School	Ocala	5	2	40.00%
101269	Miami Carol City Senior Hs	Miami	6	4	66.67%
101270	Okeechobee High School	Okeechobee	0	0	0.00%
101278	West Oaks Academy	Orlando	0	0	0.00%
101279	Dr Phillips High School	Orlando	20	5	25.00%
101285	Bishop Moore High School	Orlando	1	0	0.00%
101287	Colonial High School	Orlando	9	5	55.56%
101290	Edgewater High School	Orlando	12	4	33.33%
101294	Lake Highland Preparatory Scho	Orlando	0	0	0.00%
101295	Jones High School	Orlando	10	3	30.00%
101297	Maynard Evans High School	Orlando	26	6	23.08%
101298	Oak Ridge High School	Orlando	5	1	20.00%
101310	William R Boone High School	Orlando	4	0	0.00%
101315	Oviedo High School	Oviedo	1	0	0.00%
101316	First Academy	Orlando	1	1	100.00%
101319	Pace High School	Pace	2	0	0.00%
101320	Pahokee Middle-Senior Hs	Pahokee	0	0	0.00%
101330	Palatka High School	Palatka	5	4	80.00%
101338	William T Dwyer	PALM BEACH	8	4	50.00%
101341	Palm Beach Gardens High School	Palm Beach Gdns	4	1	25.00%
101348	Marjory Stoneman Douglas Hs	Parkland	5	2	40.00%
101352	Palmetto High School	Palmetto	0	0	0.00%
101355	Bay High School	Panama City	1	1	100.00%
101357	A Crawford Mosley High School	Lynn Haven	0	0	0.00%
101361	Rutherford High School	Panama City			60.00%
101365	Pensacola Catholic High School	Pensacola	0	0	0.00%
101371	Escambia High School	Pensacola	1	0	0.00%
101375	Pensacola High School	Pensacola	5	2	40.00%
101381	Pine Forest High School	Pensacola	3	1	33.33%



High School Code	High School Name	City	Admitted	Enrolled	% of Enrolled
101390	Booker T Washington Hs	Pensacola	5	2	40.00%
101405	Taylor County High School	Perry	5	4	80.00%
101410	T Dewitt Taylor Middle/Hs	Pierson	0	0	0.00%
101413	South Plantation High School	Plantation	2	2	100.00%
101420	Plant City Hs	PLANT CITY	1	1	100.00%
101423	Durant High Sch	PLANT CITY	0	0	0.00%
101424	Charles W Flanagan Hs	Pembroke Pines	10	9	90.00%
101430	Blanche Ely High School	POMPANO BCH	33	13	39.39%
101433	Coconut Creek High School	Coconut Creek	7	2	28.57%
101436	Port Charlotte High School	Port Charlotte	0	0	0.00%
101437	Spruce Creek High School	Port Orange	3	1	33.33%
101440	Port Saint Joe High School	Port Saint Joe	0	0	0.00%
101441	Port St Lucie High School	Port St Lucie	0	0	0.00%
101443	Atlantic High School	Port Orange	2	1	50.00%
101465	North Marion High School	Citra	0	0	0.00%
101466	Suncoast Community High School	Riviera Beach	17	11	64.71%
101467	Inlet Grove Community Hs	Riviera Beach	3	0	0.00%
101468	Rockledge High School	Rockledge	4	2	50.00%
101470	Saint Augustine High School	Saint Augustine	1	1	100.00%
101480	Saint Joseph Academy	Saint Augustine	0	0	0.00%
101485	St Cloud High	St. Cloud	0	0	0.00%
101493	Royal Palm Beach Community Hs	Royal Palm Beach	5	2	40.00%
101495	Admiral Farragut Academy	St. Petersburg	0	0	0.00%
101505	Boca Ciega Senior High School	Gulfport	8	4	50.00%
101507	Dixie Hollins High School	St. Petersburg	1	1	100.00%
101510	Gibbs Senior High School	St. Petersburg	7	5	71.43%
101514	Ridgeview High Schoo	ORANGE PK	2	1	50.00%
101516	Lakewood High	St. Petersburg	1	1	100.00%
101520	Northeast High School	Saint Petersburg	1	0	0.00%
101525	Pembroke Pines Charter Hs	Pembroke Pines	4	1	25.00%



High School Code	High School Name	City	Admitted	Enrolled	% of Enrolled
101528	Riverview Senior High School	Riverview	5	2	40.00%
101530	Saint Petersburg Senior Hs	Saint Petersburg	3	2	66.67%
101536	Booker T Washington Senior Hs	Miami	8	5	62.50%
101540	Gulf Coast Hs	NAPLES	0	0	0.00%
101541	Florida Virtual School	Orlando	1	0	0.00%
101542	St Lucie West Centennial Hs	Port St Lucie	4	1	25.00%
101543	Southeast High School	Bradenton	0	0	0.00%
101545	Dr Michael M Krop Senior HS	N.MIAMI BEACH	11	3	27.27%
101550	Pompano Beach High School	Pompano Beach	11	7	63.64%
101557	Crooms Academy Of Info Tech	Sanford	0	0	0.00%
101560	J W Mitchell High School	New Port Richey	0	0	0.00%
101565	Seminole High School	Sanford	12	6	50.00%
101570	Booker High School Visual Perf	Sarasota	2	1	50.00%
101583	Riverview High School	Sarasota	0	0	0.00%
101590	Sebastian River Hs	SEBASTIAN	3	1	33.33%
101592	Bayside High School	Palm Bay	1	1	100.00%
101595	Sebring High School	Sebring	1	0	0.00%
101596	Armwood High School	Seffner	10	7	70.00%
101597	Osceola High School	Seminole	1	1	100.00%
101601	Pedro Menendez High School	St. Augustine	1	0	0.00%
101605	Choctawhatchee High	SHALIMAR	3	3	100.00%
101607	J R Arnold High School	Panama City Bch	2	2	100.00%
101608	Okaloosa-Walton Collegiate Hs	Niceville	1	1	100.00%
101613	North Port High School	North Port	0 0		0.00%
101615	Sneads High School	Sneads			0.00%
101622	Warner Christian Academy	South Daytona			0.00%
101623	Miami Palmetto Senior Hs	Miami	9	7	77.78%
101624	F W Springstead High School	Spring Hill	0	0	0.00%
101625	Bradford High School	Starke	2	1	50.00%



High School Code	High School Name	City	Admitted	Enrolled	% of Enrolled
101635	Martin Co High	Stuart	4	0	0.00%
101637	South Fork High School	Stuart	1	0	0.00%
101641	Timber Creek High School	Orlando	12	5	41.67%
101645	Lake Weir High School	Ocala	3	1	33.33%
101646	Piper High School	Sunrise	12	4	33.33%
101650	Florida A And M University Hs	Tallahassee	2	2	100.00%
101652	Amos P Godby High School	Tallahassee	14	12	85.71%
101654	Lawton Chiles High School	Tallahassee	10	6	60.00%
101655	West Port High School	Ocala	7	2	28.57%
101656	Olympia High School	Orlando	12	4	33.33%
101663	James S Rickards High School	Tallahassee	32	24	75.00%
101671	Lincoln High School	Tallahassee	26	15	57.69%
101676	Florida State University Sch	Tallahassee	10	8	80.00%
101677	North Florida Christian School	Tallahassee	1	1	100.00%
101678	Sail	Tallahassee	3	3	100.00%
101680	Academy Of The Holy Names Hs	Tampa	1	0	0.00%
101686	Berkeley Prep School	Tampa	0	0	0.00%
101692	Chamberlain High School	Tampa	3	0	0.00%
101700	H B Plant High School	Tampa	1	1	100.00%
101705	Hillsborough High School	Tampa	11	7	63.64%
101710	Thomas Jefferson High School	Tampa	6	3	50.00%
101714	Alonso High School	Tampa	2	1	50.00%
101717	C Leon King High School	Tampa	6	1	16.67%
101718	Leto Comprehensive High School	Tampa	0 0		0.00%
101723	The Cambridge School			0	0.00%
101728	T R Robinson High School	Tampa	6	2	33.33%
101729	Tampa Preparatory School	Tampa	3	0	0.00%
101731	Tampa Catholic High School	Tampa	2	1	50.00%



High School Code	High School Name	City	Admitted	Enrolled	% of Enrolled
101732	Tampa Bay Technical Hs	Tampa	23	17	73.91%
101735	Tarpon Springs Senior Hs	Tarpon Springs	0	0	0.00%
101738	Vivian Gaither High School	Tampa	0	0	0.00%
101739	East Lake High School	Tarpon Springs	1	1	100.00%
101740	Tavares High School	Tavares	1	1	100.00%
101750	Howard W Blake High School	Tampa	5	2	40.00%
101751	Paul R Wharton High School	Tampa	4	3	75.00%
101752	Sickles H.s.	ТАМРА	6	1	16.67%
101758	Titusville Astronaut Hs	Titusville	2	2	100.00%
101760	Titusville High School	Titusville	5	2	40.00%
101765	Middleton High School	Tampa	9	4	44.44%
101771	Freedom High School	Tampa	4	3	75.00%
101778	Bloomingdale Senior Hs	Valrico	3	1	33.33%
101780	Venice High School	Venice	1	1	100.00%
101785	Vernon High School	Vernon	0	0	0.00%
101795	Vero Beach Senior High School	Vero Beach	2	0	0.00%
101797	West Florida HS of Advanced Te	Pensacola	5	0	0.00%
101798	Fleming Island High School	Orange Park	0	0	0.00%
101801	Freedom High School	Orlando	4	2	50.00%
101805	Hardee Co H S	Wauchula	0	0	0.00%
101807	Everglades High School	Miramar	17	6	35.29%
101817	McArthur High School	Hollywood	11	8	72.73%
101818	Forest Hill High School	West Palm Beach	0	0	0.00%
101820	Palm Beach Lakes Community Hs	West Palm Beach	12	6	50.00%
101821	Kings Academy	West Palm Beach			0.00%
101822	Alexander W Dreyfoos Jr School	West Palm Beach	3	2	66.67%
101835	Cardinal Newman High School	West Palm Beach	1	0	0.00%
101843	Somerset Academy High School	Pembroke Pines	2	0	0.00%
101844	Palm Beach Central High School	Wellington	5	3	60.00%



High School Code	High School Name	City	Admitted	Enrolled	% of Enrolled
101845	Wewahitchka High School	Wewahitchka	0	0	0.00%
101846	John A Ferguson Senior High Sc	Miami	1	0	0.00%
101860	Wildwood High School	Wildwood	0	0	0.00%
101870	Williston High School	Williston	0	0	0.00%
101880	East Bay High School	Gibsonton	5	4	80.00%
101885	West Orange High School	Winter Garden	15	7	46.67%
101890	Winter Haven Senior Hs	Winter Haven	0	0	0.00%
101902	Winter Park High School	Winter Park	1	0	0.00%
101905	Winter Springs High School	Winter Springs	3	0	0.00%
101906	Polk State Coll Collegiate Hs	Winter Haven	4	2	50.00%
101915	Zephyrhills High School	Zephyrhills	1	1	100.00%
101922	St Petersburg Collegiate Hs	St. Petersburg	2	1	50.00%
101923	Park Vista Community Hs	Lake Worth	3	1	33.33%
101981	Paul J Hagerty High School	Oviedo	5	1	20.00%
101992	Academy Of Arts And Minds	Coconut Grove	0	0	0.00%
101994	Seminole Ridge High School	Loxahatchee	1	1	100.00%
101997	Ridge Community Senior	Davenport	1	1	100.00%
102022	Doctors Charter School	Miami Shores	1	0	0.00%
102029	East Lee County High Sch	Lehigh Acres	0	0	0.00%
102059	Richard Spoto High School	Riverview	7	2	28.57%
102060	Yulee High School	Yulee	1	1	100.00%
102061	Lennard High School	Ruskin	5	3	60.00%
102075	Winter Haven Chain Lakes Hs	Winter Haven	1	0	0.00%
102104	Liberty High School	Kissimmee	1	0	0.00%
102111	Island Coast High School	N Cape Coral	1	1	100.00%
102123	Brooks Debartolo Collegiate Hs			3	60.00%
102124	Sunlake High School	Land O Lakes	5	2	40.00%
102127	Wekiva High School	Apopka	5	4	80.00%
102147	School For Advancrd Studies	Homestead	1	0	0.00%
102179	Darnell-Cookman Middle High Sc	Jacksonville	5	2	40.00%



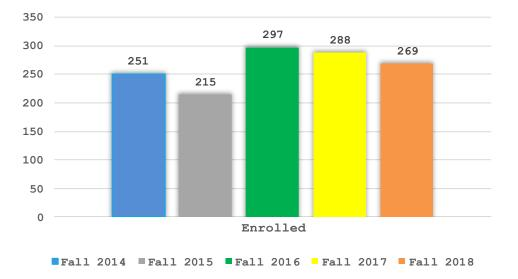
High School Code	High School Name	City	Admitted	Enrolled	% of Enrolled
102180	Ponte Vedra High School	Ponte Vedra	1	1	100.00%
102181	West Broward High	Pembroke Pines	3	0	0.00%
102182	Tenoroc High School	Lakeland	1	1	100.00%
102183	Hialaeh Gardens High School	Hialeah Gardens	5	0	0.00%
102192	George M Steinbrenner HS	Lutz	1	0	0.00%
102193	Strawberry Crest High School	Dover	3	1	33.33%
102196	East River High School	Orlando	1	0	0.00%
102229	Law Enforcement Officers	Miami	5	3	60.00%
102248	Heritage High School	Palm Bay	4	1	25.00%
102285	Oakleaf High School	Orange Park	8	1	12.50%
102304	Fivay High School	Hudson	1	0	0.00%
102308	Creekside High School	Saint Johns	2	2	100.00%
102320	Atlantic Coast High School	JACKSONVILLE	3	2	66.67%
102326	Keys Gate Charter School	Homestead	2	2	100.00%
102333	I PREPARATORY ACADEMY	Miami	1	1	100.00%
102432	Arthur Polly Mays Conservatory	Miami	1	1	100.00%
102500	Somerset Academy Canyons Hs	Boynton	1	0	0.00%
102581	Lake Minneola High School	Minneola	7	3	42.86%
102587	Young Women's Preparatory Acad	Miami	1	0	0.00%
102607	Mast At FIU	North Miami	3	2	66.67%
102634	Lauderhill 6-12 STEM-MED Mag	Lauderhill	1	0	0.00%
102666	ITech@Thomas A Edison	Miami	1	1	100.00%
888888	Home School	Home School	1	1	100.00%
999999	Florida Hs w/o Code	FL	136	64	47.06%
	Total		2934	1127	38.41%



New Junior College Transfer Students Fall Semesters 2014 – 2018

Category	Fall 2014	Fall 2015	Fall 2016	Fall 2017	Fall 2018
Applied	582	549	683	732	704
Admitted	348	305	401	398	406
Admitted W AA/AS	217	186	242	223	238
Enrolled	251	215	297	288	269
Enrolled W AA/AS	173	146	208	178	188

New Junior College Transfer Students Enrollments Data Fall Semesters 2014 - 2018





New Enrolled Transfer Students by Last Institution (Fall 2018 Top 10)

Institution Name	Number
Tallahassee Community College	123
Broward College	20
Florida State College at Jacksonville	16
Palm Beach State College	15
Valencia College	15
Miami Dade College	12
Hillsborough Community College	9
North Florida Community College	7
Pensacola State College	7
Indian River State College	6

